KYOTO UNIVERSITY

Facts and Figures 2022-2023

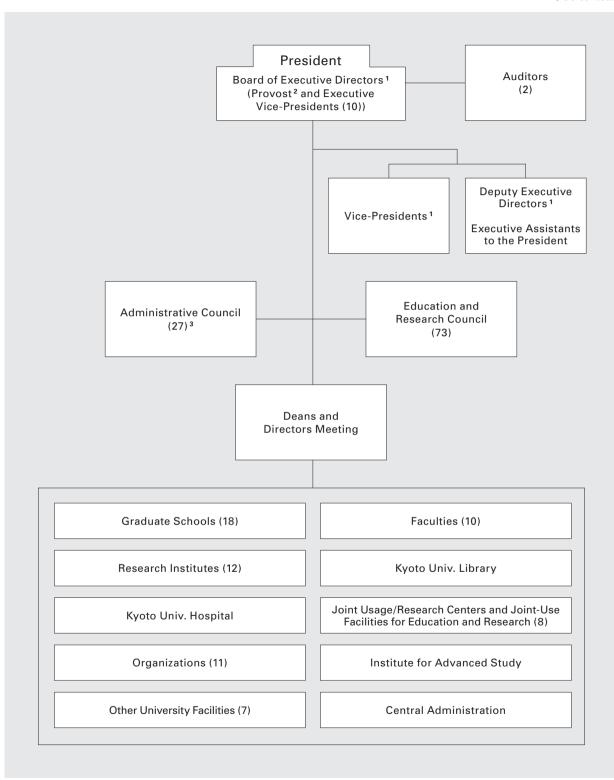


Contents

Organizational Structure	1
Staff and Students	2
Finance	3
Industry-Academia Collaboration	4
University Facilities	6
Academic Exchange Memoranda	7
Double/Joint Degrees	11
On-site Laboratories	12
Overseas Offices and Facilities	14
Researchers from Abroad	16
Researchers going Abroad	17
Students from Abroad	18
Students going Abroad	20

Organizational Structure

(As of Jul. 2022)



¹ Each of the executive vice-presidents, vice-presidents, and deputy executive directors is in charge of a different area of university affairs.

² One executive vice-president concurrently serves as provost.

³ 27 members, 13 of whom are Kyoto University faculty and staff.

Staff and Students

University Faculty and Staff

(As of May 1, 2022)

Danition	Number			Total		
Position	Permanent		Fixed Term		Total	
President	1	-	-	-	1	-
Executive Directors	9	-	-	-	9	-
Auditors	2	-	-	-	2	-
Professors	969	(28)	93	(20)	1,062	(48)
Associate Professors	749	(66)	178	(30)	927	(96)
Senior Lecturers	192	(39)	88	(20)	280	(59)
Assistant Professors	795	(37)	435	(61)	1,230	(98)
Research Associates	1	-	-	-	1	-
Researchers (Non-teaching)	-		446		446	
Non-teaching Staff	2,707	(9)	710	(139)	3,417	(148)
Specialist Staff	7	-	64		71	
Total	5,432	(179)	2,014	(270)	7,446	(449)

Number of international faculty and staff shown in parenthesis

Enrollment

(As of May 1 of each year)

Year	Undergraduate	Graduate	Total
2022	12,889	9,566	22,455
2021	2021 13,038		22,615
2020 13,053		9,543	22,596
2019	13,094	9,535	22,629
2018	13,227	9,427	22,654

Number of Graduates

Academic year Undergraduate		Grad	Total	
(Apr. 1–Mar. 31)	Officergraduate	Master's course	Doctoral course	IOLAI
2021	2,998	2,307	711	6,016
2020	2,836	2,294	736	5,866
2019	2,832	2,387	681	5,900
2018	2,941	2,288	701	5,930
2017	2,929	2,275	699	5,903

Number of Degrees Conferred

Academic year (Apr. 1–Mar. 31)		
2021	2,307	783
2020	2,294	800
2019	2,387	777
2018	2,288	772
2017	2,275	777

Number of Professional Degrees Conferred (by Field)

Academic year (Apr. 1–Mar. 31)	Law	Medicine (Public Health)	Government	Management	Total
2021	129	40	39	99	307
2020	129	38	38	88	293
2019	136	40	37	89	302
2018	133	26	42	81	282
2017	129	34	45	78	286

Finance

Financial Statement

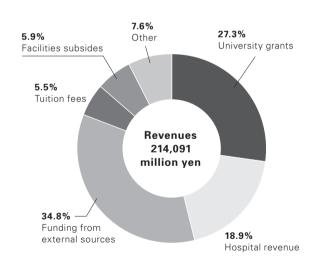
*Calculations based on the exchange rate as of Mar. 31, 2022 (US\$1=¥122.39)

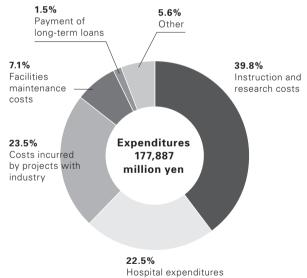
Revenues in Academic Year 2021 (Apr. 1–Mar. 31)

Category	Million yen	Million US\$	
University grants	58,433	477.43	
Hospital revenue	40,502	330.93	
Funding from external sources	74,648	609.92	
Tuition fees	11,784	96.28	
Facilities subsidies	12,571	102.71	
Other	16,153	131.98	
Total	214,091	1749.25	

Expenditures in Academic Year 2021 (Apr. 1-Mar. 31)

Category	Million yen	Million US\$
Instruction and research costs	70,843	578.83
Hospital expenditures	39,958	326.48
Costs incurred by projects with industry	41,789	341.44
Facilities maintenance costs	12,571	102.71
Payment of long-term loans	2,732	22.32
Other	9,994	81.66
Total	177,887	1453.44





Industry-Academia Collaboration

Invention Disclosure

Academic year (Apr. 1–Mar. 31)	Number of invention disclosure reports submitted
2021	405
2020	351
2019	411
2018	382
2017	361
2016	370
2015	439
2014	412

Patent Application and Acquisition

	Dom	estic	Foreign		
Academic year (Apr. 1–Mar. 31)	Number of patent applications	Number of patents issued	Number of patent applications ¹	Number of patents issued ²	
2021	300 (212)	171 (118)	326 (223)	215 (137)	
2020	272 (182)	189 (137)	533 (392)	240 (185)	
2019	304 (212)	171 (132)	390 (238)	260 (166)	
2018	257 (181)	148 (107)	373 (233)	302 (157)	
2017	230 (148)	137 (104)	380 (254)	277 (172)	
2016	286 (201)	188 (142)	398 (290)	258 (170)	
2015	315 (227)	161 (120)	360 (260)	184 (126)	
2014	313 (222)	161 (127)	340 (229)	179 (113)	
2013	290 (202)	156 (108)	331 (215)	101 (63)	

Number of joint applications or co-owned patents shown in parenthesis

Current Number of Patents

(As of Mar. 31, 2022)

Domestic	Foreign
1,469 (996)	1,726 (1,102)

Number of joint applications or co-owned patents shown in parenthesis.

Utilization of Intellectual Property

Academic	emic Patents ¹		Patents ¹ Copyrights ²		ights ²	Research	Total
year (Apr. 1–Mar. 31)	Number of licenses ²	Revenue (thousand yen)	Number of licenses	Revenue (thousand yen)	Number of licenses	Revenue (thousand yen)	Revenue (thousand yen)
2021	186	928,384	16	10,119	58	59,976	998,479
2020	186	738,087	13	44,348	48	69,198	851,633
2019	218	678,293	15	2,216	71	39,560	720,069
2018	177	617,343	10	5,256	75	95,347	717,946
2017	179	640,395	11	2,639	69	60,862	703,896
2016	159	460,036	11	3,120	67	80,347	543,503
2015	144	371,154	11	2,780	53	14,768	388,702
2014	158	357,570	25	8,599	57	16,157	382,326
2013	139	310,530	22	4,515	56	11,901	326,946

¹ Including applications pending

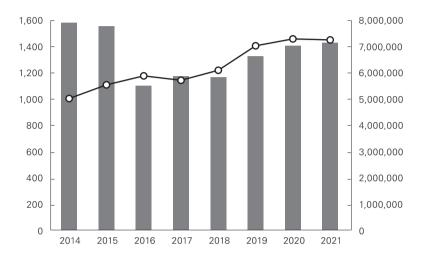
¹ Applications under the Patent Cooperation Treaty, etc., count as one, regardless of the number of designated countries.


Patents issued in multiple countries are counted once per country.

² Software and digital content, etc., handled in accordance with the university's Intellectual Property Policy and Invention Regulations.

Collaborative Research

Academic year (Apr. 1–Mar. 31)	Number of cases	Revenue (thousand yen)
2021	1,460	7,196,734
2020	1,468	7,079,536
2019	1,415	6,678,149
2018	1,227	5,857,873
2017	1,150	5,910,914
2016	1,184	5,540,024
2015	1,115	7,831,464
2014	1,010	7,966,350

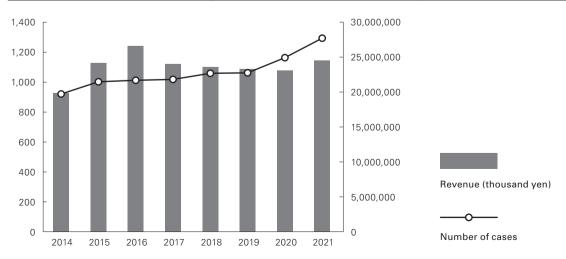




Number of cases

Sponsored Research

Academic year (Apr. 1–Mar. 31)	Number of cases	Revenue (thousand yen)
2021	1,300	24,672,967
2020	1,169	23,190,655
2019	1,067	23,451,728
2018	1,064	23,695,518
2017	1,023	24,167,273
2016	1,017	26,770,423
2015	1,007	24,296,814
2014	925	19,979,788



University Facilities

Library Collection (As of Mar. 31, 2022)

	Number of books			Number o	f journals and p	periodicals
	Japanese	International	Total	Japanese	International	Total
Main university library	749,162	248,202	997,364	14,001	6,719	20,720
Other university libraries and reference rooms	3,139,789	3,168,075	6,307,864	53,402	52,737	106,139
Combined total	3,888,951	3,416,277	7,305,228	67,403	59,456	126,859

Kyoto University Hospital

Academic year 2021 (Apr. 1-Mar. 31)

Number of beds ¹	Number of inpatients	Number of outpatients
1,141	276,943	628,339

^{1 (}As of Apr. 1, 2022)

Number of Visitors to the Kyoto University Museum¹

Academic year 2021 (Apr. 1-Mar. 31)

	Paying visitors		Non naving visitors	Total
Individuals	Groups	Total	Non-paying visitors	Iotai
4,487	0	4,487	3,863	8,350

¹ In FY 2020, a reservation system was introduced and group visits were temporarily suspended due to the COVID-19 pandemic.

Number of Visitors to the Seto Marine Biological Laboratory Aquarium

Academic year 2021 (Apr. 1-Mar. 31)

	Paying visitors		Non noving visitors	Total
Individuals	Groups	Total	Non-paying visitors	iotai
69,172	562	69,734	2,899	72,633

Academic Exchange Memoranda



MOU: Memorandum of Understanding / SEA: Student Exchange Agreement

(As of April 1, 2022)

Country/Region	Institution	MOU Year of conclusion	SEA Year of conclusion
Bhutan	Royal University of Bhutan	2013	-
Brunei	University of Brunei Darussalam	2013	2015
Bruner	Northwest University	1980	2015
	Wuhan University	1980	2007
	Peking University	1983	2007
	Tsinghua University	1998	2008
	Fudan University	2002	2007
	Zhejiang University	2002	2007
	University of Science and Technology of China	2005	-
China	Hong Kong University of Science and Technology	2005	2006
Cililia	Nanjing University	2009	2006
	Chinese University of Hong Kong	2006	2007
	University of Hong Kong	-	2007
	Shanghai Jiao Tong University	2008	2007
	Xi'an Jiaotong University	2008	2010
	Nankai University	2006	2010
	Hong Kong Polytechnic University		2014
	Banaras Hindu University	2015	2017
	Indian Institute of Technology Bombay (IITB)	2015	2015
	Indian Institute of Technology Bornbay (ITB) Indian Institute of Technology Guwahati (IITG)	2015	2016
India	Indian Institute of Technology Kanpur (IITK)	2016	2010
	Indian Institute of Technology Kanpur (ITTK)	2010	-
	North-Eastern Hill University	2017	-
	Institut Teknologi Bandung	2016	2016
	University of Indonesia	2008	2015
	Gadjah Mada University	2008	2015
	IPB University (formerly Bogor Agricultural University)	2012	2010
Indonesia	Hasanuddin University	2013	-
	Indonesian Institute of Sciences (LIPI)	2014	_
	Agency of Peatland Restoration	2014	-
	University of Riau	2020	-
Laos	National University of Laos	2020	-
Laus	University of Malaya	2002	2015
Malaysia	University of Malaysia Universiti Teknologi Malaysia	2008	2015
Malaysia	National University of Malaysia	2016	2017
	Mandalay Technological University	2017	-
	Yangon Technological University	2013	-
Myanmar	University of Yangon	2013	-
	Yezin Agricultural University	2015	-
Nepal	Tribhuvan University	2017	-
Philippines	University of the Philippines	2015	2015

Country/Region	Institution	MOU Year of conclusion	SEA Year of conclusio
	Kyungpook National University	1980	1996
	Seoul National University	1991	1997
	Yonsei University	1998	1999
Republic of Korea	Korea University	2002	2006
	Korea Advanced Institute of Science and Technology (KAIST)	2005	2017
	Pohang University of Science and Technology (POSTEC)	2007	2007
	Konkuk University	2012	-
	Ewha Womans University	2020	-
Singapore	National University of Singapore	1999	1999
	Nanyang Technological University	2013	2014
Gri Lanka	University of Peradeniya	2020	-
	National Taiwan University ¹	2005	2005
	National Tsing Hua University	2006	2007
aiwan	National Cheng Kung University	2019	-
	Academia Sinica	2019	-
	National Chung Hsing University	2020	-
	Kasetsart University	1984	2001
	Chulalongkorn University	2005	2006
The all are al	Thammasat University	2005	2006
hailand	Mahidol University	2014	- 2014
	Chiang Mai University	2014	2014
	Asian Institute of Technology	2017	-
	National Science and Technology Development Agency	2018	- 2012
	Vietnam National University, Hanoi	2007	2012
iot Nom	Hue University Handi University of Science and Technology	2007	2016
iet Nam	Hanoi University of Science and Technology	2009	- 2016
	University of Da Nang	2014	2016
	Vietnam Academy of Social Sciences OCEANIA	2020	-
		1001	2012
	University of Queensland	1981	2012
	University of Melbourne	1997	1997
Australia	University of New South Wales	1998	1998
	University of Sydney	1999	1999
	Australian National University	2008	2008
	University of Adelaide	-	2018
	Charles Darwin University	-	2020
ew Zealand	University of Auckland	1997	1997
	University of Otago NORTH AMERICA	-	2016
	University of Toronto	1991	1997
	Bureau de coopération interuniversitaire (BCI)	1994	1998
	University of Waterloo		2006
anada	McGill University	2003	2014
allaua	University University of British Columbia	2014	2014
	Concordia University Simon Fraser University	2014	2014
			2020
	Wayne State University	1985	
	Stanford University University of California	1989	-
	University of California	1990	-
	New York University Tandon School of Engineering	1990	-
	Brown University	1992	- 2020
	George Washington University	1998	2020
	Tufts University	1998	-
	University of Illinois at Urbana-Champaign	1999	-
	University of Pennsylvania	1999	-
	University of Hawai'i	2003	2005
	University of Michigan	2003	-
	University of Washington	2011	2011
	University of California, Davis	2011	-
nited States of	University of Wisconsin Madison	-	2013
merica	University of California, San Diego	2014	2020
	Olin College of Engineering	2014	-
	University of Notre Dame (du Lac)	2014	2016
	Massachusetts Institute of Technology	2015	-
	University of California, Berkeley	2015	-
	University of Texas at Austin	-	2015
	Rice University	2017	-
	University of Rochester	-	2018
	Arizona State University	-	2018
	University of California, Santa Cruz	-	2019
	University of Florida	2019	- 2015
	Northeastern University	-	2020
	University of Maryland, College Park		2020
		2021	2020
	University of California, Los Angeles		

Mexico Un Ins Chile Un Belgium Un Belgium Ccech Republic Ccech Rep	LATIN AMERICA inversity of São Paulo inversity of Guadalajara stituto Tecnológico y de Estudios Superiores de Monterrey inversity of Chile EUROPE (Including newly independent states) inversity of Vienna 1 inversité catholique de Louvain I Leuven arles University ech Academy of Sciences penhagen Business School inversity of Helsinki Ito University inversité de Paris inversité de Paris inversité de Strasbourg stitut d' Etudes Politiques de Paris (Sciences-Po) ole Normale Supérieure ench National Center for Scientific Research inversité de Bordeaux 1 rropolis International ole des Hautes Études en Sciences Sociales (EHESS) NES ParisTech stitut National des Langues et Civilisations Orientales (INALCO)	2014 1983 - - 1993 1997 2020 1990 2021 - 2011 - 1979 1991 - 2009 2013 2014 2014 2014	2014 2006 2018 2019 1997 1997 2020 - - 2021 2011 2020 2015 2000 2009
Mexico Un Ins Chile Un Austria Un Belgium Ch. Czech Republic Ch. Czec Denmark Co, Finland Un Ins Écoc Un School Un School Ch. Czec Free Un	iversity of Guadalajara stituto Tecnológico y de Estudios Superiores de Monterrey iversity of Chile EUROPE (Including newly independent states) iversity of Vienna 1 iversité catholique de Louvain Leuven arles University ech Academy of Sciences penhagen Business School iversity of Helsinki Ito University iversité de Paris iversité de Paris iversité de Paris iversité de Paris iversité de Strasbourg stitut d' Etudes Politiques de Paris (Sciences-Po) ole Normale Supérieure ench National Center for Scientific Research iversité de Bordeaux 1 rropolis International ole des Hautes Études en Sciences Sociales (EHESS) NES ParisTech	1983	2006 2018 2019 1997 1997 2020 - - 2021 2011 2020 2015 2000 2009 2009
Instance	etituto Tecnológico y de Estudios Superiores de Monterrey inversity of Chile EUROPE (Including newly independent states) inversity of Vienna 1 inversité catholique de Louvain I Leuven arles University ech Academy of Sciences penhagen Business School inversity of Helsinki Ilto University inversité de Paris inversité de Paris inversité de Strasbourg stitut d' Etudes Politiques de Paris (Sciences-Po) ole Normale Supérieure ench National Center for Scientific Research inversité de Bordeaux 1 irropolis International ole des Hautes Études en Sciences Sociales (EHESS) NES ParisTech	1993 1997 2020 1990 2021 - 2011 - 1979 1991 - 2009 2013 2014 2014 2014	2018 2019 1997 1997 2020 - - 2021 2011 2020 2015 2000 2009 2009
Austria Un Belgium KU Czech Republic Cze Denmark Co Finland Un Un Un Ins Écc Fre Un Ecc Un Sc G G G G G G G G G G G G G G G G G G	EUROPE (Including newly independent states) iiversity of Vienna 1 iiversité catholique de Louvain J Leuven arrles University ech Academy of Sciences penhagen Business School iiversity of Helsinki Ilto University iiversité de Paris iiversité de Strasbourg stitut d' Etudes Politiques de Paris (Sciences-Po) ole Normale Supérieure ench National Center for Scientific Research iiversité de Bordeaux 1 iropolis International ole des Hautes Études en Sciences Sociales (EHESS) NES ParisTech	1997 2020 1990 2021 - 2011 - 1979 1991 - 2009 2013 2014 2014 2015	1997 1997 2020 - - 2021 2011 2020 2015 2000 2009 2009
Belgium	iversity of Vienna 1 iversité catholique de Louvain I Leuven arles University ech Academy of Sciences penhagen Business School iversity of Helsinki Ito University iversité de Paris iversité de Paris iversité de Strasbourg stitut d' Etudes Politiques de Paris (Sciences-Po) ole Normale Supérieure ench National Center for Scientific Research iversité de Bordeaux 1 rropolis International ole des Hautes Études en Sciences Sociales (EHESS) NES ParisTech	1997 2020 1990 2021 - 2011 - 1979 1991 - 2009 2013 2014 2014 2015	1997 2020 - 2021 2011 2020 2015 2000 2009 2009
Belgium	iversité catholique de Louvain J Leuven arles University ech Academy of Sciences penhagen Business School iversity of Helsinki Ito University iversité de Paris iversité de Paris iversité de Strasbourg stitut d' Etudes Politiques de Paris (Sciences-Po) ole Normale Supérieure ench National Center for Scientific Research iversité de Bordeaux 1 ropolis International ole des Hautes Études en Sciences Sociales (EHESS) NES ParisTech	1997 2020 1990 2021 - 2011 - 1979 1991 - 2009 2013 2014 2014 2015	1997 2020 - 2021 2011 2020 2015 2000 2009 2009
Czech Republic	Leuven arles University ech Academy of Sciences penhagen Business School iiversity of Helsinki Ito University iiversité de Paris iiversité de Strasbourg stitut d' Etudes Politiques de Paris (Sciences-Po) ole Normale Supérieure ench National Center for Scientific Research iiversité de Bordeaux 1 rropolis International ole des Hautes Études en Sciences Sociales (EHESS) NES ParisTech	2020 1990 2021 - 2011 - 1979 1991 - 2009 2013 2014 2014 2014	2020 - 2021 2011 2020 2015 2000 2009 2009
Czech Republic Czec	ech Academy of Sciences penhagen Business School iiversity of Helsinki Ito University iiversité de Paris iiversité de Strasbourg stitut d' Etudes Politiques de Paris (Sciences-Po) ole Normale Supérieure ench National Center for Scientific Research iiversité de Bordeaux 1 iropolis International ole des Hautes Études en Sciences Sociales (EHESS) NES ParisTech	2021 - 2011 - 1979 1991 - 2009 2013 2014 2014 2015	2021 2011 2020 2015 2000 2009 2009
Cze Denmark Cop Finland Aai Un Un Ins Écc Free Un Agi Écc Un Cop Un Cop	penhagen Business School iiversity of Helsinki Ito University iiversité de Paris iiversité de Strasbourg stitut d' Etudes Politiques de Paris (Sciences-Po) ole Normale Supérieure ench National Center for Scientific Research iiversité de Bordeaux 1 iropolis International ole des Hautes Études en Sciences Sociales (EHESS) NES ParisTech	2011 - 1979 1991 - 2009 2013 2014 2014 2015	2021 2011 2020 2015 2000 2009 2009
Finland Un Aal Un Ins Écot Un Script	iversity of Helsinki Ito University iversité de Paris iversité de Strasbourg stitut d' Etudes Politiques de Paris (Sciences-Po) ole Normale Supérieure ench National Center for Scientific Research iversité de Bordeaux 1 ropolis International ole des Hautes Études en Sciences Sociales (EHESS) NES ParisTech	2011 - 1979 1991 - 2009 2013 2014 2014 2015	2011 2020 2015 2000 2009 2009
France Aal Un Un Un Ins Écc Fre Un Ag Écc Un Ins Écc Un France Un Ecc Un Ecc Un Un Un Un Un Un Un Un Un	Ito University iversité de Paris iversité de Strasbourg stitut d' Etudes Politiques de Paris (Sciences-Po) olo olo olo olo olo olo olo olo olo o	- 1979 1991 - 2009 2013 2014 2014 2015	2020 2015 2000 2009 2009
France Un Example 1	iversité de Strasbourg stitut d' Etudes Politiques de Paris (Sciences-Po) ole Normale Supérieure ench National Center for Scientific Research iversité de Bordeaux 1 ropolis International ole des Hautes Études en Sciences Sociales (EHESS) NES ParisTech	1991 - 2009 2013 2014 2014 2015	2000 2009 2009
Ins Écc Fre Un	stitut d' Etudes Politiques de Paris (Sciences-Po) ole Normale Supérieure ench National Center for Scientific Research iversité de Bordeaux 1 ropolis International ole des Hautes Études en Sciences Sociales (EHESS) NES ParisTech	2009 2013 2014 2014 2015	2009 2009
France France France France Ins Écc Un Écc Un Écc Un France Un Company Sc (S) G Un Sc (S) G Un Un Sc (S) G Un Un Un Un Un Un Un Un Un	ole Normale Supérieure ench National Center for Scientific Research iversité de Bordeaux ¹ ropolis International ole des Hautes Études en Sciences Sociales (EHESS) NES ParisTech	2013 2014 2014 2015	2009
France	ench National Center for Scientific Research iversité de Bordeaux ¹ ropolis International ole des Hautes Études en Sciences Sociales (EHESS) NES ParisTech	2013 2014 2014 2015	
France Agy Écc MII Ins Écc Un Écc Un Sc (S	ropolis International ole des Hautes Études en Sciences Sociales (EHESS) NES ParisTech	2014 2015	
France Ecc MII Ins Écc Un Écc (S) (S) G (C) Free Un Un Un Un Un Un	ole des Hautes Études en Sciences Sociales (EHESS) NES ParisTech	2015	2015
France MII Ins Écc Un Écc Un Sc (S G Un Un Un Un Un Un Un Un Un	NES ParisTech		-
France Ins Écc Un Écc Un Sc (S G (C) Fre Un Un		2010	- 2016
Écc Un Écc Un Sc (S G (C		2016	2016
Écc Un Sc (S G (C Fre Un	ole normale supérieure Paris-Saclay (formerly ENS Cachan)	2017	-
Un Sc (S G (C Fre Un	iversité Paris-Saclay	2018	-
Sr (S G (CC Free Un Un	ole Polytechnique	-	2019
G G (G Fre Un	iversité Grenoble Alpes (UGA) ²	2020	2020
(C Fre Un Un	School of Political Studies of UGA) renoble INP	-	2020
Un Un	Graduate schools of Engineering and Management of UGA)	-	2021
Uni	eie Universität Berlin	1984	1997
•••••	iversity of Munich	1989	1998
	iversity of Bonn idelberg University	1990 1990	1998
	mboldt University of Berlin	1998	1999
***************************************	chnical University of Munich	2006	2007
	iversity of Göttingen	2011	2011
Germany	rlsruhe Institute of Technology iversity of Cologne	2011	2011
	VTH Aachen University	2013	2014
Tec	chnical University of Berlin	2016	2016
	iversität Hamburg ¹	2017	2017
	Dresden Dortmund University	2018	2018
	iversity of Stuttgart	2019	2020
	iversität Westfälische Wilhelms Münster	-	2020
0 /	tvös Loránd University	-	2018
	iversity of Iceland iversity College Dublin, UCD National University of Ireland	2014	2016
Ireland	iversity College Dublin, OCD National University of Ireland	2014	2014
Uni	iversity of Siena	1989	-
	iversity of Bologna	1995	-
	litecnico di Milano	2014	2014
	' Foscari University of Venice pienza University of Rome	2015	2015
	iversity of Luxembourg	2016	2016
	iden University	1997	2002
***************************************	recht University	1997	1997
Netherlands	iversity of Groningen ageningen University and Research	2013	2014
	asmus University Rotterdam	-	2019
	pastricht University	-	2020
Norway	orwegian University of Science and Technology	2014	2014
Uni	iversity of Oslo giellonian University	2013	2018
Lor	monosov Moscow State University	1987	-
Russia	int Petersburg University	2013	2018
Uni	iversitat de Barcelona	2014	2014
Spain	iversitat Autònoma de Barcelona	2017	
Uni	iversidad Autónoma de Madrid		2017 2019

Country/Region	Institution	MOU Year of conclusion	SEA Year of conclusion
	Uppsala University	1997	1997
	Stockholm University	1997	1997
Sweden	Royal Institute of Technology (KTH)	2005	2005
	Lund University	2014	-
	Chalmers University of Technology Swiss Federal Institute of Technology (ETH Zurich)	1989	2018
	University of Lausanne	1997	1999
Switzerland	University of Edusatine University of Zurich 1	2013	2014
	Ecole Polytechnique Fédérale de Lausanne (EPFL)	2015	2015
	University of Bern	-	2018
100	National Technical University of Ukraine "Kyiv Polytechnic Institute"	2013	-
Ukraine	Taras Shevchenko National University of Kyiv	2014	-
	University of Sussex	1989	2016
	University of Oxford	1991	-
	University of Cambridge	1997	-
	University of Nottingham	1999	2018
	University of Edinburgh	2005	2011
	University of Sheffield	2006	2006
	University of Manchester	2006	2007
	University of Bristol	2011	2012
	Institute of Education University of London	2011	- 2011
Haitad Kinadan	Newcastle University		2011
United Kingdom	University of Glasgow King's College London (KCL)	2013	2016 2014
	University of Birmingham	2014	2014
	University of Leeds	2016	2016
	University of Southampton	2017	2012
	University of Exeter	-	2018
	Durham University	-	2018
	University of Warwick	-	2018
	Queen Mary University of London	2020	2019
	University College London	-	2020
	University of York	-	2020
	MIDDLE EAST		
Israel	Tel Aviv University	1999	2006
Saudi Arabia	King Abdulaziz University (KAU)	2014	-
Turkey	Koç University	2011	2011
	AFRICA		I
Botswana	University of Botswana	2012	-
Democratic Republic of the Congo	University of Kinshasa	2015	-
Egypt	Egyptian Academy of Science, Research and Technology	2010	-
	Egypt-Japan University of Science and Technology (E-JUST) Addis Ababa University	2012	-
Ethiopia		2017	-
Ghana Guinea	University of Ghana University of Conakry	2017	-
Madagascar	University of Antananarivo	2019	-
Morocco	Mohammed V University of Rabat	2019	-
Sudan	University of Khartoum	2010	-
Tanzania	Sokoine University of Agriculture	2019	-
Uganda	Makerere University	2015	-
Zambia	University of Zambia	2019	-
	OTHERS		
	United Nations University	2005	-
	ASEAN University Network (AUN)	2009	-
	Japan International Cooperation Agency (JICA)	2010	-
	United Nations Educational, Scientific and Cultural Organization (UNESCO)	2012	-
	ASEAN+3 University Network (ASEAN+3 UNet)	2012	-
	ITER International Fusion Energy Organization	2014	-
	Center for International Forestry Research (CIFOR)	2016	-
	Food and Agriculture Organization of the United Nations (FAO)	2016	-
	United Nations Development Programme (UNDP)	2016	-
	United Nations Educational, Scientific and Cultural Organization (UNESCO) UNESCO Chairs Programme	2018	-
	Organisation for Economic Co-operation and Development (OECD)	2019	-
Total		201	153

Many of Kyoto University's individual faculties, graduate schools, institutes, and centers also have direct cooperation and exchange agreements with a wide range of institutions abroad. Details are available online at: www.oc.kyoto-u.ac.jp/agreement/en/list

Details are available online at: www.oc.kyoto-u.ac.jp/agreement/en/sp/

¹ Strategic Partners

² The SEA does not include Sciences Po Grenoble-UGA, Grenoble INP-UGA, or ENSAG-UGA.

Double/Joint Degrees

Double Degrees (As of April 1, 2022)

Country/Region	University	Kyoto University graduate school	Degree
	Université de Bordeaux	Energy Science	Doctoral
France	L'Ecole normale superieure de Lyon	Science	Doctoral
	L'Ecole des hautes etudes en sciences sociales	Letters	Doctoral
UK	University of Glasgow	Economics	Doctoral
Germany	Universität Hamburg	Management	Master's
USA	Cornell University	Management	Professional
	Tainghua University	Engineering	Master's
China	Tsinghua University	Global Environmental Studies	Master's
	Zhejiang University	Energy Science	Doctoral
	Institut Teknologi Bandung	Agriculture	Master's
Indonesia	Gadjah Mada University	Agriculture	Master's
muonesia	IPB University (formerly	Agriculture	Master's
	Bogor Agricultural University)	Global Environmental Studies	Master's
Malaysia	University of Malaya	Energy Science	Master's
		Public Health, Medicine	Master's (Professional)
Taiwan	National Taiwan University	Management	Professional
		Agriculture	Master's
	Kasetsart University	Agriculture	Master's
	Challes along the control	Public Health, Medicine	Master's (Professional)
	Chulalongkorn University	Energy Science	Master's
Thailand	Mahidal University	Public Health, Medicine	Master's (Professional)
	Mahidol University	Global Environmental Studies	Master's
	King Mongkut's University of Technology Thonburi	Energy Science	Master's

Joint Degrees (As of April 1, 2022)

Country/Region	University	Kyoto University graduate school	Degree
Canada	McGill University	Medicine	Doctoral
Germany	Heidelberg University	Letters	Master's
UK	University of Glasgow	Economics (Jointly provided	Master's
Spain	University of Barcelona	by the three universities)	ividster s

On-site Laboratories

The pursuit of "a flexible and dynamic approach to knowledge creation" is one component of Kyoto University's strategy as a Designated National University. As part of those efforts, the university is implementing an initiative to establish locally-managed "On-site Laboratories" in cooperation with overseas partner universities and research institutions.

(As of June 1, 2022)

Kyoto University Research Center San Diego

Established by	The Graduate School of Medicine		
Partner institution	The University of California San Diego (UCSD), USA		
Location	San Diego, USA		
Functions	Joint research in the field of medicine, recruitment of international students, and expansion of collaboration with industrial partners		

IFOM-KU Joint Research Laboratory

Established by	The Graduate School of Medicine		
Partner institution	The AIRC Institute of Molecular Oncology (IFOM ETS), Italy		
Location	Kyoto, Japan		
Functions	Advanced cancer biology research, and training of graduate students and early-career researchers		

Kyoto University-Tsinghua University Cooperative Research and Education Center for Environmental Technology

Established by	The Graduate School of Engineering The Graduate School of Global Environmental Studies (GSGES)			
Partner institution	Shenzhen International Graduate School, Tsinghua University, China			
Location	Shenzhen, China			
Functions	Research and education in environmental engineering fields, and international double degree programs			

Kyoto University On-site Laboratory at Mahidol University for Educational and Research Collaboration in Environmental Studies

Established by	The Graduate School of Global Environmental Studies (GSGES)			
Co-organized by	The Graduate School of Engineering The Graduate School of Agriculture The Graduate School of Medicine			
Partner institution	Mahidol University, Thailand			
Location	Bangkok, Thailand			
Functions	Research to address environmental problems, recruitment of international studexpansion of international double degree programs, and possible development international joint degree program			

Smart Materials Research Center

Established by	The Institute for Integrated Cell-Material Sciences (iCeMS), Kyoto University Institute for Advanced Study (KUIAS)			
Partner institution	Vidyasirimedhi Institute of Science and Technology (VISTEC), Thailand			
Location	Rayong, Thailand			
Functions	Research in materials science fields, and training of graduate students and early-career researchers for active roles in international academia			

Kyoto University Shanghai Lab

Established by	The Institute for Chemical Research			
Partner institution	Fudan University, China			
Location	Shanghai, China			
Functions	Promotion of cutting-edge chemical research, expansion of international collaboration and equipment sharing, and exchange of human resources with partner institutions			

iPS Cell Research Center at Gladstone Institutes

Established by	The Center for iPS Cell Research and Application (CiRA)		
Partner institution	Gladstone Institutes, USA		
Location	San Francisco, USA		
Functions	Advanced research on iPS cells, training of early-career researchers, and recruitment of international students		

Center for Integrated Biosystems

Established by	The Institute for Integrated Cell-Material Sciences (iCeMS), Kyoto University Institute for Advanced Study (KUIAS)			
Partner institution	Academia Sinica, Taiwan			
Location	Taipei, Taiwan			
Functions	Advanced research in the biomedical science fields, expansion of interdisciplinary collaboration, and recruitment of international researchers and students			

Quantum Nano Medicine Research Center

Established by	The Institute for Integrated Cell-Material Sciences (iCeMS), Kyoto University Institute for Advanced Study (KUIAS)		
Partner institution	The University of California Los Angeles (UCLA), USA		
Location	Kyoto, Japan		
Functions	Quantum nano-medicine research with a focus on cancer treatment applications, development of new research fields, and expansion of collaboration with UCLA and industrial partners		

Laboratory for Green Porous Materials

Established by	The Institute for Integrated Cell-Material Sciences (iCeMS), Kyoto University Institute for Advanced Study (KUIAS)		
Partner institution	The Institute of Materials Research and Engineering (IMRE), Agency for Science Technology and Research (A*STAR), Singapore		
Location	Singapore		
Functions	Research on environmental catalysis using porous materials, the development of new fields of study that contribute to the environment, and the promotion of cutting-edge interdisciplinary research		

Center for Integrated Data-Material Sciences (iDM)

Established by	The Institute for Integrated Cell-Material Sciences (iCeMS), Kyoto University Institute for Advanced Study (KUIAS)		
Partner institution	The MacDiarmid Institute (MDI), New Zealand		
Location	Wellington, New Zealand		
Functions	Deepen research on material sciences using computational science and data science, and internationalize Kyoto University's research and education activities by enhancing collaboration with industry and local research institutions		

Overseas Offices and Facilities

Kyoto University Overseas Offices

(As of April 1, 2022)

Name	Country/Region	City	Year established
Kyoto University European Center	Germany	Heidelberg	2014
Kyoto University ASEAN Center	Thailand	Bangkok	2014
Kyoto University North American Center (Kyoto University San Diego Liaison Office)	United States of America	Washington, DC (San Diego)	2018 (2017)
Kyoto University Africa Office	Ethiopia	Addis Ababa	2018

Departmental Overseas Offices and Facilities

(As of April 1, 2022)

Affiliation	Name	Country/Region	City	Year establishe	
	Satellite Office at Chulalongkorn University	Thailand	Bangkok	2004	
Graduate School of Science	Research Base for Biodiversity of African Tropical Forest	Gabon	Libreville	2009	
Astronomical Observatory, Graduate School of Science	CHAIN Peru Station	Peru	Ica	2010	
Graduate School of Medicine	Kyoto University Research Center San Diego	United States of America	San Diego	2019	
Graduate School of Engineering	Global Center of Excellence Kyoto University - Institut Teknologi Bandung for GCOE Joint Research and Education Center	Indonesia	Bandung	2008	
	Kyoto University-University of Malaya Overseas Base in Malaysia for Education and Research	Malaysia	Kuala Lumpur	2010	
Graduate School of Engineering/ Graduate School of Global Environmental Studies	Kyoto University-Tsinghua University Cooperative Research and Education Center for Environmental Technology	China	Shenzhen	2005	
Graduate School of Agriculture	Japanese Research-Team Laboratory, Kinabalu Park Headquarters	Malaysia	Kota Kinabalu	1995	
	Khon Kaen Research Office of the Graduate School of Agriculture, Kyoto University	Thailand	Khon Kaen	1996	
	Japanese Research-Team Laboratory, Deramakot Forest Reserve	Malaysia	Sandakan	2003	
	Kyoto University Research Office at Kasetsart University	Thailand	Bangkok	2014	
	JASTIP Bioresource & Biodiversity Joint Laboratory	Indonesia	Bogor	2015	
	Overseas Office of Graduate School of Agriculture, Kyoto University at NTU	Taiwan	Taipei	2015	
Graduate School of Agriculture/Graduate School of Global Environmental Studies	Kyoto University Satellite Office at Bogor Agricultural University	Indonesia	Bogor	2015	
	Laos Field Station	Laos	Vientiane	2002	
Graduate School of Asian and	Makassar Field Station	Indonesia	Makassar	2003	
African Area Studies/Center for Southeast Asian Studies	Myanmar Field Station	Myanmar	Yangon, Yezin	2003	
	Cambodia Field Station	Cambodia	Phnom Penh	2010	
	Tanzania Field Station	Tanzania	Dar-es-Salaam	2003	
Graduate School of Asian and African Area Studies/Center for African Area Studies	Cameroon Field Station	Cameroon	Yaounde	2003	
	Ethiopia Field Station	Ethiopia	Addis Ababa, Jinka	2003	
	Nairobi Field Station	Kenya	Nairobi	2003	
	Zambia Field Station	Zambia	Lusaka	2003	
	Namibia Field Station	Namibia	Windhoek	2008	
	Niger Field Station	Niger	Niamey	2012	
Graduate School of Global	Hue Kyoto University GSGES Office	Viet Nam	Hue	2006	
Environmental Studies	Hanoi Kyoto University GSGES Office	Viet Nam	Hanoi	2008	

Affiliation	Name	Country/Region	City	Year established
Graduate School of Global Environmental Studies	Mahidol Kyoto University GSGES Office (Kyoto University On-Site Laboratory at Mahidol University for Educational and Research Collaboration in Environmental Studies)	Thailand	Bangkok	2016
Graduate School of Global Environmental Studies/Graduate School of Engineering	Danang Kyoto University GSGES Office	Viet Nam	Da Nang	2006
Institute for Chemical Research	Kyoto University Shanghai Lab	China	Shanghai	2019
	Thai Research Station Collaborative Research Laboratory	Thailand	Pathum Thani	2003
Institute of Advanced Energy	JASTIP Energy & Environment Joint Laboratory	Thailand	Pathum Thani	2016
	JASTIP Energy & Environment Joint Laboratory	Thailand	Bangkok	2016
	Equatorial Atmosphere Radar	Indonesia	Bukittinggi	2001
	RISH-RDUB Satellite Office	Indonesia	Bogor	2004
Research Institute for Sustainable Humanosphere	MHP Acacia Research Office	Indonesia	Muara Enim	2005
numanosphere	ARN Joint Laboratory/JASTIP Bioresources & Biodiversity Joint Laboratory	Indonesia	Bogor	2016
Disaster Prevention Research	JASTIP Disaster Prevention Joint Laboratory	Malaysia	Kuala Lumpur	2016
Institute	JASTIP Disaster Prevention Joint Laboratory	Viet Nam	Ho Chi Minh	2016
	Bangkok Liaison Office	Thailand	Bangkok	1963
	Jakarta Liaison Office	Indonesia	Jakarta	1970
Center for Southeast Asian Studies	CSEAS Lima Office	Peru	Lima	2006
	JASTIP Headquarters	Thailand	Pathum Thani	2016
Center for iPS Cell Research and Application	iPS Cell Research Center at Gladstone Institutes	United States of America	San Francisco	2019
	Research Project on Bonobos in the Luo Reserve	Democratic Republic of the Congo	Djolu	1973
	Kalinzu Forest Research Project by the Wildlife Research Center	Uganda	Bushenyi	1997
	Center for Advanced Genomic Field Science	Uganda	Kampala	2019
	Kyoto University African Ape Expedition	Tanzania	Kigoma	1965
	African Anthropological and Biological Field Research Center	Tanzania	Arusha	2006
	Ugalla Wildlife Research Station	Tanzania	Ugalla	2008
Wildlife Research Center	Ghana Research Station	Ghana	Accra	2009
	Kuala Sungai Danum Research Station	Malaysia	Danum Valley	2010
	Tanzania Research Station	Tanzania	Dar-es-Salaam	2014
	Portugal Research Station	Portugal	Viana do Castelo	2016
	DR Congo Research Station	Democratic Republic of Congo	Mbali	2016
	Kuieiras Research Station	Brazil	Estado de Amazonas	2018
Center for African Area Studies	Kyoto University Africa Office	Ethiopia	Addis Ababa	2018
	Smart Materials Research Center	Thailand	Rayong	2018
	Center for Integrated Biosystems	Taiwan	Taipei	2019
Institute for Advanced Study	iCeMS Taiwan Office	Taiwan Taipei		2019
•	Laboratory for Green Porous Materials	Singapore	Singapore	2020
	Center for Integrated Data-Material Sciences	New Zealand	Wellington	2021

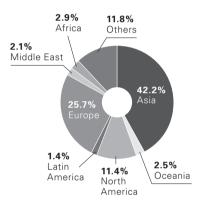
Researchers from Abroad

Academic year 2020 (Apr. 1-Mar. 31)

Country/Region	Number of researchers							
ASIA (204)								
Bangladesh	1							
Cambodia	1							
China	102							
India	26							
Indonesia	8							
Laos	1							
Malaysia	5							
Philippines	4							
Korea	19							
Singapore	4							
Taiwan	14							
Thailand	15							
Viet Nam	4							
OCEANIA	(12)							
Australia	9							
New Zealand	3							
NORTH AMER	ICA (55)							
Canada	17							
United States of America	38							
LATIN AMER	ICA (7)							
Brazil	3							
Grenada	2							
Mexico	2							
EUROPE1	(124)							
Austria	2							
Croatia	2							
Czech Republic	3							
France	29							
Germany	31							
Hungary	2							
Italy	5							
Netherlands	5							
North Macedonia	1							
Norway	1							
Poland	1							
Portugal	2							
Russia	3							
Spain	3							
Sweden	1							
Switzerland	7							
United Kingdom	26							

Country/Region	Number of researchers						
MIDDLE EAST (10)							
Iran	5						
Jordan	1						
Saudi Arabia	1						
Turkey	3						
AFRICA (14)							
Egypt	13						
Mozambique	1						
OTHERS (57)						
Others	57						
Total	483						

¹ Including newly independent states



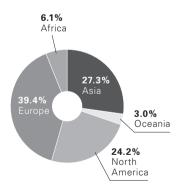
Total: 483 researchers

Researchers going Abroad

Academic year 2020 (Apr. 1-Mar. 31)

Country/Region	Number of researchers							
ASIA (9)								
China	2							
Indonesia	1							
Pakistan	1							
Korea	2							
Singapore	1							
Thailand	2							
OCEANIA (1)								
New Zealand	1							
NORTH AMER	RICA (8)							
Canada	1							
United States of America	7							
EUROPE 1	(13)							
Czech Republic	1							
Finland	1							
France	3							
Germany	5							
Poland	1							
Spain	1							
United Kingdom	1							
AFRICA (2)								
Ethiopia	1							
Uganda	1							
Total	33							

¹ Including newly independent states

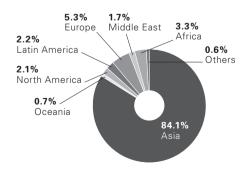


Total: 33 researchers

						of Iviay 1, 2022		
Country/Region	Underg	Non-regular	Master's	Doctoral		Non-regular	Other ¹ Non-regular	Total
,,,,,,,	graduates	students	course	course	course	students	students	
			ASIA (2,326					40
Bangladesh Bhutan		1	3	7	1	1		13 1
Brunei							1	1
Cambodia	1		6	4				11
China	99	55	577	703	63	87	26	1,610
India	2		6	26	4	1	2	41
Indonesia	10		33	58	6	8	5	120
Laos Malaysia	1 6		1 10	2 21	1	1	1	5 40
Maldives	0		1	21	1	1	ı	2
Mongolia	4	1	2	5	1		2	15
Myanmar	7		13	14	1	1	4	40
Nepal			1	7				8
Pakistan			3	5	1		4	13
Philippines	1 45	1	2 31	5 69	5	3	3	18
Republic of Korea Singapore	45	1	1	1	1	1	2	158 10
Sri Lanka	4	1	2	4		1		12
Taiwan	19	5	19	53	7	5		108
Thailand	11	1	15	26	6	3	3	65
Timor-Leste						1		1
Viet Nam	4	1	7	20	1	1		34
Australia			OCEANIA (19		1			_
Australia Fiji		1	2	2	1	1		7 5
New Zealand						1	1	1
Papua New Guinea			1					1
Samoa				1				1
Solomon		1	1	1		1		4
		NC	RTH AMERIC					
Canada				8	1	1	5	15
United States of America	1	1	8 ATIN AMERIC <i>A</i>	22	6	1	3	42
Argentine		L	ATTIN AIVIENICA	2	I			2
Belize				1				1
Brazil	3		5	10	1		2	21
Chile			3	2		2		7
Colombia			1	3			1	5
Costa Rica				1				1
Cuba Ecuador					1		1	1
El Salvador			1		1			1
Guatemala			1					1
Jamaica			1	1				2
Mexico			2	5				7
Peru	2			2	1	1	1	7
Uruguay			1					1
Venezuela	FILE	ROPE (Includir	2	andent states	:) (147)	1		3
Austria	EU	MOPE (Includin	ng newly indep	endent states	(147)			3
Azerbaijan		1	2					3
Belgium			1	1				2
Bulgaria			1		1	1	3	6
Denmark			1					1
Finland		1				1		2
France			2	8	1	4	1	14
Georgia Germany		1	6	1 2		7	7	3 23
Greece		·		2		1	,	3
Hungary			2				2	4
Iceland					1			1
Italy	1		1	1		1	2	6
Kazakhstan	1		1	2	2		1	7
Kyrgyz Republic				1				1
Luxembourg				1 2				1 2
Luxembourg Netherlands		1	1	1		1	2	6
Norway			1	1		1		1
Poland				2			1	3

	Underg	Undergraduates		Graduate students			Other ¹	
Country/Region	Under-	Non-regular	Master's	Doctoral	Professional	Non-regular	Non-regular	Total
	graduates	students	course	course	course	students	students	
Portugal				5			1	6
Romania			_	1				11
Russia		2	2	7		3	1	15
Spain		1	3	2		1	1	8
Sweden		2						2
Switzerland				1		1		2
Tajikistan				1				1
Ukraine				1	1		4	6
United Kingdom		2		5		1	2	10
Uzbekistan				2	2			4
		1	MIDDLE EAST	(48)				
Afghanistan				1				1
Iran	1	1	1	8		2	2	15
Iraq			1	1	1			3
Israel	1			1			1	3
Jordan			1					1
Kuwait		1						1
Lebanon		1		2				3
Oman			1	1	1		1	4
Saudi Arabia				1				1
Syria			3	1	1			5
Turkey			3	4	1	1	1	10
Palestine			0	1				1
1 diestille			AFRICA (91					
Algeria			ATTICA (31	1		1		2
Benin				1				1
Botswana				1				1
Cameroon				2			1	3
Egypt	1	2	2	14	1	1	2	23
Ethiopia	1		Z	4	ı	2	1	7
Guinea				2			ı	2
		0	0					
Kenya		2	3	6		1		12
Liberia				1				1
Madagascar				1				1
Malawi			-	3				3
Morocco		1	2	1				3
Mozambique			2			1	2	5
Nigeria			1	3		1	1	6
Republic of South Africa			2			1		3
Rwanda			2					2
Somalia							1	1
Sudan			1	3	1			5
Tanzania				1				1
Tunisia			1	1	1	1		4
Uganda			3	1				4
Zimbabwe				1				1
			OTHERS (17	')				
Others		2	1	1		5	8	17
Total	229	89	822	1,211	128	167	120	2,766

¹ Research centers and other academic facilities



Total: 2,766 students

Students going Abroad

Academic year 2021 (Apr. 1-Mar. 31)

Academic year 2021 (Apr.						
Country/Region	Under- graduates	Master's course	Doctoral course	Professional course	Non-regular students	Total
	ASIA (53)					
China	1	5	6			12
India			2			2
Indonesia		11	5			16
Republic of Korea	1		2			3
Singapore	2	1				3
Taiwan		3	2	1		6
Thailand		4	3	2		9
Viet Nam		1	1	_		2
vice real	OCEANIA (4	<u> </u>				
Australia	2	7	1			3
Fiji			1			1
- i iji	NORTH AMERIC	۸ (46)	'			
Compade			0			10
Canada	2	1	9			12
United States of America	11	3	11	9		34
	LATIN AMERIC.	4 (3)				
Barbados			1			1
Guatemala		1				1
Jamaica		1				1
EUROPE (I	Including newly inde	pendent state	s) (95)			
Armenia		1				1
Austria			1			1
Belgium		1	2	1		4
Finland	1	1				2
France	2	3	11			16
Germany		11	13			24
Ireland	1	1				2
Italy			4			4
Netherlands	2	1	1			4
Russia	1					1
Spain	2	7	2			11
Sweden	2					2
Switzerland		2	2	1		5
United Kingdom	8	8	2			18
	MIDDLE EAST					
Israel			1			1
Oman		1				1
		1	1			
Saudi Arabia		1	1			1
Turkey	A_FBICA_(40	1	1			2
C	AFRICA (10		1			
Cameroon			1			1
Democratic Republic of the Congo			1			1
Ghana			1			1
Madagascar			1			1
Mali			1			1
Morocco			1			1
Tanzania			2			2
Uganda	1	1				2
Total	39	70	93	14	0	216

The number decreased significantly in the 2021 academic year due to impediments on international travel caused by the novel coronavirus pandemic.



Total: 216 students

KYOTO UNIVERSITY

www.kyoto-u.ac.jp/en



CONTACT

International Affairs Division

Address: Yoshida-honmachi, Sakyo-ku, Kyoto 606-8501

Email: ipromo@mail2.adm.kyoto-u.ac.jp

www.oc.kyoto-u.ac.jp/en

International Education and Student Mobility Division

Address: Yoshida-honmachi, Sakyo-ku, Kyoto 606-8501

Email: studyku@mail2.adm.kyoto-u.ac.jp www.kyoto-u.ac.jp/en/education-campus