KYOTO UNIVERSITY

Facts and Figures 2021–2022



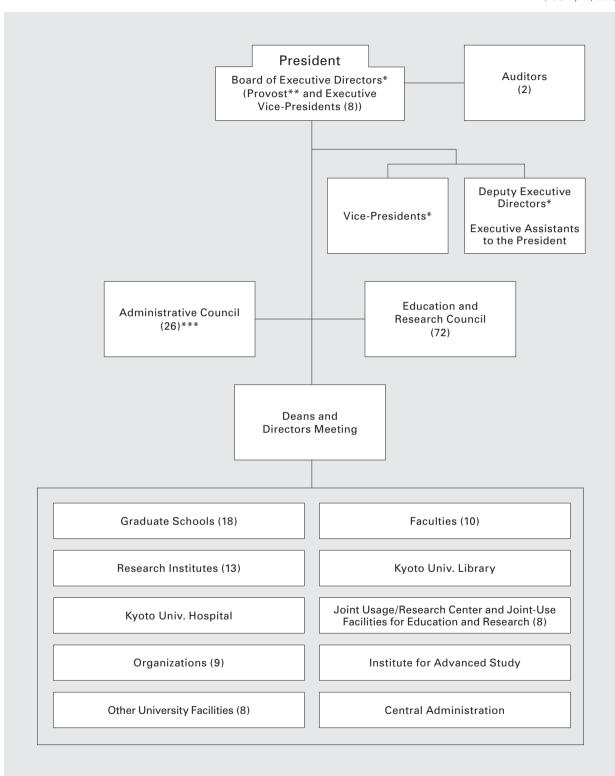
京都大学

Contents

Organizational Structure	1
Staff and Students	2
Finance	3
Industry-Academia Collaboration	4
University Facilities	6
Academic Exchange Memoranda	7
Double/Joint Degrees	11
On-site Laboratories	12
Overseas Offices and Facilities	14
Researchers from Abroad	16
Researchers going Abroad	17
Students from Abroad	18
Students going Abroad	20

Organizational Structure

(As of Apr. 1, 2021)



- * Each of the executive vice-presidents, vice-presidents, and deputy executive directors is in charge of a different area of university affairs.
- ** One executive vice-president concurrently serves as provost.
- *** 26 members, 12 of whom are Kyoto University faculty and staff.

Staff and Students

University Faculty and Staff

(As of May 1, 2021)

Position	Number			Total		
Position	Permanent		Fixed term		TOTAL	
President	1	-	-	-	1	-
Executive Directors	8	-	-	-	8	-
Auditors	2	-	-	-	2	-
Professors	977	(26)	81	(12)	1,058	(38)
Associate Professors	766	(65)	170	(28)	936	(93)
Senior Lecturers	184	(38)	91	(19)	275	(57)
Assistant Professors	772	(30)	437	(50)	1,209	(80)
Research Associates	2	-	-	-	2	-
Researchers(Non-teaching)	-		445		445	
Non-teaching Staff	2,791	(10)	656	(131)	3,447	(141)
Specialist Staff	7	-	68		75	
Total	5,510	(169)	1,948	(240)	7,458	(409)

Number of international faculty and staff shown in parenthesis

Enrollment

(As of May 1 of each year)

Year	Undergraduate	Graduate	Total
2021	13,038	9,577	22,615
2020	2020 13,053		22,596
2019 13,094		9,535	22,629
2018 13,227		9,427	22,654
2017	13,360	9,338	22,698

Number of Graduates

Academic year	Academic year (Apr. 1–Mar. 31) Undergraduate		Graduate		
(Apr. 1–Mar. 31)			Doctoral course	Total	
2020	2,836	2,294	736	5,866	
2019	2,832	2,387	681	5,900	
2018	2,941	2,288	701	5,930	
2017	2,929	2,275	699	5,903	
2016	2,963	2,250	665	5,878	

Number of Degrees Conferred

Academic year (Apr. 1–Mar. 31)	Master's degree	Doctoral degree
2020	2,294	800
2019	2,387	777
2018	2,288	772
2017	2,275	777
2016	2,250	745

Number of Professional Degrees Conferred

Academic year (Apr. 1–Mar. 31)	Law school	School of public health	School of government	School of management	Total
2020	129	38	38	88	293
2019	136	40	37	89	302
2018	133	26	42	81	282
2017	129	34	45	78	286
2016	133	37	35	78	283

2

Finance

Financial Statement

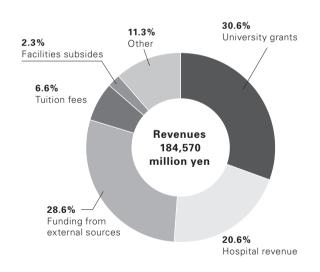
*Calculations based on the exchange rate as of Mar. 31, 2021 (US\$1=¥110.71)

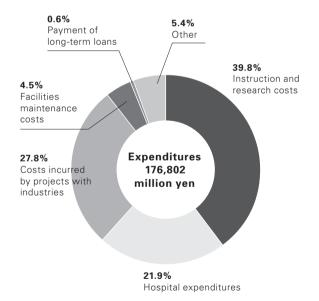
Revenues in Academic Year 2020 (Apr. 1-Mar. 31)

Category	Million yen	Million US\$	
University grants	56,564	510.92	
Facilities subsidies	4,163	37.60	
Tuition fees	12,095	109.25	
Hospital revenue	38,096	344.11	
Funding from external sources	52,721	476.21	
Other	20,931	189.06	
Total	184,570	1667.15	

Expenditures in Academic Year 2020 (Apr. 1-Mar. 31)

Category	Million yen	Million US\$
Instruction and research costs	70,439	636.25
Hospital expenditures	38,648	349.09
Facilities maintenance costs	7,990	72.17
Costs incurred by projects with industry	49,137	443.84
Payment of long-term loans	1,025	9.26
Other	9,563	86.38
Total	176,802	1596.99





Industry-Academia Collaboration

Invention Disclosure

Academic year (Apr. 1–Mar. 31)	Number of invention disclosure reports submitted
2020	351
2019	411
2018	382
2017	361
2016	370
2015	439
2014	412
2013	393

Patent Application and Acquisition

	Dom	estic	Fore	eign
Academic year (Apr. 1–Mar. 31)	Number of patent applications	Number of patents issued	Number of patent applications ¹	Number of patents issued ²
2020	272 (182)	189 (137)	533 (392)	240 (185)
2019	304 (213)	171 (132)	390 (238)	260 (166)
2018	257 (181)	148 (107)	373 (233)	302 (157)
2017	230 (148)	137 (104)	380 (254)	277 (172)
2016	286 (201)	188 (142)	398 (290)	258 (170)
2015	315 (227)	161 (120)	360 (260)	184 (126)
2014	313 (222)	161 (127)	340 (229)	179 (113)
2013	290 (202)	156 (108)	331 (215)	101 (63)
2012	273 (187)	132 (98)	313 (192)	75 (43)

Number of joint applications or co-owned patents shown in parenthesis

Current Number of Patents

(As of Mar. 31, 2021)

Domestic	Foreign
1,393 (937)	1,651 (1,043)

Number of joint applications or co-owned patents shown in parenthesis

Utilization of Intellectual Property

Academic	Patents		Copyrights ¹		Research	materials	Total
year (Apr. 1–Mar. 31)	Number of licenses ²	Revenue (thousand yen)	Number of licenses	Revenue (thousand yen)	Number of licenses	Revenue (thousand yen)	Revenue (thousand yen)
2020	186	738,087	13	44,348	48	69,198	851,633
2019	218	678,293	15	2,216	71	39,560	720,069
2018	177	617,343	10	5,256	75	95,347	717,946
2017	179	640,395	11	2,639	69	60,862	703,896
2016	159	460,036	11	3,120	67	80,347	543,503
2015	144	371,154	11	2,780	53	14,768	388,702
2014	158	357,570	25	8,599	57	16,157	382,326
2013	139	310,530	22	4,515	56	11,901	326,946
2012	115	191,144	16	9,965	32	53,217	254,326

¹ Databases and computer programs or digital content (except research papers, books, or reports)

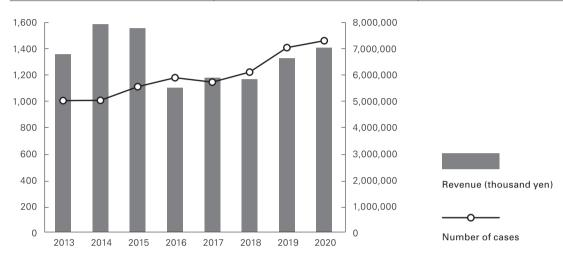
¹ Applications under the Patent Cooperation Treaty, etc., count as one, regardless of the number of designated countries

² Patents issued in multiple countries are counted once per country

² Including applications pending

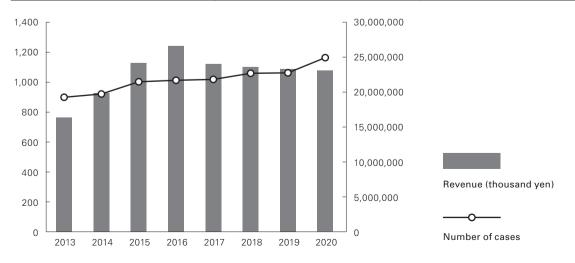
Collaborative Research

Academic year (Apr. 1–Mar. 31)	Number of cases	Revenue (thousand yen)
2020	1,468	7,079,536
2019	1,415	6,678,149
2018	1,227	5,857,873
2017	1,150	5,910,914
2016	1,184	5,540,024
2015	1,115	7,831,464
2014	1,010	7,966,350
2013	1,008	6,817,133



Sponsored Research

Academic year (Apr. 1–Mar. 31)	Number of cases	Revenue (thousand yen)
2020	1,169	23,190,655
2019	1,067	23,451,728
2018	1,064	23,695,518
2017	1,023	24,167,273
2016	1,017	26,770,423
2015	1,007	24,296,814
2014	925	19,979,788
2013	903	16,465,535



University Facilities

Library Collection (As of Mar. 31, 2021)

	Number of books			Number of magazines and periodicals		
	Japanese	International	Total	Japanese	International	Total
Main university library	745,170	288,932	1,034,102	14,505	9,883	24,388
Other university libraries and reference rooms	3,102,820	3,102,273	6,205,093	52,298	48,356	100,654
Combined total	3,847,990	3,391,205	7,239,195	66,803	58,239	125,042

Kyoto University Hospital

Academic year 2020 (Apr. 1-Mar. 31)

Number of beds	Number of inpatients	Number of outpatients
1,141	284,415	599,079

Number of Visitors to the Kyoto University Museum

Academic year 2020 (Apr. 1-Mar. 31)

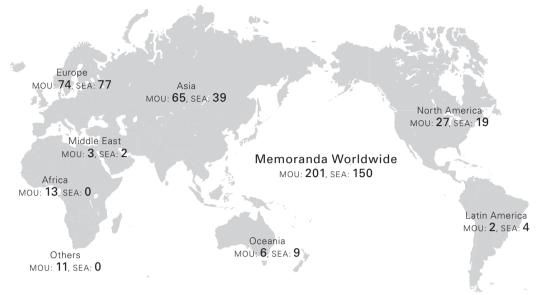
Paying visitors			Non naving visitors	Total
Individuals	Groups	Total	Non-paying visitors	IOtal
1,918	0	1,918	1,684	3,602

Number of Visitors to the Seto Marine Biological Laboratory Aquarium

Academic year 2020 (Apr. 1-Mar. 31)

Paying visitors			Non noving visitors	Total
Individuals	Groups	Total	Non-paying visitors	IOlai
57,119	72	57,191	970	58,161

Academic Exchange Memoranda



MOU: Memorandum of Understanding / SEA: Student Exchange Agreement

Country/Region	Institution	MOU Year of conclusion	SEA Year of conclusion
	ASIA		
Bhutan	Royal University of Bhutan	2013	-
Brunei	Universiti Brunei Darussalam	2014	2015
	Northwest University	1980	-
	Wuhan University	1980	2007
	Peking University	1983	2008
	Tsinghua University	1998	2007
	Fudan University	2002	2007
	Zhejiang University	2003	2008
	University of Science and Technology of China	2005	-
China	Hong Kong University of Science and Technology	2005	2006
	Nanjing University	2006	2007
	University of Hong Kong	-	2007
	Chinese University of Hong Kong	-	2007
	Shanghai Jiao Tong University	2008	2008
	Xi'an Jiaotong University	2008	2010
	Nankai University	-	2014
	Hong Kong Polytechnic University	-	2017
	Banaras Hindu University	2015	2015
	Indian Institute of Technology Bombay (IITB)	2015	-
La alta	Indian Institute of Technology Guwahati (IITG)	2016	2016
India	Indian Institute of Technology Kanpur (IITK)	2016	-
	Indian Institute of Science	2017	-
	North-Eastern Hill University	2018	-
	Institut Teknologi Bandung	2006	2016
	University of Indonesia	2008	2015
	Gadjah Mada University	2012	2016
Indonesia	IPB University (formerly Bogor Agricultural University)	2013	-
indonesia	Hasanuddin University	2014	-
	Indonesian Institute of Sciences (LIPI)	2014	-
	Agency of Peatland Restoration (Badan Restorasi Gambut)	2016	-
	University of Riau	2020	-
Laos	National University of Laos	2002	-
	University of Malaya	2008	2015
Malaysia	Universiti Teknologi Malaysia	2016	2017
	University Kebangsaan Malaysia	2017	-
	Mandalay Technological University	2013	-
M	Yangon Technological University	2013	-
Myanmar	University of Yangon	2015	-
	Yezin Agricultural University	2017	-

Country/Region	Institution	MOU Year of conclusion	SEA Year of conclusion
Nepal	Tribhuvan University	2015	-
Philippines	University of the Philippines	2015	2015
	Kyungpook National University	1980	1996
	Seoul National University	1991	1997
	Yonsei University Korea University	1998	1999 2006
Republic of Korea	Korea Advanced Institute of Science and Technology (KAIST)	2002	2017
	Pohang University of Science and Technology (POSTEC)	2007	2007
	Konkuk University	2012	-
	Ewha Womans University	2020	-
Singapore	National University of Singapore	1999	1999
	Nanyang Technological University	2013	2014
Sri Lanka	University of Peradeniya	2020	-
	National Taiwan University* National Tsing Hua University	2005 2006	2005 2007
Taiwan	National Cheng Kung University	2019	2007
idiwan	Academia Sinica	2019	-
	National Chung Hsing University	2020	-
	Kasetsart University	1984	2001
	Chulalongkorn University	2005	2006
	Thammasat University	2005	2006
Thailand	Mahidol University	2014	-
	Chiang Mai University	2014	2014
	Asian Institute of Technology	2017	-
	National Science and Technology Development Agency Vietnam National University, Hanoi	2018	2012
	Hue University	2007	2012
√iet Nam	Hanoi University of Science and Technology	2009	-
	University of Danang	2014	2016
	Vietnam Academy of Social Sciences	2020	-
	OCEANIA		
	University of Queensland	1981	2012
	University of Melbourne	1997	1997
	University of New South Wales	1998	1998
Australia	University of Sydney	1999	1999
	Australian National University University of Adelaide	2008	2008 2018
	Charles Darwin University	-	2018
	University of Auckland	1997	1997
New Zealand	University of Otago	-	2016
	NORTH AMERICA		
	University of Toronto	1991	1997
	La Conference des Recteurs et des Principaux des Universites du Quebec	1994	1998
	University of Waterloo	2003	2006
Canada	McGill University	2014	2014 2015
	University of British Columbia Concordia University	2014	2015
	Concordia Oniversity	2014	2014
	Simon Fraser University	2014	2014 2020
	Simon Fraser University Wayne State University		2014 2020
	Simon Fraser University Wayne State University Stanford University	-	2020
	Wayne State University	- 1985	2020 -
	Wayne State University Stanford University	- 1985 1989	2020 - -
	Wayne State University Stanford University University of California	- 1985 1989 1990	2020 - - -
	Wayne State University Stanford University University of California New York University Tandon School of Engineering Brown University George Washington University	1985 1989 1990 1990 1992 1998	2020 - - - - - - - 2020
	Wayne State University Stanford University University of California New York University Tandon School of Engineering Brown University George Washington University Tufts University	1985 1989 1990 1990 1992 1998	2020 - - - - - - 2020
	Wayne State University Stanford University University of California New York University Tandon School of Engineering Brown University George Washington University Tufts University University of Illinois at Urbana-Champaign	1985 1989 1990 1990 1992 1998 1998	2020 - - - - - 2020 -
	Wayne State University Stanford University University of California New York University Tandon School of Engineering Brown University George Washington University Tufts University University of Illinois at Urbana-Champaign University of Pennsylvania	1985 1989 1990 1990 1992 1998 1998 1998 1999	2020 - - - - - 2020 - -
	Wayne State University Stanford University University of California New York University Tandon School of Engineering Brown University George Washington University Tufts University University of Illinois at Urbana-Champaign University of Pennsylvania University of Hawai'i	1985 1989 1990 1990 1990 1992 1998 1998 1999 1999 2003	2020 - - - - 2020 - - - 2020
	Wayne State University Stanford University University of California New York University Tandon School of Engineering Brown University George Washington University Tufts University of Illinois at Urbana-Champaign University of Pennsylvania University of Hawai'i University of Michigan	1985 1989 1990 1990 1990 1992 1998 1998 1999 1999 2003 2003	2020 - - - - 2020 - - 2005
	Wayne State University Stanford University University of California New York University Tandon School of Engineering Brown University George Washington University Tufts University University of Illinois at Urbana-Champaign University of Pennsylvania University of Hawai'i	1985 1989 1990 1990 1990 1992 1998 1998 1999 1999 2003	2020 - - - - 2020 - - - 2005
	Wayne State University Stanford University University of California New York University Tandon School of Engineering Brown University George Washington University Tufts University University of Illinois at Urbana-Champaign University of Pennsylvania University of Hawai'i University of Michigan University of Washington	1985 1989 1990 1990 1992 1998 1998 1999 2003 2003 2011	2020 - - - - 2020 - - 2005 - 2011
	Wayne State University Stanford University University of California New York University Tandon School of Engineering Brown University George Washington University Tufts University University of Illinois at Urbana-Champaign University of Pennsylvania University of Hawai'i University of Michigan University of Michigan University of California, Davis	1985 1989 1990 1990 1992 1998 1998 1999 1999 2003 2003 2011 2011	2020 - - - - 2020 - - 2005 - 2011
	Wayne State University Stanford University University of California New York University Tandon School of Engineering Brown University George Washington University Tufts University University of Illinois at Urbana-Champaign University of Pennsylvania University of Hawai'i University of Michigan University of Washington University of California, Davis University of California, San Diego Olin College of Engineering	1985 1989 1990 1990 1992 1998 1998 1999 2003 2003 2011 2011	2020 - - - - 2020 - - 2005 - 2011 - 2013 2020
	Wayne State University Stanford University University of California New York University Tandon School of Engineering Brown University George Washington University Tufts University University of Illinois at Urbana-Champaign University of Pennsylvania University of Hawai'i University of Michigan University of Washington University of California, Davis University of California, Davis University of California, San Diego Olin College of Engineering University of Notre Dame (Du Lac)	- 1985 1989 1990 1990 1990 1992 1998 1998 1999 2003 2003 2011 2011 - 2014 2014	2020 2020 2005 2011 2013 2020 2016
	Wayne State University Stanford University University of California New York University Tandon School of Engineering Brown University George Washington University Tufts University University of Illinois at Urbana-Champaign University of Pennsylvania University of Hawai'i University of Michigan University of Washington University of California, Davis University of Wisconsin-Madison University of California, San Diego Olin College of Engineering University of Notre Dame (Du Lac) Massachusetts Institute of Technology	1985 1989 1990 1990 1992 1998 1998 1999 2003 2003 2011 2011 - 2014 2014 2014	2020 - - - 2020 - - 2005 - 2011 - 2013 2020 -
Jnited States of America	Wayne State University Stanford University University of California New York University Tandon School of Engineering Brown University George Washington University Tufts University University of Illinois at Urbana-Champaign University of Pennsylvania University of Hawai'i University of Michigan University of Washington University of California, Davis University of Wisconsin-Madison University of California, San Diego Olin College of Engineering University of Notre Dame (Du Lac) Massachusetts Institute of Technology University of California, Berkeley	1985 1989 1990 1990 1990 1992 1998 1998 1999 2003 2003 2011 2011 - 2014 2014 2014 2014 2015	2020 - - - - 2020 - - 2005 - 2011 - 2013 2020 -
	Wayne State University Stanford University University of California New York University Tandon School of Engineering Brown University George Washington University Tufts University University of Illinois at Urbana-Champaign University of Pennsylvania University of Hawai'i University of Michigan University of Michigan University of California, Davis University of Wisconsin-Madison University of California, San Diego Olin College of Engineering University of Notre Dame (Du Lac) Massachusetts Institute of Technology University of California, Berkeley University of Texas at Austin	1985 1989 1990 1990 1992 1998 1998 1999 2003 2003 2011 2011 - 2014 2014 2014 2015 2015	2020 - - - 2020 - - 2005 - 2011 - 2013 2020 - 2016 - 2015
	Wayne State University Stanford University University of California New York University Tandon School of Engineering Brown University George Washington University Tufts University of Illinois at Urbana-Champaign University of Pennsylvania University of Hawai'i University of Michigan University of Michigan University of Washington University of California, Davis University of Wisconsin-Madison University of California, San Diego Olin College of Engineering University of Notre Dame (Du Lac) Massachusetts Institute of Technology University of California, Berkeley University of Texas at Austin Rice University	1985 1989 1990 1990 1992 1998 1998 1999 2003 2003 2011 2011 2014 2014 2014 2015 2015 2015	2020 2020 2005 2011 2013 2020 2016 2015
	Wayne State University Stanford University University of California New York University Tandon School of Engineering Brown University George Washington University Tufts University University of Illinois at Urbana-Champaign University of Pennsylvania University of Hawai'i University of Michigan University of Washington University of California, Davis University of Wisconsin-Madison University of California, San Diego Olin College of Engineering University of Notre Dame (Du Lac) Massachusetts Institute of Technology University of California, Berkeley University of Texas at Austin Rice University University of Rochester	- 1985 1989 1990 1990 1990 1992 1998 1998 1999 2003 2003 2011 2011 - 2014 2014 2014 2014 2015 2015	2020
	Wayne State University Stanford University University of California New York University Tandon School of Engineering Brown University George Washington University Tufts University of Illinois at Urbana-Champaign University of Pennsylvania University of Hawai'i University of Michigan University of Michigan University of Washington University of California, Davis University of Wisconsin-Madison University of California, San Diego Olin College of Engineering University of Notre Dame (Du Lac) Massachusetts Institute of Technology University of California, Berkeley University of Texas at Austin Rice University	1985 1989 1990 1990 1992 1998 1998 1999 2003 2003 2011 2011 2014 2014 2014 2015 2015 2015	2020 2020 2005 2011 2013 2020 2016 2015

Country/Region	Institution	MOU Year of conclusion	SEA Year of conclusion
United States of	Northeastern University	-	2020
America	University of Maryland, College Park	- 2021	2020
	University of California, Los Angeles LATIN AMERICA	2021	-
Brazil	University of São Paulo	2014	2014
Mexico	University of Guadalajara	1983	2006
	Instituto Tecnológico y de Estudios Superiores de Monterrey	-	2018
Chile	University of Chile EUROPE (Including newly independent states)	-	2019
Austria	University of Vienna*	1993	1997
	Université Catholique de Louvain	1997	2003
Belgium	KU Leuven	2020	2020
Czech Republic	Charles University	1990	-
·	Czech Academy of Sciences University of Helsinki	2021	2011
inland	Aalto University	-	2020
	Universite de Paris 7	1979	2015
	Université de Strasbourg	1991	2000
	École Normale Supérieure	2009	2009
	Institut d'Etudes Politiques de Paris (Sciences Po)	-	2009
	Centre National de la Recherche Scientifique Université de Bordeaux*	2013	2015
	Agroplis International	2014	2015
rance	École des Hautes Études en Sciences Sociales (EHESS)	2015	-
	Institut National des Langues et Civilisations Orientales (INALCO)	2016	2016
	MINES ParisTech	2016	2016
	École normale supérieure Paris-Saclay	2017	-
	Université Paris-Saclay École Polytechnique	2018	2019
	Université Grenoble Alpes (UGA)	2020	2019
	Grenoble INP-UGA	-	2021
	Freie Universität Berlin	1984	1997
	University of Munich	1989	1998
	University of Bonn	1990	1998
	Heidelberg University Humboldt University of Berlin	1990 1998	1997 1999
	Technical University of Munich	2006	2007
	Georg-August-Universität Göttingen	2011	2011
2	Karlsruhe Institute of Technology	2011	2011
Germany	University of Cologne	2013	2017
	RWTH Aachen University	2014	2014
	Technical University of Berlin	2016	2016 2017
	Universität Hamburg* TU Dresden	2017	2017
	TU Dortmund University	2019	2020
	University of Stuttgart	-	2020
	Universität Westfälische Wilhelms Münster	-	2020
lungary	Eötvös Loránd University	-	2018
celand	University of Iceland	- 2014	2016
reland	University College Dublin, UCD National University of Ireland University of Dublin, Trinity College Dublin	2014	2014 2014
	University of Siena	1989	-
	University of Bologna	1995	-
taly	Politecnico di Milano	2014	2014
	Ca' Fascari University of Venice	2015	2015
uxembourg	Sapienza University of Rome University of Luxembourg	2016	2020 2016
uveiiinoniñ	Leiden University	1997	1997
	Utrecht University	1997	1997
letherlands	University of Groningen	2013	2014
iomonanus	Wageningen University and Research	2018	-
	Erasmus University Rotterdam	-	2019
	Maastricht University Norwegian University of Science and Technology	2014	2020 2014
lorway	University of Oslo	2014	2014
Poland	Jagiellonian University	2013	2017
	Lomonosov Moscow State University	1987	-
Russia	Saint Petersburg University	2013	2018
	Universidad de Barcelona	2014	2014
Spain	Universitat Autònoma de Barcelona	2017	2017
• •	Universidad Autònoma de Madrid	-	2019

Country/Region	Institution	MOU Year of conclusion	SEA Year of conclusion
	Uppsala University	1997	1997
	Stockholm University	1997	1997
Sweden	Royal Institute of Technology (KTH)	2005	2005
	Lund University	2014	-
	Chalmers Tekniska Hogskola AB	1000	2018
	Swiss Federal Institute of Technology (ETH Zurich) University of Lausanne	1989 1997	1999
Switzerland	University of Zurich*	2013	2014
	Ecole Polytechnique Fédérale de Lausanne (EPFL)	2015	2015
	University of Bern	-	2018
Ukraine	National Technical University of Ukraine "Kyiv Polytechnic Institute"	2013	-
Oktaille	Taras Shevchenko National University of Kyiv	2014	-
	University of Sussex	1989	2016
	University of Oxford	1991	-
	University of Cambridge	1997 1999	2018
	University of Nottingham University of Edinburgh	2005	2011
	University of Sheffield	2006	2006
	University of Manchester	2006	2007
	University of Bristol	2011	2012
	Institute of Education University of London	2011	-
	Newcastle University	-	2011
United Kingdom	University of Glasgow	2013	2016
	King's College London (KCL)	2014	2014
	University of Birmingham University of Leeds	2015 2016	2011 2016
	University of Southampton	2016	2016
	University of Durham	-	2018
	University of Exeter	-	2018
	University of Warwick	-	2018
	Queen Mary University of London	2020	2019
	University of York	-	2020
	University College London	-	2020
	MIDDLE EAST	1000	0000
Israel Saudi Arabia	Tel Aviv University King Abdulaziz University (KAU)	1999 2014	2006
Turkey	King Abdulaziz Oniversity (KAO) Koç University	2014	2011
Turkey	AFRICA	2011	2011
Botswana	University of Botswana	2012	-
Democratic Republic of the Congo	University of Kinshasa	2015	-
Egypt	Egyptian Academy of Science, Research and Technology	2010	-
	Egypt-Japan University of Science and Technology (E-JUST)	2012	-
Ethiopia	Addis Ababa University	2017	-
Ghana Guinea	University of Ghana University of Conakry	2017	-
Madagascar	University of Antananarivo	2013	-
Morocco	Mohammed V University of Rabat	2019	-
Sudan	University of Khartoum	2001	-
Tanzania	Sokoine University of Agriculture	2019	-
Uganda	Makerere University	2015	-
Zambia	University of Zambia	2019	-
	OTHERS		
	United Nations University	2005	-
	ASEAN University Network (AUN)	2009	-
	Japan International Cooperation Agency (JICA) ASEAN+3 University Network (ASEAN+3 UNet)	2010 2012	-
	United Nations Educational, Scientific and Cultural Organization (UNESCO)	2012	-
	ITER International Fusion Energy Organization	2012	
	Center for International Forestry Research (CIFOR)	2016	-
	Food and Agriculture Organization of the United Nations (FAO)	2016	-
	United Nations Development Programme (UNDP)	2016	-
	United Nations Educational, Scientific and Cultural Organization (UNESCO) UNESCO Chairs Programme	2018	-
	Organisation for Economic Co-operation and Development (OECD)	2019	-
		201	150

Many of Kyoto University's individual faculties, graduate schools, institutes, and centers also have direct cooperation and exchange agreements with wide range of institutions abroad. Details are available online at: www.oc.kyoto-u.ac.jp/agreement/en/list

^{*}Strategic Partners
Details are available online at:
www.oc.kyoto-u.ac.jp/agreement/en/sp/

Double/Joint Degrees

Double Degree Programs

(As of May 1, 2021)

Country/Region	University	Kyoto University graduate school	Degree
	Université de Bordeaux	Energy Science	Doctoral
France	École Normale Supérieure de Lyon	Science	Doctoral
	École des Hautes Études en Sciences Sociales (EHESS)	Letters	Doctoral
United Kingdom	University of Glasgow	Economics	Doctoral
Germany	Universität Hamburg	Management	Master's
United States of America	Cornell University	Management	Professional
China	Tsinghua University	Global Environmental Studies	Master's
China	Zhejiang University	Energy Science	Doctoral
	Institut Teknologi Bandung	Agriculture	Master's
Indonesia	Gadjah Mada University	Agriculture	Master's
muonesia	IPB University (formerly Bogor Agricultural University)	Agriculture	Master's
		Global Environmental Studies	Master's
Malayaia	University of Malaya	Public Health, Medicine	Master's (Professional)
Malaysia	Offiversity of Ividiaya	Energy Science	Master's
		Public Health, Medicine	Master's (Professional)
Taiwan	National Taiwan University	Management	Professional
		Agriculture	Master's
	Kasetsart University	Agriculture	Master's
	Chulalongkorn University	Energy Science	Master's
	Chalalongkom Oniversity	Public Health, Medicine	Master's (Professional)
Thailand	Mahidol University	Public Health, Medicine	Master's (Professional)
	ivianiu0i 01iiversity	Global Environmental Studies	Master's
	King Mongkut's University of Technology Thonburi	Energy Science	Master's

Joint Degree Programs

Country/Region	University	Kyoto University graduate school	Degree
Canada	McGill University	Medicine	Doctoral
Germany	Heidelberg University	Letters	Master's
UK	University of Glasgow	Economics	Master's
Spain	University of Barcelona	(Jointly provided by the three universities.)	Master's

On-site Laboratories

The pursuit of "a flexible and dynamic approach to knowledge creation" is one component of Kyoto University's strategy as a Designated National University. As part of those efforts, the university is implementing an initiative to establish locally-managed "On-site Laboratories" in cooperation with overseas partner universities and research institutions.

(As of June 1, 2021)

Kyoto University Research Center San Diego

Established by	The Graduate School of Medicine			
Partner institution	The University of California San Diego (UCSD), USA			
Location	San Diego, USA			
Functions	Joint research in the field of medicine, recruitment of international students, and expansion of collaboration with industrial partners			

IFOM-KU Joint Research Laboratory

Established by	The Graduate School of Medicine		
Partner institution	The FIRC Institute of Molecular Oncology (IFOM), Italy		
Location	Kyoto, Japan		
Functions	Advanced cancer biology research, and training of graduate students and early-career researchers		

Kyoto University-Tsinghua University Cooperative Research and Education Center for Environmental Technology

Established by	The Graduate School of Engineering The Graduate School of Global Environmental Studies (GSGES)			
Partner institution	Shenzhen International Graduate School, Tsinghua University, China			
Location	Shenzhen, China			
Functions	Research and education to address environmental engineering, and international double degree programs			

Kyoto University On-site Laboratory at Mahidol University for Educational and Research Collaboration in Environmental Studies

Established by	The Graduate School of Global Environmental Studies (GSGES)			
Co-organized by	The Graduate School of Engineering The Graduate School of Agriculture The Graduate School of Medicine			
Partner institution	Mahidol University, Thailand			
Location	Bangkok, Thailand			
Functions	Research to address environmental problems, recruitment of international students, expansion of international double degree programs, and possible development of an international joint degree program			

Smart Materials Research Center

Established by	The Institute for Integrated Cell-Material Sciences (iCeMS), Kyoto University Institute for Advanced Study (KUIAS)			
Partner institution	Vidyasirimedhi Institute of Science and Technology (VISTEC), Thailand			
Location	Rayong, Thailand			
Functions	Research in materials science fields, and training of graduate students and early-career researchers for active roles in international academia			

Kyoto University Shanghai Lab

Established by	The Institute for Chemical Research			
Partner institution	Fudan University, China			
Location	Shanghai, China			
Functions	Promotion of cutting-edge chemical research, expansion of international collaboration and equipment sharing, and exchange of human resources with partner institutions			

Center for Advanced Genomic Field Science

Established by	The Primate Research Institute			
Partner institution	Makerere University, Uganda			
Location	Kampala, Uganda			
Functions	Advanced studies of genomic and physiological sciences and field works, and promotion of collaborative research with African, European, and US institutions			

iPS Cell Research Center at Gladstone Institutes

Established by	The Center for iPS Cell Research and Application (CiRA)		
Partner institution	Gladstone Institutes, USA		
Location	San Francisco, USA		
Functions	Advanced research on iPS cells, training of early-career researchers, and recruitment of international students		

Center for Integrated Biosystems

Established by	The Institute for Integrated Cell-Material Sciences (iCeMS), Kyoto University Institute for Advanced Study (KUIAS)			
Partner institution	Academia Sinica, Taiwan			
Location	Taipei, Taiwan			
Functions	Advanced research in the fields of biology and chemistry, expansion of collaboration with local institutes, and recruitment of international students			

Quantum Nano Medicine Research Center

Established by	The Institute for Integrated Cell-Material Sciences (iCeMS), Kyoto University Institute for Advanced Study (KUIAS)			
Partner institution	The University of California Los Angeles (UCLA), USA			
Location	Kyoto, Japan			
Functions	Quantum nano-medicine research with a focus on cancer treatment applications, development of new research fields, and expansion of collaboration with UCLA and industrial partners			

Laboratory for Green Porous Materials

Established by	The Institute for Integrated Cell-Material Sciences (iCeMS), Kyoto University Institute for Advanced Study (KUIAS)			
Partner institution	The Institute of Materials Research and Engineering (IMRE), Agency for Science Technology and Research (A*STAR), Singapore			
Location	Singapore			
Functions	Research on environmental catalysis using porous materials, the development of new fields of study that contribute to the environment, and the promotion of cutting-edge interdisciplinary research.			

Overseas Offices and Facilities

Kyoto University Overseas Offices

(As of May 1, 2021)

Name	Country/Region	City	Year established
Kyoto University European Center	Germany	Heidelberg	2014
Kyoto University ASEAN Center	Thailand	Bangkok	2014
Kyoto University North American Center (Kyoto University San Diego Liaison Office)	United States of America	Washington, DC (San Diego)	2018 (2017)
Kyoto University Africa Office	Ethiopia	Addis Ababa	2018

Departmental Overseas Offices and Facilities

Affiliation	Name	Country/Region	Country/Region City	
	Satellite Office at Chulalongkorn University	Thailand	Bangkok	2004
Graduate School of Science	Research Base for Biodiversity of African Tropical Forest	Gabon	Libreville	2009
Astronomical Observatory, Graduate School of Science	CHAIN Peru Station	Peru	Ica	2010
Graduate School of Medicine	Kyoto University Research Center San Diego	United States of America	San Diego	2019
	Kyoto University-Tsinghua University Cooperative Research and Education Center for Environmental Technology	China	Shenzhen	2005
Graduate School of Engineering	Global Center of Excellence Kyoto University -Institut Teknologi Bandung for GCOE Joint Research and Education Center	Indonesia	Bandung	2008
	Kyoto University-University of Malaya Overseas Base in Malaysia for Education and Research	Malaysia	Kuala Lumpur	2010
	Japanese Research-Team Laboratory, Kinabalu Park Headquarters	Malaysia	Kota Kinabalu	1995
	Khon Kaen Reseach Office of the Graduate School of Agriculture, Kyoto University	Thailand	Khon Kaen	1996
Graduate School of Agriculture	Japanese Research-Team Laboratory, Deramakot Forest Reserve	Malaysia	Sandakan	2003
	Kyoto University Research Office at Kasetsart University	Thailand	Bangkok	2014
	JASTIP Bioresource and Biodiversity Joint Laboratory	Indonesia	Bogor	2015
	Overseas Office of the Graduate School of Agriculture, Kyoto University at NTU	Taiwan	Taipei	2015
Graduate School of Agriculture/Graduate School of Global Environmental Studies	Kyoto University Satellite Office at IPB University (formerly Bogor Agricultural University)	Indonesia	Bogor	2015
	Laos Field Station	Laos	Vientiane	2002
Graduate School of Asian and	Makassar Field Station	Indonesia	Makassar	2003
African Area Studies/Center for	Myanmar Field Station	Myanmar	Yangon, Yezin	2003
Southeast Asian Studies	Cambodia Field Station	Cambodia	Phnom Penh	2010
	Pekanbaru Field station	Indonesia	Pekanbaru	2010
	Cameroon Field Station	Cameroon	Yaounde	2003
	Ethiopia Field Station	Ethiopia	Addis Ababa, Jinka	2003
Graduate School of Asian and	Nairobi Field Station	Kenya	Nairobi	2003
African Area Studies/Center for African Area Studies	Tanzania Field Station	Tanzania	Dar-es-Salaam	2003
	Zambia Field Station	Zambia	Lusaka	2003
	Namibia Field Station	Namibia	Windhoek	2008
	Niger Field Station	Niger	Niamey	2012

Affiliation	Name	Country/Region	City	Year established
	Hue Kyoto University GSGES Office	Viet Nam	Hue	2006
	Hanoi Kyoto University GSGES Office	Viet Nam	Hanoi	2008
Graduate School of Global Environmental Studies	Mahidol Kyoto University GSGES Office (Kyoto University On-Site Laboratory at Mahidol University for Educational and Research Collaboration in Environmental Studies)	Thailand	Bangkok	2016
Graduate School of Global Environmental Studies/Graduate School of Engineering	Danang Kyoto University GSGES Office	Viet Nam	Da Nang	2006
Institute for Chemical Research	Kyoto University Shanghai Lab	China	Shanghai	2019
	Thai Research Station Collaborative Research Laboratory	Thailand	Pathum Thani	2003
Institute of Advanced Energy	JASTIP Energy & Environment Joint Laboratory	Thailand	Pathum Thani	2016
	JASTIP Energy & Environment Joint Laboratory	Thailand	Bangkok	2016
	Equatorial Atmosphere Radar	Indonesia	Bukittinggi	2001
	RISH-RDUB Satellite Office	Indonesia	Bogor	2004
Research Institute for Sustainable	MHP Acacia Research Office	Indonesia	Muara Enim	2005
Humanosphere	ARN Joint Laboratory/JASTIP Bioresources & Biodiversity Joint Laboratory	Indonesia	Bogor	2016
Disaster Prevention Research	JASTIP Disaster Prevention Joint Laboratory	Malaysia	Kuala Lumpur	2016
Institute	JASTIP Disaster Prevention Joint Laboratory	Viet Nam	Ho Chi Minh	2016
Primate Research Institute	Research Project on Bonobos in the Luo Reserve	Democratic Republic of the Congo	Djolu	1973
	Kalinzu Forest Research Project by the Primate Research Institute	Uganda	Bushenyi	1997
	Center for Advanced Genomic Field Science	Uganda	Kampala	2019
	Bangkok Liaison Office	Thailand	Bangkok	1963
	Jakarta Liaison Office	Indonesia	Jakarta	1970
Center for Southeast Asian Studies	CSEAS Lima Office	Peru	Lima	2006
	JASTIP Headquarters	Thailand	Pathum Thani	2016
Center for iPS Cell Research and Application	iPS Cell Research Center at Gladstone Institutes	United States of America	San Francisco	2019
Center for Ecological Research	Field Station for Tropical Forest and Biodiversity Studies	Malaysia	Miri	1991
	Kyoto University African Ape Expedition	Tanzania	Kigoma	1965
	African Anthropological and Biological Field Research Center	Tanzania	Arusha	2006
	Ugalla Wildlife Research Station	Tanzania	Ugalla	2008
	Ghana Research Station	Ghana	Accra	2009
	Kuala Sungai Danum Research Station	Malaysia	Danum Valley	2010
Wildlife Research Center	Tanzania Research Station	Tanzania	Dar-es-Salaam	2014
	DR Congo Research Station	Democratic Republic of Congo	Mbali	2016
	Portugal Research Station	Portugal	Viana do Castelo	2016
	Kuieiras Research Station	Brazil	Estado de Amazonas	2018
Center for African Area Studies	Kyoto University Africa Office	Ethiopia	Addis Ababa	2018
	Smart Materials Research Center	Thailand	Rayong	2018
	Center for Integrated Biosystems	Taiwan	Taipei	2019
Institute for Advanced Study	iCeMS Taiwan Office	Taiwan	Taipei	2019
	Laboratory for Green Porous Materials	Singapore	Singapore	2020

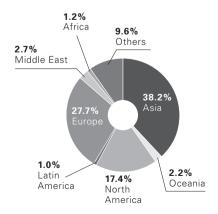
Researchers from Abroad

Academic year 2019 (Apr. 1-Mar. 31)

Country/Region	Number of researchers					
ASIA						
Bangladesh	4					
Bhutan	2					
Brunei	1					
Cambodia	2					
China	349					
India	48					
Indonesia	54					
Laos	6					
Malaysia	15					
Mongolia	1					
Myanmar	8					
Nepal	3					
Philippines	13					
Republic of Korea	188					
Singapore	19					
Taiwan	102					
Thailand	43					
Viet Nam	20					
OCEAN	IA					
Australia	44					
New Zealand	6					
NORTH AM	ERICA					
Canada	64					
United States of America	337					
LATIN AME	ERICA					
Argentina	4					
Brazil	6					
Chile	5					
Mexico	6					
Peru	1					
Uruguay	1					

Country/Region	Number of researchers				
EUROPE*					
Austria	20				
Belgium	8				
Croatia	5				
Czech Republic	4				
Denmark	8				
Estonia	1				
Finland	9				
France	132				
Germany	97				
Greece	3				
Hungary	43				
Iceland	2				
Ireland	1				
Italy	39				
Kazakhstan	1				
Latvia	1				
Lithuania	1				
Netherlands	32				
Norway	4				
Poland	14				
Portugal	4				
Russia	16				
Slovakia	1				
Slovenia	1				
Spain	31				
Sweden	13				
Switzerland	33				
United Kingdom	111				
Uzbekistan	1				
MIDDLE E	AST				
Afghanistan	4				
Iran	7				
Iraq	1				
Israel	30				
Jordan	2				
Saudi Arabia	3				
Turkey	11				
United Arab Emirates	5				

Country/Region	Number of researchers
AFRIC <i>A</i>	4
Cameroon	1
Egypt	18
Ethiopia	3
Ghana	1
Republic of South Africa	2
Tanzania	2
Uganda	1
OTHER	S
Others	220
Total	2,299



Total: 2,299 researchers

^{*}Including newly independent states.

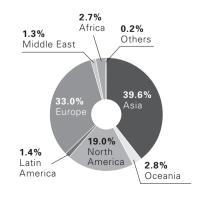
Researchers going Abroad

Academic year 2019 (Apr. 1-Mar. 31)

Country/Region	Number of researchers					
ASIA						
Bangladesh	11					
Bhutan	10					
Brunei	3					
Cambodia	18					
China	829					
Timor-Leste	4					
India	96					
Indonesia	235					
Laos	22					
Malaysia	132					
Maldives	1					
Mongolia	27					
Myanmar	69					
Nepal	10					
Pakistan	3					
Philippines	35					
Republic of Korea	370					
Singapore	129					
Sri Lanka	5					
Taiwan	457					
Thailand	300					
Viet Nam	127					
OCEAN	IA					
Australia	141					
Fiji	6					
Kiribati	3					
New Zealand	44					
Palau	3					
Papua New Guinea	2					
Solomon	4					
Vanuatu	1					
NORTH AM	ERICA					
Canada	196					
United States of America	1189					
LATIN AME	RICA					
Argentina	5					
Bolivia	2					
Brazil	20					
Chile	18					
Colombia	6					
Cuba	2					
Guatemala	2					
Jamaica	2					
Mexico	29					
Panama	9					
Peru	10					
EUROPI						
Austria	90					
Azerbaijan	2					

Country/Region	Number of researchers
Belgium	50
Bosnia and	30
Herzegovina	1
Bulgaria	3
Croatia	12
Cyprus	5
Czech Republic	59
Denmark	25
Estonia	8
Finland	38
France	442
Georgia	3
Germany	406
Greece	35
Hungary	26
Iceland	2
Ireland	20
Italy	196
Kazakhstan	8
Kyrgyz Republic	3
Latvia	2
Lithuania	1
Luxembourg	7
Malta	3
Netherlands	119
Norway	23
Poland	46
Portugal	46
Romania	5
Russia	43
Serbia	6
Slovakia	4
Slovenia	8
Spain	153
Sweden	46
Switzerland	145
Ukraine	6
United Kingdom	306
Uzbekistan	4
MIDDLE E	AST
Afghanistan	1
Iran	3
Israel	31
Jordan	11
Lebanon	2
Oman	1
Qatar	1
Saudi Arabia	5
Turkey	21
United Arab	
Emirates	17

Country/Region	Number of researchers					
AFRICA						
Algeria	1					
Benin	1					
Botswana	2					
Cameroon	13					
Democratic Republic of the Congo	5					
Djibouti	2					
Egypt	9					
Ethiopia	34					
Gabon	3					
Ghana	2					
Guinea	2					
Kenya	26					
Madagascar	16					
Malawi	4					
Mauritius	1					
Morocco	3					
Mozambique	2					
Namibia	2					
Niger	2					
Republic of South Africa	21					
Rwanda	1					
Senegal	3					
Tanzania	19					
Tunisia	5					
Uganda	10					
Comoros	1					
Zambia	10					
OTHER	S					
Others	14					
Total	7,301					



Total: 7,301 researchers

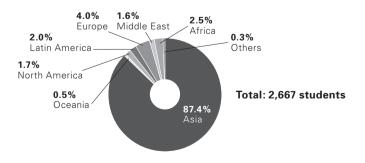
^{*}Including newly independent states.

Students from Abroad

Country/Replan Burdests Students Stu		Underg	raduates		Graduate	e students		Other*	
ASIGN	Country/Region	Under-	Non-regular		Doctoral	Professional		Non-regular	Total
Banghafesh 1 4 11 1 1 18 18 18 18		graduates	students		course	course	students	students	
Biturian	Bangladesh		1		11	1	1		18
Cambodis									
China 108 69	Brunei						1		1
India									
Indomesis			59						
Laos								l l	
Malaysia						/	4		
Myanmar						1	2		
Nepal		3	1	1	6	1			12
Pakistan	•	5				2		1	
Philippines									
Republic of Koree 53 2 37 73 6 3 2 176 75 176 176 177 178 17									
Singapore			2					2	
Sri Lanka			2			0	3	2	
Taivan 15 1 27 61 5 1 10 15 18 18 18 18 18 18 18 18 18 18 18 18 18			1				1		
Viet Nam				27		5		1	
Nustralia	Thailand	10	1	11	27	6	3		58
Australia	Viet Nam	4	1		19	1	2	2	39
Fiji					1				
New Zealand				3					
New Zealand				1	2		1		
Papus New Guinea									
Salomon									
Solomon				_	1				
Canada	Solomon			1					2
United States of America				NORTH AMER	ICA				
Argentine									
Argentine	United States of America	1	3			3	1	1	36
Belize	America	1	1		1	T			
Brazil					2				
Chile		4			8	1	1		
Costa Rica								1	
Ecuador									
Guatemala	Costa Rica			1	2				3
Haiti						1			
Jamaica				1					
Mexico 1 3 4 Paraguay 1 1 2 Peru 2 1 2 1 Uruguay 1 1 1 1 Venezuela 2 2 2 2 2 2 2 2 2 2 2 2 2 2 2 2 4 4 4 Azerbaijan 1 1 1 1 2 2 2 4 4 Azerbaijan 1 1 1 2 2 4 4 Belgium 2 2 2 4 4 Belgium 1 1 2 2 1 1 1 2 1 1 1 <td< td=""><td></td><td></td><td></td><td></td><td></td><td></td><td>1</td><td></td><td></td></td<>							1		
Paraguay									
Peru 2 1 2 1 6 Uruguay 1 2 2 2 EUROPE (Including newly independent states) Austria 2 2 4 Azerbaijan 1 1 2 2 Belgium 2 2 4 4 Bulgaria 1 1 1 2 2 Denmark 1 1 1 2 2 4 2 2 4 2 2			1	1	3	1			
Uruguay		2	'	1	2				
Venezuela Company Co		_			_				
Austria 2 2 4 Azerbaijan 1 1 2 2 Belgium 2 2 4 4 Bulgaria 1 1 1 2 Denmark 1 1 1 1 1 Estonia 3 3 3 3 3 3 3 3 3 1							2		
Azerbaijan 1 1 1 2 2 4 4 8 4 8 4 8 4 8 4 8 4 8 8 4 8 8 3 2 2 2 1 1 1 2 1			EUROPE (Inclu			tes)			
Belgium 2 2 4 Bulgaria 1 1 2 Denmark 1 1 2 Estonia 3 3 3 Finland 1 1 1 France 1 10 2 13 Georgia 1 1 1 1 Germany 6 3 1 10 2 2 Hungary 1 1 1 2 2 2 2 1					2				
Bulgaria 1 1 2 Denmark 1 3 3 Estonia 3 3 3 Finland 1 1 1 France 1 10 2 13 Georgia 1 0 2 13 Germany 6 3 1 10 Greece 2 2 2 2 Hungary 1 1 1 1 1 1 Iceland 1 1 2 1 5 5 Kazakhstan 1 1 2 1 5 5 Kyrgyz Republic 1 1 2 1 1 2 Luxembourg 2 2 2 2 2 Monaco 1 1 1 1 1 1			1						
Denmark 1 3 1 Estonia 3 3 3 Finland 1 1 1 France 1 10 2 13 Georgia 1 1 1 1 Germany 6 3 1 10 1 Greece 2 2 2 2 2 Hungary 1 1 1 1 1 1 1 1 1 1 1 1 1 1 1 1 1 1 1 5 5 1 1 1 1 2 1 1 1 2 1 1 1 2 1 1 2 1 1 2 1 1 1 2 1 1 2 1 1 2 1 1 1 2 1 1 1 2 1 1 1 2 <t< td=""><td></td><td></td><td></td><td></td><td>2</td><td></td><td>1</td><td></td><td></td></t<>					2		1		
Estonia 3 3 3 Finland 1 1 1 France 1 10 2 13 Georgia 1 1 1 1 Germany 6 3 1 10 Greece 2 2 2 2 Hungary 1 1 1 2 1 Iceland 1 1 2 1 5 5 Kazakhstan 1 1 2 1 5 5 Kyrgyz Republic 1 1 2 1 1 2 Lithuania 1 1 2 2 2 2 Monaco 1									
Finland 1 1 1 France 1 10 2 13 Georgia 1 1 1 1 Germany 6 3 1 10 Greece 2 2 2 2 Hungary 1 1 1 2 1 1 1 1 1 1 1 1 1 1 1 1 5 Kazakhstan 1 1 1 2 1 1 5 Kyrgyz Republic 1 1 2 1 1 2 1 1 2 1 1 2 1 1 2 1 1 2 1 1 2 1 1 2 1 1 2 1 1 2 1 1 2 1 1 2 1 1 2 1 1 2 1 1 2 1 1 2				1	3				
France 1 10 2 13 Georgia 1 1 1 1 Germany 6 3 1 10 Greece 2 2 2 2 Hungary 1 1 1 2 1 1 1 1 1 1 1 1 1 1 1 1 1 1 5 1 5 1 5 1 1 5 1 2 <									
Georgia 1 1 1 10 10 10 10 10 10 10 10 10 10 10 10 10 10 2 2 10 2 2 10 2 2 10 10 10 1 2 1 10 1 2 1 1 1 1<				1			2		
Greece 2 2 Hungary 1 1 1 Iceland 1 1 1 1 Italy 1 1 2 1 5 Kazakhstan 1 1 2 1 5 Kyrgyz Republic 1 1 1 1 2 Lithuania 1 1 1 2 2 2 2 Monaco 1 1 1 1 1 1 1 1 1 1 1 1 1 1 1 1 1 2 1 1 1 2 1 1 1 2 1 1 2 1 1 2 2 2 2 2 2 2 2 3 2 1 1 1 1 1 1 1 1 1 1 1 1 1 1 2 2 2									
Hungary 1 1 1 2 Iceland 1 1 1 1 1 1 1 1 5 1 5 Kazakhstan 1 1 2 1 5 5 Kyrgyz Republic 1 1 1 2 1 1 2 1 1 2 1 1 2 1 1 2 1 1 2 2 2 2 2 2 3 2 3 3 4 1 1 1 1 1 1 1 1 1 1 1 1 1 1 2 2 2 2 2 2 2 2 2 2 2 2 3 1 1 1 1 1 1 1 1 1 1 1 1 1 2 2 2 2 2 2 2 2 2 2				6			1		
Iceland 1 1 1 1 1 1 5 5 Kazakhstan 1 1 2 1 5 5 Kyrgyz Republic 1 2 1 5 1 1 1 1 1 1 1 1 1 1 1 1 2 1 1 2 1 1 2 1 1 2 1 1 1 1 1 1 2 2 1 <td< td=""><td></td><td></td><td></td><td></td><td></td><td></td><td></td><td></td><td></td></td<>									
Italy 1 1 2 1 5 Kazakhstan 1 1 2 1 5 Kyrgyz Republic 1 1 1 1 Lithuania 1 1 1 2 Luxembourg 2 2 2 Monaco 1 1 1 1				1	1	1			
Kazakhstan 1 1 2 1 5 Kyrgyz Republic 1 1 1 1 Lithuania 1 1 2 1 2 Luxembourg 2 2 2 2 Monaco 1 1 1 1 1		1		1	2	1	1		
Kyrgyz Republic 1 1 Lithuania 1 1 2 Luxembourg 2 2 2 Monaco 1 1 1						1			
Lithuania 1 1 2 Luxembourg 2 2 2 Monaco 1 1 1									
Luxembourg 2 2 Monaco 1 1								1	
Monaco 1 1 1									
Netherlands 1 1 1 3								1	
		1		1	1				

	Underg	raduates		Graduate	e students		Other*	
Country/Region	Under- graduates	Non-regular students	Master's course	Doctoral course	Professional course	Non-regular students	Non-regular students	Total
Poland				1				1
Portugal				3				3
Romania				1			1	2
Russia			1	3		3	1	8
Spain		1	4	2		1	1	9
Sweden		1						1
Switzerland				2		1		3
Tajikistan				1				1
Ukraine	1		1	1				3
United Kingdom				5			1	6
Uzbekistan		2			2			4
			MIDDLE EAS	Т				
Afghanistan				2	1			3
Bahrain				1			1	2
Iran	1		3	8		1	1	14
Iraq			1	1	1			3
Israel	1			2			1	4
Jordan			1					1
Kuwait			'	1				1
Lebanon				1				1
Oman			1	2				3
Palestine			'	3				3
Syrian Arab Republic		1	1	3		1		3
Turkey		1	1	4	1	ı		6
Turkey			AFRICA	4				
Benin	1	1	AFRICA	2				2
Botswana				1				1
Cameroon				2				2
				1				1
Democratic Republic of the Congo Egypt	1		2	12		1	3	19
						ı	3	
Ethiopia				5				5
Guinea			4	2		4	4	2
Kenya			1	3		1	1	6
Liberia				1				1
Malawi				2				2
Mali				1				1
Morocco			1	1	1			3
Mozambique			2					2
Nigeria			1	3		1		5
Republic of South Africa			2	1				3
Rwanda							1	1
Somalia							1	1
Sudan			1	4	1			6
Tanzania						1		1
Tunisia					1			1
Uganda			1	1				2
Zimbabwe				1				1
OTHERS								
Others		3		1			3	7
Total	234	80	871	1,171	129	124	58	2,667

^{*}Research centers and other academic facilities

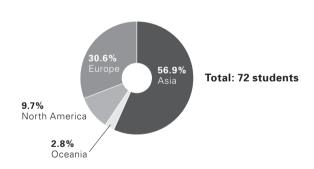


Students going Abroad

Academic year 2020 (Apr. 1-Mar. 31)

Country/Region	Under- graduates	Master's course	Doctoral course	Professional course	Non-regular students	Total
	ASIA			<u>'</u>		
China		9				9
Indonesia		13	1			14
Malaysia		1	1			2
Republic of Korea	2		1			3
Singapore	1	1				2
Taiwan		1	2	2		5
Thailand	1	4				5
Viet Nam		1				1
	OCEANIA					
Fiji	1					1
Papua New Guinea		1				1
	NORTH AMER	CA				
Canada	1		3			4
United States of America			2	1		3
EUROPE (Inclu	iding newly inc	dependent sta	tes)			
Belgium				1		1
Czech Republic			1			1
France		2	3			5
Germany		7	4			11
Ireland	1					1
Malta	1					1
United Kingdom	2					2
Total	10	40	18	4	0	72

The number decreased significantly in the 2020 academic year due to impediments on international travel caused by the novel coronavirus pandemic.



KYOTO UNIVERSITY

www.kyoto-u.ac.jp/en

CONTACT

International Affairs Division

Address: Yoshida-honmachi, Sakyo-ku, Kyoto 606-8501

Email: ipromo@mail2.adm.kyoto-u.ac.jp

www.oc.kyoto-u.ac.jp/en

International Education and Student Mobility Division

Address: Yoshida-honmachi, Sakyo-ku, Kyoto 606-8501

Email: studyku@mail2.adm.kyoto-u.ac.jp www.kyoto-u.ac.jp/en/education-campus