KYOTO UNIVERSITY

FACTS AND FIGURES 2016-2017



CONTENTS

- 01 Chronological Table
- 03 Management Structure
- 04 Staff and Students
- 05 Finance
- 06 Industry-Academia Collaboration
- 07 University Facilities
- 09 Academic Exchange Memoranda
- 13 Researchers from Abroad
- 14 Researchers going Abroad
- 15 Students from Abroad
- 17 Students going Abroad
- 19 Kyoto University International Symposia

CHRONOLOGICAL TABLE

1897 Founded as Kyoto Imperial University.

	rounded as Kyoto imperial offiversity.	1007	Timate research institute established.
	College of Science and Engineering established.	1969	Data Processing Center established.
1899	Colleges of Law and Medicine established. University Library and University Hospital	1971	Radioisotope Research Center established.
	established.	1972	Research Center for Sports Science established.
1906	College of Letters established.	1975	College of Medical Technology established.
1914	College of Science and Engineering divided into College of Science and College of Engineering.	1976	Plasma Physics Laboratory and Radiation Biology Center established.
1919	Colleges reorganized into five faculties under the new University Ordinance. Faculty of Economics established.	1977	Environment Preservation Center and Center for Archaeological Operations established.
1923	Faculty of Agriculture established.	1978	Educational Center for Information Processing established.
1926	Institute for Chemical Research established.	1980	Research Center for Biomedical Engineering
1939	Institute for Research in Humanities established.		established.
1941	Chest Disease Research Institute and Institute	1981	Radio Atmospheric Science Center established.
	of Atomic Energy established.	1986	Center for African Area Studies established.
1944	Wood Research Institute established.	1988	Center for Molecular Biology and Genetics established.
1946	Research Institute for Food Science established.	1000	Center for Student Exchange established.
		1990	
1947	Renamed Kyoto University.		Contor for Cladent Exchange Cotabilonica.
1947 1949	Reorganized on four-year schooling basis (with the exception of six years for medicine) under the new education system. Faculty of Education	1991	Graduate School of Human and Environmental Studies and Center for Ecological Research established.
	Reorganized on four-year schooling basis (with the exception of six years for medicine) under		Graduate School of Human and Environmental Studies and Center for Ecological Research established. College of Liberal Arts and Sciences reorganized and renamed Faculty of Integrated Human
	Reorganized on four-year schooling basis (with the exception of six years for medicine) under the new education system. Faculty of Education established. Branch School established for general education of freshmen and sophomores. Disaster Prevention Research Institute	1991 1992	Graduate School of Human and Environmental Studies and Center for Ecological Research established. College of Liberal Arts and Sciences reorganized and renamed Faculty of Integrated Human Studies.
1949	Reorganized on four-year schooling basis (with the exception of six years for medicine) under the new education system. Faculty of Education established. Branch School established for general education of freshmen and sophomores. Disaster Prevention Research Institute established.	1991	Graduate School of Human and Environmental Studies and Center for Ecological Research established. College of Liberal Arts and Sciences reorganized and renamed Faculty of Integrated Human Studies.
1949	Reorganized on four-year schooling basis (with the exception of six years for medicine) under the new education system. Faculty of Education established. Branch School established for general education of freshmen and sophomores. Disaster Prevention Research Institute	1991 1992 1994	Graduate School of Human and Environmental Studies and Center for Ecological Research established. College of Liberal Arts and Sciences reorganized and renamed Faculty of Integrated Human Studies. Research Center for Higher Education
1949	Reorganized on four-year schooling basis (with the exception of six years for medicine) under the new education system. Faculty of Education established. Branch School established for general education of freshmen and sophomores. Disaster Prevention Research Institute established. Graduate courses under the new system opened. Yukawa Institute for Theoretical Physics	1991 1992 1994 1995	Graduate School of Human and Environmental Studies and Center for Ecological Research established. College of Liberal Arts and Sciences reorganized and renamed Faculty of Integrated Human Studies. Research Center for Higher Education established. Venture Business Laboratory established. Graduate School of Energy Science established. Institute of Atomic Energy and Plasma Physics Laboratory merged into Institute of Advance
1949 1951 1953	Reorganized on four-year schooling basis (with the exception of six years for medicine) under the new education system. Faculty of Education established. Branch School established for general education of freshmen and sophomores. Disaster Prevention Research Institute established. Graduate courses under the new system opened. Yukawa Institute for Theoretical Physics established. Branch School renamed College of Liberal Arts	1991 1992 1994 1995	Graduate School of Human and Environmental Studies and Center for Ecological Research established. College of Liberal Arts and Sciences reorganized and renamed Faculty of Integrated Human Studies. Research Center for Higher Education established. Venture Business Laboratory established. Graduate School of Energy Science established. Institute of Atomic Energy and Plasma Physics
1949 1951 1953	Reorganized on four-year schooling basis (with the exception of six years for medicine) under the new education system. Faculty of Education established. Branch School established for general education of freshmen and sophomores. Disaster Prevention Research Institute established. Graduate courses under the new system opened. Yukawa Institute for Theoretical Physics established. Branch School renamed College of Liberal Arts and Sciences.	1991 1992 1994 1995	Graduate School of Human and Environmental Studies and Center for Ecological Research established. College of Liberal Arts and Sciences reorganized and renamed Faculty of Integrated Human Studies. Research Center for Higher Education established. Venture Business Laboratory established. Graduate School of Energy Science established. Institute of Atomic Energy and Plasma Physics Laboratory merged into Institute of Advance Energy. Student Counseling Center was established. The Kyoto University Museum established.
1949 1951 1953 1954 1956	Reorganized on four-year schooling basis (with the exception of six years for medicine) under the new education system. Faculty of Education established. Branch School established for general education of freshmen and sophomores. Disaster Prevention Research Institute established. Graduate courses under the new system opened. Yukawa Institute for Theoretical Physics established. Branch School renamed College of Liberal Arts and Sciences. Institute for Virus Research established.	1991 1992 1994 1995 1996	Graduate School of Human and Environmental Studies and Center for Ecological Research established. College of Liberal Arts and Sciences reorganized and renamed Faculty of Integrated Human Studies. Research Center for Higher Education established. Venture Business Laboratory established. Graduate School of Energy Science established. Institute of Atomic Energy and Plasma Physics Laboratory merged into Institute of Advance Energy. Student Counseling Center was established. The Kyoto University Museum established. Educational Center for Information Processing
1949 1951 1953 1954 1956 1960	Reorganized on four-year schooling basis (with the exception of six years for medicine) under the new education system. Faculty of Education established. Branch School established for general education of freshmen and sophomores. Disaster Prevention Research Institute established. Graduate courses under the new system opened. Yukawa Institute for Theoretical Physics established. Branch School renamed College of Liberal Arts and Sciences. Institute for Virus Research established. Faculty of Pharmaceutical Sciences established.	1991 1992 1994 1995 1996	Graduate School of Human and Environmental Studies and Center for Ecological Research established. College of Liberal Arts and Sciences reorganized and renamed Faculty of Integrated Human Studies. Research Center for Higher Education established. Venture Business Laboratory established. Graduate School of Energy Science established. Institute of Atomic Energy and Plasma Physics Laboratory merged into Institute of Advance Energy. Student Counseling Center was established. The Kyoto University Museum established.

1967 Primate Research Institute established.

established. Chest Disease Research Institute

reorganized and renamed Institute for Frontier

Medical Sciences.

1966 Center for Student Health established.

- 1999 Graduate School of Biostudies and Counseling Center established.
- 2000 Radio Atmospheric Science Center reorganized and renamed Radio Science Center for Space and Atmosphere. University Archives established.
- 2001 International Innovation Center established.
- 2002 Center for Data Collection and Analysis established. Graduate School of Global Environmental Studies established. Center for Data Processing and Center for Information and Multimedia Studies reorganized and renamed Academic Center for Computing and Multimedia Studies. Research Center for Low Temperature and Materials Sciences and Fukui Institute for Fundamental Chemistry established.
- 2003 Seto Marine Biological Laboratory, University Forest, Subtropical Plant Institute and Fisheries Research Station merged into Field Science Education and Research Center. Research Center for Higher Education reorganized and renamed Center for the Promotion of Excellence in Higher Education. Institute for the Promotion of Excellence in Higher Education and Law School established. College of Medical Technology merged into Graduate School of Medicine.

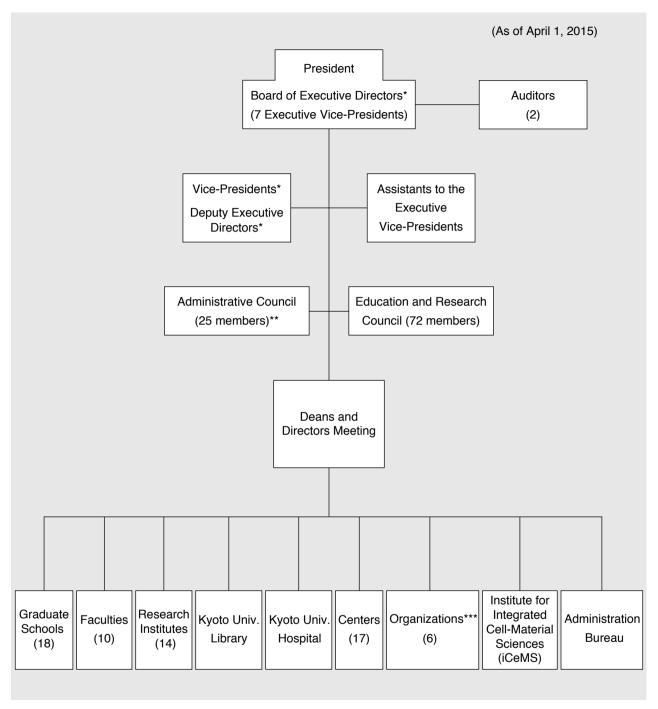
2004 Kvoto University incorporated in accordance with the National University Corporation

Wood Research Institute and Radio Science Center for Space and Atmosphere unified as Research Institute for Sustainable Humanosphere. Center for Southeast Asian Studies given institute status.

- The Organization for the Promotion of International Relations, Environment, Safety, and Health Organization, International Innovation Organization, Institute for Information Management and Communication, and Library Network established. Center for Student Exchange reorganized and renamed The International Center.
- 2006 School of Government established. Graduate School of Management established. Center for Integrated Area Studies established. Institute of Sustainability Science established. Center for Women Researchers established.

- 2007 Kokoro Research Center established. International Innovation Organization reorganized and renamed Kyoto University Office of Society-Academia Collaboration for Innovation. International Innovation Center reorganized and renamed Innovative Collaboration Center, Institute for Integrated Cell-Material Sciences established.
- 2008 Wildlife Research Center established. Center for Archaeological Operations reorganized and renamed Center for Cultural Heritage Studies.
- 2009 Young Researcher Development Center established.
- 2010 Center for the Promotion of Interdisciplinary Education and Research established. Center for iPS Cell Research and Application established.
- 2012 Young Researcher Development Center renamed the Hakubi Center for Advanced Research.
- 2013 Graduate School of Advanced Integrated Studies in Human Survivability established. Institute for Liberal Arts and Sciences established.
- 2014 The Center for Women Researchers and the Gender Equality Promotion Office merged to form the Gender Equality Promotion Center.
- 2015 Research Coordination Alliance established.

MANAGEMENT STRUCTURE



^{*} Each of the (Executive) Vice-Presidents and Deputy Executive Directors is in charge of a different area of university affairs.

^{** 25} members, 12 of whom are Kyoto University faculty and staff.

^{***} Including the Organization for the Promotion of International Relations.

STAFF AND STUDENTS

University Staff

(As of May 1, 2015)

Position	Num	Total	
Position	Permanent	Fixed Term	IOIAI
President	1		1
Executive Directors	7		7
Auditors	2		2
Professors	1,032	57	1,089
Associate Professors	769	171	940
Senior Lecturers	157	58	215
Assistant Professors	831	380	1,211
Researchers (Non-teaching)		550	550
Research Associates	3		3
Non-teaching Staff	2,633	371	3,004
Specialist Staff	10	66	76
Total	5,445	1,653	7,098

Enrollment

(As of May 1 of each year)

		,	, ,
Year	Undergraduate	Graduate	Total
2015	13,569	9,216	22,785
2014	13,580	9,226	22,806
2013	13,585	9,323	22,908
2012	13,551	9,244	22,795
2011	13,537	9,282	22,819

Number of Graduates

Academic Year	Undergraduate	Graduate Master's Course Doctoral Course		Total	
(Apr. 1–Mar. 31)	Undergraduate				
2014	2,885	2,218	723	5,826	
2013	2,891	2,215	674	5,780	
2012	2,901	2,134	735	5,770	
2011	2,893	2,171	780	5,844	
2010	2,842	2,188	688	5,718	

Number of Degrees Conferred

Academic Year	Master's Degree	Doctoral Degree			
(Apr. 1–Mar. 31)	iviasiei s Degree	New System			
2014	2,218	837			
2013	2,215	745			
2012	2,134	822			
2011	2,171	891			
2010	2,188	776			

Number of Professional Degrees Conferred

Academic Year (Apr. 1–Mar. 31)	Law School	School of Public Health	School of Government	School of Management	Total
2014	148	28	47	85	308
2013	153	26	41	90	310
2012	160	28	38	79	305
2011	164	28	38	83	313
2010	202	28	50	66	346

FINANCE

Financial Statement

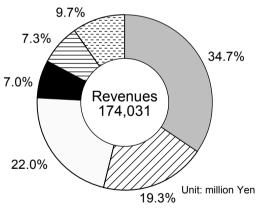
* Calculations based on the exchange rate as of March 31, 2015 (US\$1=¥120.17).

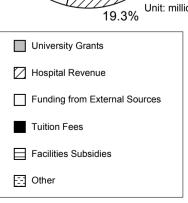
Revenues in Fiscal Year 2014 (Apr.1-Mar. 31)

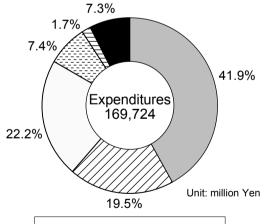
Million Yen	Million US \$
60,330	502.04
12,701	105.69
12,163	101.21
33,542	279.12
38,415	319.67
16,880	140.47
174,031	1448.21
	60,330 12,701 12,163 33,542 38,415 16,880

Expenditures in Fiscal Year 2014 (Apr.1-Mar. 31)

Category	Million Yen	Million US \$
Instruction and Research Costs	71,142	592.01
Hospital Expenditures	33,166	275.99
Facilities Maintenance Costs	12,621	105.03
Costs Incurred by Projects with Industries	37,504	312.09
Repayment of Long-Term Loans	2,913	24.24
Other	12,378	103.00
Total	169,724	1412.37









INDUSTRY-ACADEMIA COLLABORATION

Invention Disclosure

Fiscal Year (Apr. 1–Mar. 31)	Number of Invention Disclosure Forms Submitted
2014	412
2013	393
2012	443
2011	412
2010	396
2009	405

Patent Application and Acquisition

A second blancourse, second se							
Figural Voor	DOMESTIC		FOREIGN				
Fiscal Year (Apr. 1–Mar. 31)	Number of Patent Applications	Number of Patents Issued	Number of Patent Applications ¹	Number of Patents Issued ²			
2014	313 (222)	161 (127)	340(229)	179 (113)			
2013	290 (202)	156 (108)	331 (215)	101 (63)			
2012	273 (187)	132 (98)	313 (192)	75 (43)			
2011	237 (174)	109 (80)	298 (196)	79 (23)			
2010	230 (169)	68 (38)	261 (150)	41 (25)			
2009	231 (166)	45 (21)	224 (107)	37 (17)			

Number of Current Patents (As of March 31, 2015)

Domestic	International
754 (494)	487 (283)

Development and Use of Intellectual Property

Fiscal Year	PATE	ENTS	COPYR	RIGHTS1	RESEARCH	MATERIALS	TOTAL
(Apr. 1–Mar. 31)	Number of Licenses ²	Revenue (thousand yen)	Number of Licenses ²	Revenue (thousand yen)	Number of Licenses ²	Revenue (thousand yen)	Revenue (thousand yen)
2014	158	357,570	25	8,599	57	16,157	382,326
2013	139	310,530	22	4,515	56	11,901	326,946
2012	115	191,144	16	9,965	32	53,217	254,326
2011	101	184,594	14	4,172	25	18,801	207,567
2010	59	154,575	6	2,182	28	15,865	172,622
2009	58	65,432	8	3,675	46	23,917	93,024

Databases, computer programs, and digital contents (except research papers, books, and reports)

² Including assignments

Collaborative Research

Fiscal Year (Apr. 1–Mar. 31)	Number of Cases	Revenue (thousand yen)
2014	1010	7,966,350
2013	1008	6,817,133
2012	933	6,649,823
2011	844	5,782,291
2010	861	6,231,529
2009	813	5,613,524

Sponsored Research

Fiscal Year (Apr. 1–Mar. 31)	Number of Cases	Revenue (thousand yen)
2014	925	19,979,788
2013	903	16,465,535
2012	826	14,574,873
2011	847	12,718,523
2010	780	11,626,147
2009	728	14,137,356

The Number of joint applications or co-owned patents is shown in brackets.

1 Applications under the Patent Cooperation Treaty etc. count as one, regardless of the number of designated countries.

2 The number of patents issued count as one for each country.

UNIVERSITY FACILITIES

Library Collection

As of March 31, 2015

	Number of Books			Number of Magazines and Periodicals		
	Japanese	International	Total	Japanese	International	Total
Main University Library	658,372	264,972	923,344	14,412	9,833	24,245
Other University Libraries	2,945,101	2,992,582	5,937,683	48,715	47,769	96,484
Combined Total	3,603,473	3,257,554	6,861,027	63,127	57,602	120,729

Kyoto University Hospital

	Fiscal Year (Apr. 1–Mar. 31)	Number of Beds	Number of Inpatients	Number of Outpatients
Ky	oto University Hospital	1,121	347,016	692,490

Number of Visitors to the Kyoto University Museum

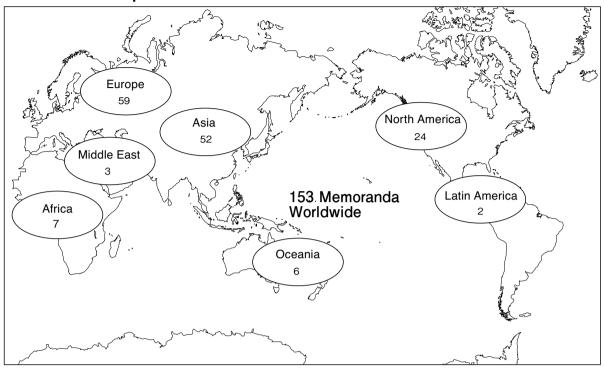
Fiscal Year (Apr. 1–Mar. 31)	Individuals	Groups	Paying Visitors	Non-Paying Visitors	Total
2014	12,633	879	13,512	28,566	42,078
2013	14,210	1,256	15,466	27,968	43,434
2012	18,439	1,218	19,657	36,106	55,763
2011	14,400	1,036	15,436	26,829	42,265
2010	20,840	1,030	21,870	30,358	52,228
2009	13,843	916	14,759	20,243	35,002

Number of Visitors to the Seto Marine Biological Laboratory Aquarium

Fiscal Year (Apr. 1–Mar. 31)	Individuals	Groups	Paying Visitors	Non-Paying Visitors	Total
2014	60,773	2,601	63,374	7,044	70,418
2013	37,451	2,153	39,604	5,106	44,710
2012	59,084	2,658	61,742	7,315	69,057
2011	54,806	2,696	57,502	6,656	64,158
2010	54,608	2,942	57,550	7,076	64,626
2009	52,483	2,621	55,104	7,581	62,685

ACADEMIC EXCHANGE MEMORANDA

Distribution Map of Partner Universities and Consortia



As of January 1, 2016

Country/Region	Institution	Year of Conclusion	*
	ASIA		
Bhutan	Royal University of Bhutan	2013	
Brunei	Universiti Brunei Darussalam	2014	*
	Northwest University	1980	
	Wuhan University	1980	*
	Peking University	1983	*
	Tsinghua University	1998	*
	Fudan University	2002	*
China	Zhejiang University	2003	*
	The University of Science and Technology of China	2005	*
	Hong Kong University of Science and Technology	2005	*
	Nanjing University	2006	*
	Shanghai Jiao Tong University	2008	*
	Xi'an Jiaotong University	2008	*
India	Banaras Hindu University	2015	*
India	Indian Institute of Technology Bombay (IITB)	2015	
	Institut Teknologi Bandung	2006	
	University of Indonesia	2008	*
ladanasia	Gadjah Mada University	2012	
Indonesia	Bogor Agricultural University	2013	
	Hasanuddin University	2014	
	Indonesian Institute of Sciences (LIPI)	2014	

Country/Region	Institution	Year of Conclusion	*
	Kyungpook National University	1984	*
	Seoul National University	1991	*
	Yonsei University	1998	*
Korea	Korea University	2002	*
	Korea Advanced Institute of Science and Technology	2005	
	Pohang University of Science and Technology	2007	*
	Konkuk University	2012	
Laos	National University of Laos	2002	
Malaysia	University of Malaya	2008	*
	Mandalay Technological University	2013	
Myanmar	Yangon Technological University	2013	
	University of Yangon	2015	
Nepal	Tribhuvan University	2015	
Singapore	National University of Singapore	1999	*
Siriyapore	Nanyang Technological University	2013	*
Toiwon	National Taiwan University	2005	*
Taiwan	National Tsing Hua University	2006	*
	Kasetsart University	1984	*
	Chulalongkorn University	2005	*
Thailand	Thammasat University	2005	*
	Mahidol University	2014	
	Chiang Mai University	2014	*
	Vietnam National University, Hanoi	2007	*
\ Cat Name	Hue University	2007	
Viet Nam	Hanoi University of Technology	2009	
	University of Danang	2014	
	NORTH AMERICA		
	University of Toronto	1991	*
	La Conference des Recteurs et des Principaux des Universites du Quebec	1994	*
Canada	University of Waterloo	2003	*
Callaua	McGill University	2014	*
	The University of British Columbia	2014	*
	Concordia University	2014	*
	Wayne State University	1985	
	Stanford University	1989	
	University of California	1990	
	Polytechnic University	1990	
	Brown University	1992	
	George Washington University	1998	*
	Tufts University	1998	
	University of Pennsylvania	1999	*
LICA	University of Hawai'i	2003	*
USA	University of Michigan	2003	
	The University of Washington	2011	*
	University of California, Davis	2011	
	The Board of Trustees of the University of Illinois	2012	
	University of California, San Diego	2014	[
	Olin College of Engineering	2014	
	The University of Notre Dame Du Lac	2014	
	University of California Berkeley	2015	İ
	Massachusetts Institute of Technology	2015	t

Country/Region	Institution	Year of Conclusion	*
	LATIN AMERICA		
Brazil	Universidade de São Paulo	2014	*
Mexico	University of Guadalajara	1983	*
	EUROPE		
Austria	University of Wien	1993	*
Belgium	University Catholique de Louvain	1997	*
Czech	Charles University	1990	
Finland	University of Helsinki	2011	*
	Universite de Paris 7	1979	
	Université de Strasbourg	1991	*
	Le Consortium des Universites de Grenoble	2000	*
	École Normale Supérieure	2009	*
France	Centre national de la recherche scientifique	2013	
	Université de Bordeaux	2014	*
	ITER International Fusion Energy Organization	2014	
	Agroplis International	2014	
	École des hautes études en sciences sociales	2015	
	Free University of Berlin	1984	*
	Ludwig Maximilians University of Munich	1989	*
	Rhenish Friedrich Wilhelm University of Bonn	1990	*
	Rupert Charles University of Heidelberg	1990	*
0	Humboldt University of Berlin	1998	*
Germany	Technische Universität München	2006	*
	University of Göttingen	2011	*
	Karlsruhe Institute of Technology	2011	*
	The University of Cologne	2013	
	Rwth Aachen University	2014	*
Irolond	University College Dublin, UCD National University of Ireland	2014	*
Ireland	University of Dublin, Trinity College Dublin	2014	*
	University of Siena	1989	
Italy	University of Bologna	1995	
Italy	Politecnico di Milano	2014	*
	Università Ca' Foscari Venezia	2015	*
	Leiden University	1997	*
Netherlands	University of Utrecht	1997	*
	University of Groningen	2013	*
Norway	Norwegian University of Science and Technology	2014	*
Poland	Jagiellonian University	2013	
Dunnin	Lomonosov Moscow State University	1987	
Russia	Saint-Petersburg State University	2013	
Spain	Universidad de Barcelona	2014	*
	Uppsala University	1997	*
Cwodon	Stockholm University	1997	*
Sweden	KTH Royal Institute of Technology	2005	*
	Lund University	2014	L
	Swiss Federal Institute of Technology Zurich	1989	
Cwitzorland	University of Lausanne	1997	*
Switzerland	University of Zurich	2013	*
	Ecole Polytechnique Fédérale de Lausanne (EPFL)	2015	*

Country/Region	Institution	Year of Conclusion	*
	The University of Sussex	1989	*
	The University of Oxford	1991	
	The University of Cambridge	1997	
	University of Nottingham	1999	
	The University of Edinburgh	2005	*
1.112	The University of Sheffield	2006	*
UK	The University of Manchester	2006	*
	The University of Bristol	2011	*
	Institute of Education University of London	2011	
	The University of Glasgow	2013	*
	King's College London (KCL)	2014	*
	University of Birmingham	2015	*
LH	The National Technical University of Ukraine "Kyiv Polytechnic Institute"	2013	
Ukraine	Taras Shevchenko National University of Kyiv	2014	
	OCEÁNIA		
	The University of Queensland	1981	*
	The University of Melbourne	1997	*
Australia	The University of New South Wales	1998	*
	The University of Sydney	1999	*
	The Australian National University	2008	*
New Zealand	The University of Auckland	1997	*
	MIDDLE EAST		
Israel	Tel Aviv University	1999	*
Saudi Arabia	King Abdulaziz University (KAU)	2014	
Turkey	Koç University	2011	*
	AFRICA		
Botswana	The University of Botswana	2012	
	The Egyptian Academy of Science, Research and Technology	2010	
Egypt	Egypt-Japan University of Science and Technology	2012	
Guinea	University of Conakry	2013	
Sudan	University of Khartoum	2001	
Uganda	Makerere University	2015	
Congo	University of Kinshasa	2015	
	Others		
	United Nations University	2005	
	ASEAN University Network (AUN)	2009	
	Japan International Cooperation Agency	2010	
	ASEAN+3 University Network (ASEAN+3 UNet)	2012	

★ Student Exchange Agreement also concluded.

Universities with Student Exchange Agreement Only:

The University of Hong Kong (2007)

The Chinese University of Hong Kong (2007)

Fondation Nationale des Sciences Politiques [Sciences Po] (2009)

Newcastle University (2011)

University of Southampton (2012)

University of Wisconsin-Madison (2013)

Nankai University (2014)

Many of Kyoto University's individual faculties, graduate schools, institutes, and centers also have direct cooperation and exchange agreements with a broad range of institutions abroad. Details are available online at: www.oc.kyoto-u.ac.jp/agreement/en/list/#bureau-1

RESEARCHERS FROM ABROAD

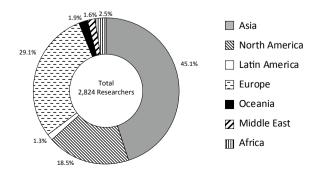
Country/Region	Number of Researchers
ASIA	
Bangladesh	12
Bhutan	7
Cambodia	20
China	334
India	81
Indonesia	78
Korea	177
Laos	23
Malaysia	44
Mongolia	5
Myanmar	29
Nepal	7
North Korea	1
Pakistan	9
Philippine	21
Singapore	32
Sri Lanka	4
Taiwan	226
Thailand	82
Timor-Leste	1
Viet Nam	82
NORTH AMERIC	A
Canada	71
USA	451
LATIN AMERICA	\
Argentine	3
Brazil	11
Chili	5
Colombia	2
Cuba	1
Mexico	8
Peru	4
Venezuela	2

Country/Region	Number of Researchers
EUROPE	Researchers
Austria	9
Belgium	16
Bulgaria	2
Czech	14
Denmark	6
Estonia	1
Finland	11
France	164
Germany	163
Greece	5
Hungary	10
Iceland	2
Ireland	7
Italy	55
Luxembourg	2
Macedonia	1
Netherlands	17
Norway	6
Poland	23
Portugal	6
Romania	4
Russia	25
Serbia	3
Slovakia	2
Slovenia	7
Spain	23
Sweden	19
Switzerland	38
UK	168
Ukraine	8
Uzbekistan	1
Others (European Region)	3

Fiscal Year 2014 (April 1-March 31)

Country/Region	Number of Researchers		
OCEANIA			
Australia	41		
New Zealand	12		
MIDDLE EAST			
Iran	7		
Israel	25		
Jordan	1		
Lebanon	2		
Saudi Arabia	2		
Turkey	8		
AFRICA			
Algeria	1		
Burundi	3		
Republic of Congo	4		
Egypt	31		
Ethiopia	6		
Ghana	2		
Kenya	2		
Libya	1		
Madagascar	2		
Nigeria	1		
South Africa	7		
Sudan	1		
Tanzania	1		
Tunisia	1		
Zimbabwe	2		
OTHERS			
Others	7		
Total	2,824		

Asia	45.1%
North America	18.5%
Latin America	1.3%
Europe	29.1%
Oceania	1.9%
Middle East	1.6%
Africa	2.5%

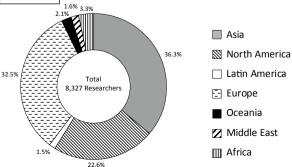


RESEARCHERS GOING ABROAD

Country/Region	Number of
	Researchers
ASIA	
Bangladesh	29
Bhutan	35
Brunei	1
Cambodia	41
China	597
India	117
Indonesia	279
Korea	481
Laos	25
Malaysia	192
Mongolia	5
Myanmar	91
Nepal	22
Pakistan	2
Philippine	64
Singapore	147
Sri Lanka	12
Taiwan	319
Thailand	353
Viet Nam	211
Others (Asian Region)	1
NORTH AMERIC	A
Canada	228
USA	1,655
LATIN AMERICA	\
Argentine	11
Bolivia	3
Brazil	36
Chili	14
Colombia	4
Costa Rica	1
Cuba	1
Dominica	2
Jamaica	1
Mexico	31
Panama	1
Peru	12
The Bahamas	1
Uruguay	2
Others (Latin American Region)	2

Country/Region	Number of
, ,	Researchers
EUROPE	
Austria	103
Belgium	70
Bosnia and Herzegovina	1
Bulgaria	8
Croatia	6
Cyprus	4
Czech	41
Denmark	51
Estonia	12
Finland	56
France	508
Georgia	2
Germany	434
Greece	31
Hungary	35
Iceland	12
Ireland	17
Italy	229
Kazakhstan	9
Luxembourg	5
Malta	2
Netherlands	126
Norway	18
Poland	34
Portugal	43
Romania	3
Russia	66
Serbia	5
Slovakia	6
Slovenia	16
Spain	157
Sweden	128
Switzerland	146
Tajikistan	4
UK	313
Ukraine	1
Uzbekistan	5

Asia	36.3%
North America	22.6%
Latin America	1.5%
Europe	32.5%
Oceania	2.1%
Middle East	1.6%
Africa	3.3%



Fiscal Year 2014 (April 1-March 31)

Fiscal Year 2014 (April 1	-March 31)					
Country/Region	Number of Researchers					
OCEANIA						
Australia	135					
Fiji	3					
Micronesia	1					
New Zealand	20					
Palau	6					
Papua New Guinea	2					
Solomon Islands	3					
the Marshall Islands	1					
Tonga	1					
Vanuatu	1					
Others (Oceanian Region)	5					
MIDDLE EAST						
Bahrain	2					
Iran	8					
Iraq						
Israel	9					
Jordan	6					
Qatar	9					
Saudi Arabia	7					
Turkey	86					
United Arab Emirates	9					
AFRICA						
Botswana	3					
Burkina Faso	2					
Burundi	1					
Cameroon	42					
Congo, DR	8					
Egypt	17					
Ethiopia	16					
Gabon	10					
Ghana	15					
Guinea	2					
Kenya	25					
Madagascar	7					
Malawi	1					
Mauritania	1					
Morocco	10					
Namibia	6					
Republic of Congo	3					
Rwanda	2					
South Africa	29					
Sudan	3					
Tanzania	43					
Tunisia	2					
Uganda	20					
Zambia	4					
OTHERS						
Others	4					
Total	8,327					
	U,UL1					

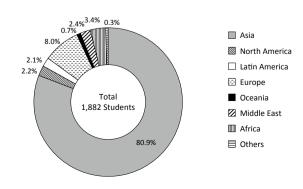
STUDENTS FROM ABROAD

As of May 1, 2015

	Lindorar	raduata		Craduata	Ctudonto		AS OI I	May 1, 2015	
	Undergr	aduate		Graduate Students Research			Research		
Country/Region	Under- graduates	Auditors	Master's Course	Doctoral Course	Professional Course	Auditors	Students	Total	
Described as la	ASIA								
Bangladesh			6	5	1		3	15	
Brunei					4		1	1	
Cambodia	110	24	4	3	1	40	00	8	
China India	110	21	280	294 20	45 1	13	66	829	
Indonesia	13	6	21 21	42	3	1 4	5 3	31 92	
Laos	13	0	1	1	3	4	3	2	
Malaysia	2		4	24	2		9	41	
Mongolia	3		1	4	1		1	10	
Myanmar			3	12			5	20	
Nepal			2	6	1		1	10	
Pakistan			1	3				4	
Philippines			3	4	2	1	5	15	
Republic of Korea	66	9	32	77	15	10	22	231	
Singapore	1	5					1	7	
Sri Lanka			1	1			1	3	
Taiwan	3	3	27	42	8	1	13	97	
Thailand	3	2	11_	24	3	6	2	51	
Viet Nam	6	4	5 NODTU	31	1	3	5	55	
Onwards		4		AMERICA			4	4.4	
Canada USA		5	<u>4</u> 8	5 12	1		1 2	14 28	
USA		5		MERICA	I			20	
Argentine	1		LATINA	AWERICA			1	2	
Bolivia	I						1	1	
Brazil	3		1	4		1	2	11	
Chile				2		•	1	3	
Colombia				1				1	
Ecuador							1	1	
El Salvador			1					1	
Grenada							1	1	
Mexico		2		2		1	3	8	
Paraguay			1	2				3	
Peru			2	4			2	8	
A tui -		4	EUI	ROPE		4	3	7	
Austria Azerbaijan		1	2	2		1	3	7 3	
Belarus			1	1	1		1	4	
Belgium			I	1	1		<u>'</u>	1	
Bulgaria	1			4			1	6	
Croatia			1	1				2	
Estonia			1	-				1	
Finland	1	3		2				6	
France		8	1	11	1	6		27	
Georgia			1	1				2	
Germany		7	2	4	1	4	2	20	
Greece							1	1	
Hungary			1	3			2	6	
Ireland				1			1	2 8	
Italy Kazakhstan	1		1	1		3	3	<u>გ</u>	
Kazakristan Kyrgyz							1	1	
Lithuania			1	1			1	<u> </u>	
Montenegro			I	<u>'</u>			1	2 1	
Netherlands		2				3	1	6	
Norway							1	1	
Poland				1				1	
Portugal				1			1	2	
Romania				1			2	3	
Russia			1	2				3	
Slovenia	1					1		2 5	
Spain		1	1	2			1	5	

	Undergr	aduate		Graduate	Students		5 .	
Country/Region	Under- graduates	Auditors	Master's Course	Doctoral Course	Professional Course	Auditors	Research Students	Total
Sweden		3		1				4
Switzerland			1	1		3		5
Tajikistan					1			1
Turkmenistan					1			1
UK		6	2	2			1	11
Ukraine			1	1			'	2
Uzbekistan			1	<u> </u>				2
OZDERISIAN				ANIA				
Australia	1	2	OCL	2				5
Fiji	1						1	1
New Zealand		1	2	2			2	7
New Zealand		1						
A fack a winter				E EAST	1		4	
Afghanistan			2		1		1	4
Iran			1	9		4	5	15
Israel				1_		1		2
Kuwait				1				1
Lebanon			3					3
Oman				2				2
Palestine			1	1			1	3
Syria				5				5
Turkey		1	1	4			3	9
Yemen				1				1
			AFI	RICA				
Benin			1					1
Botswana							1	1
Cameroon				1				1
Congo, DR			1	3			1	5
Egypt	3		3	8		1	1	16
Ethiopia			1				-	1
Gabon				1				1
Guinea			1					1
Kenya	2		5	3				10
Libya			0	4	1			5
Madagascar				1				1
Morocco				I	1			1
Mozambique			1	1				2
Nigeria			1	2	1			3
South Africa			2	1	1		1	4
Sudan					1		1	3
				1	1		1	3
Swaziland			4	1	1			2
Tanzania			1					1
Tunisia				1				1
Uganda			1		1		1	3
Zimbabwe				1				1
			Otl	hers				
Others		4				1		5
Total	223	100	467	730	97	65	200	1,882

Asia	80.9%
North America	2.2%
Latin America	2.1%
Europe	8.0%
Oceania	0.7%
Middle East	2.4%
Africa	3.4%
Others	0.3%



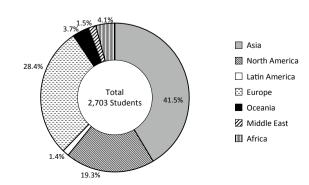
STUDENTS GOING ABROAD

Fiscal Year 2014 (April 1-March 31)

		Т	1	Т		ear 2014 (April	1 111011011011
Region	Under- graduates	Research Students	Master's Course	Professional Course	Special Research Students	Doctoral Course	Total
			ASIA				
Bangladesh	1		7			12	20
Bhutan	13		2			5	20
Brunei			1			1	2
Cambodia	2	1	6			13	22
China	37	1	80			104	222
Hong Kong	10		6	1		2	19
India	7	2	6			24	39
Indonesia	11	3	40	1		62	117
Korea	25		32			57	114
Laos	15		4			10	29
Malaysia	9		31			31	71
Mongolia						3	3
Myanmar			6			6	12
Nepal			8			8	16
Pakistan						2	2
Philippines	5		13	2		20	40
Singapore	4		13			13	30
Sri Lanka			2			1	3
Taiwan	15	1	30			37	83
Thailand	44	1	42			50	137
Timor-Leste			1				1
Viet Nam	35		38			48	121
	1		NORTH AMER	RICA			
Canada	14		25			32	71
USA	89		144	1		217	451
.			LATIN AMER	CA		. 1	
Bahamas						1	1
Brazil			3			7	10
Chile						1	1_
Costa Rica						1	1
Dominican			1				1
Mexico	4		12			8	20
Panama	1		4				1
Peru			1 EUROPE			1	2
Austria	3		EUROPE			19	26
Azerbaijan	3		<u>4</u> 1			19	1
Belarus	+		ı			1	1
Belgium	3		1			4	8
Bulgaria	3		ı			3	3
Cyprus						1	1
Czech			4			9	13
Denmark	+		1			9	10
Estonia			2			1	3
Finland	2		3			3	8
France	37	1	22			66	126
Georgia	- 37	- 1	1			1	2
Germany	26	1	38			66	131
Greece		•	1			30	1
Hungary			6			6	12
Ireland	1		4			3	8
Iceland	† '		т.			1	1
Italy	2	1	10			15	28
Kazakhstan		•	10			4	4
Kosovo			1				1
Malta						2	2
Netherlands	8		7			16	31
Norway			2			3	5
Poland	1		4			6	11
Portugal	† '		3			11	14
Romania						1	1
Russia	2		4			13	19
Spain			8		1	23	32
	1		0		<u> </u>	20	- JZ

Region	Under- graduates	Research Students	Master's Course	Professional Course	Special Research Students	Doctoral Course	Total
Sweden	5	1	3			9	18
Switzerland	8		13			18	39
UK	85		59			61	205
Uzbekistan			1			2	3
			OCEANIA				
Australia	41		21			20	82
Fiji		1	1			2	4
New Caledonia	1					1	2
New Zealand	5		6			1	12
Tonga						1	1
			MIDDLE EA	ST			
Afghanistan		1	2				3
Iran		'				4	4
Israel	1					1	4 2 5
Jordan						5	5
Palestine				1		•	1
Qatar						1	1
Saudi Arabia			1			1	2
Turkey	3		7			9	19
United Arab Emirates	3		2			1	3
Officed Arab Effiliates			AFRICA			I	<u> </u>
Botswana			AFRICA			2	2
Burkina Faso			1			2	3
Cameroon	1		2			13	16
Congo, DR	I		3			9	12
Congo, DR	1		<u> </u>			1	12
Egypt	I					2	2 2
Ethiopia						2	1
Gabon			1			4	2
Ghana			1	4		1	
Kenya			1	1		9	11
Madagascar			1			1	2
Malawi						1	1
Mali						1	1
Morocco			1				1
Mozambique			1				1
Namibia			2			2	4
Rwanda			1			2	3
Senegal						3	3
South Africa						3	3
Swaziland						1	1
Tanzania	3		6			18	27
Tunisia						1	1
Uganda			2	1		6	9
Zambia			1			3	4
Total	576	15	821	8	1	1,282	2,703

41.5%
19.3%
1.4%
28.4%
3.7%
1.5%
4.1%



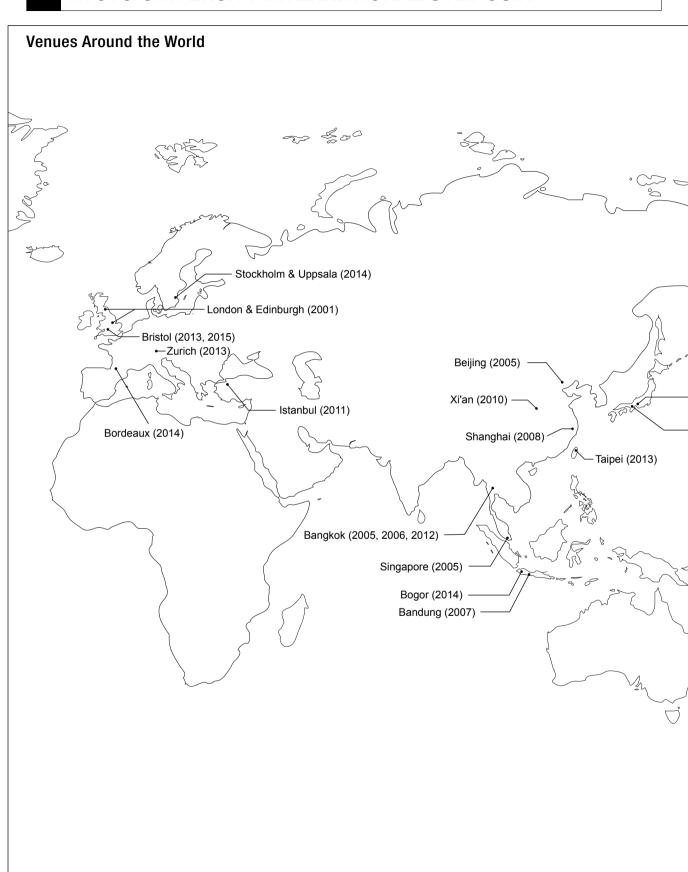
KYOTO UNIVERSITY INTERNATIONAL SYMPOSIA (Since 2001)

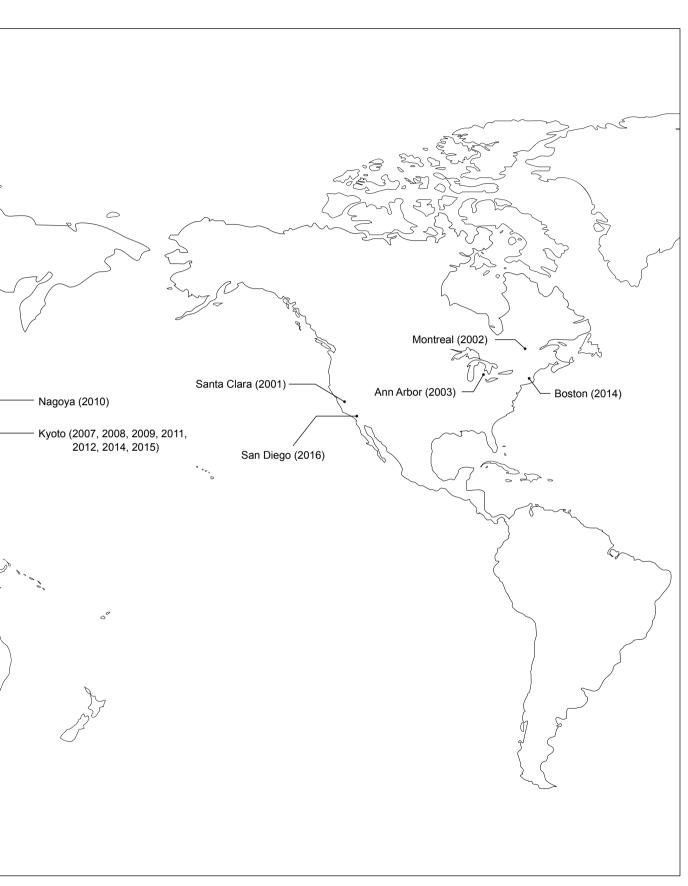
As of March 31, 2016

Voor	Data	Place	Thoma	As of March 31, 2016 Co-Organizers
Year	Date	1 1000	Theme	Co-Organizers
2016	Mar. 14–15	San Diego, CA, USA	The 2 nd UC San Diego-Kyoto University Joint Symposium	University of California, San Diego
2015	Dec. 8–9	Kyoto, Japan	Grand Challenges Symposium	University College London, Osaka Univ., Tohoku Univ., Tokyo Institute of Technology
2015	Nov.5–6	Bristol, UK	The 1 st Bristol-Heidelberg-Kyoto Joint Symposium	University of Bristol Heidelberg University
2015	May. 22–23	Kyoto, Japan	The 2 nd Kyoto-Bordeaux Symposium	University of Bordeaux
2015	Mar.11–13	Kyoto, Japan	The 1 st Kyoto University-UC San Diego Joint Symposium	University of California, San Diego
2014	Sep. 11–12	Stockholm & Uppsala, Sweden	The 1 st Sweden-Kyoto Symposium	Stockholm Univ., Uppsala Univ., KTH Royal Institute of Technology, & Karolinska Institutet
2014	Sep. 1–2	Kyoto, Japan	The 2 nd Kyoto Univ. & National Taiwan Univ. (NTU) Symposium	NTU
2014	Aug. 18–21	Bogor, Indonesia	Diversity and Conservation of Asian Primates	Bogor Agricultural University
2014	May 5–6	Bordeaux, France	The 1 st Bordeaux-Kyoto Symposium	University of Bordeaux
2014	Mar. 21	Boston, MA, USA	Risk, Perception and response Conference	Harvard University
2014	Jan. 9–10	Kyoto, Japan	The 2 nd Kyoto-Bristol Symposium	University of Bristol
2013	Dec. 19–20	Taipei, Taiwan	The 1 st National Taiwan Univ. (NTU) & Kyoto Univ. Symposium	NTU
2013	Nov. 21–22	Zurich, Switzerland	The 1 st Swiss-Kyoto Symposium	ETHZ, UZH, & EPFL
2013	Jan. 10–11	Bristol, UK	The 1st Bristol-Kyoto Symposium	University of Bristol
2012	Jul. 27	Kyoto, Japan	Health Concerns in the Wake of Tohoku Triple Disaster	Harvard University
2012	May 24–25	Bangkok, Thailand	Partnering Asian Academics toward Human Security Development	ASEAN University Network
2011	Dec. 15–16	Kyoto, Japan	The Culture of Chinese Characters	AEARU
2011	Sep. 7–9	Istanbul, Turkey	Innovative and Sustainable Development	Koç University
2010	Sep. 19–20	Nagoya, Japan	Biodiversity, Zoos and Aquariums: The Message from Animals	Port of Nagoya Public Aquarium & Nagoya Higashiyama Zoo

Year	Date	Place	Theme	Co-Organizers
2010	Jun. 24–27	Xi'an, China	International Conference on High Resolution Digitization of Asian World Heritage	Xi'an Jiaotong University
2009	Dec. 11–13	Kyoto, Japan	New Horizons of Academic Visual- Media Practices	
2008	Dec. 5–6	Kyoto, Japan	Transforming Racial Images: Analyses of Representations	
2008	Oct. 9–11	Shanghai, China	Frontier Bioscience in Modern Medicine	Fudan University
2007	Jul. 26–28	Bandung, Indonesia	Active Geosphere Science	Bandung Institute of Technology
2007	Jun. 22–23	Kyoto, Japan	Integrating Global Environmental Studies towards Human Security	
2006	Nov. 23–25	Bangkok, Thailand	Towards Harmonious Coexistence within Human and Ecological Community on This Planet	
2005	Nov. 23–24	Bangkok, Thailand	Coexistence with Nature in a "Globalizing" World-Field Science Perspectives	Chulalongkorn Univ., Thammasat Univ., & Kasetsart Univ.
2005	Oct. 8–10	Beijing, China	Plant Sciences in Japan and China-from Genomics to Breeding	Chinese Academy of Agricultural Sciences
2005	Jan. 27–29	Singapore	Regulation of Cell Fate and Cell Function	The National University of Singapore
2003	Dec. 6–7	Ann Arbor, MI, USA	Self, Cognition, and Emotion	The University of Michigan
2002	Sep. 3–4	Montreal, Canada	Post-Petrofuels in the 21 st Century-Prospects in the Future of Biomass Energy	
2001	Nov. 28–30	London & Edinburgh, UK	The Changes in the Japanese Economy Facing the New Century	The Univ. of London & Univ. of Edinburgh
2001	Jan. 13	Santa Clara, CA, USA	Network and Media Computing	

KYOTO UNIVERSITY INTERNATIONAL SYMPOSIA





KYOTO UNIVERSITY

CONTACT

For Researchers

International Affairs Division

Yoshida-Honmachi, Sakyo-ku, Kyoto 606-8501

Tel: +81-75-753-2047

E-mail: ipromo[at]mail2.adm.kyoto-u.ac.jp

URL: www.kyoto-u.ac.jp/en www.oc.kyoto-u.ac.jp/en/

For Students

International Student Mobility Division

Yoshida-Honmachi, Sakyo-ku, Kyoto 606-8501

Tel: +81-75-753-2543

E-mail: ryugak78[at]mail.adm.kyoto-u.ac.jp

URL: www.kyoto-u.ac.jp/en