Campuses

Kyoto University comprises three campuses (Yoshida, Uji, and Katsura) and a number of research facilities located throughout Japan.

www.kyoto-u.ac.jp/en/about/profile/campus





Yoshida Campus

The oldest of Kyoto University's three main campuses, Yoshida Campus is conveniently located in an urban environment thirty minutes by bus to the north-east of Kyoto Station. The university is continually updating and expanding the facilities at Yoshida Campus, which is divided into seven sections: the Main Campus, North Campus, West Campus, Yoshida-South Campus, Faculty of Medicine Campus, Faculty of Pharmaceutical Sciences Campus, and University Hospital Campus.



Katsura Campus

Katsura Campus, which opened in 2003, is located nine kilometers southwest of Yoshida Campus, and comprises three clusters of buildings overlooking Kyoto City. Conceived as a "Techno-Science Hill" for graduate studies in engineering, the campus is a locus where technology, regional culture, and nature are combined in new ways to provide inspiration for academic minds.



Uji Campus

Located approximately twelve kilometers to the south of Yoshida Campus, Uji Campus is home to a number of state-of-the-art research institutes and centers including many large- scale testing facilities devoted to laboratory work in the natural sciences and energy-related fields.

Access

Kyoto University is located in Kyoto City in central Honshu, the largest of Japan's four main islands. The city has a population of approximately 1.5 million residents.

www.kyoto-u.ac.jp/en/access

Access to Kyoto Station from Kansai International Airport

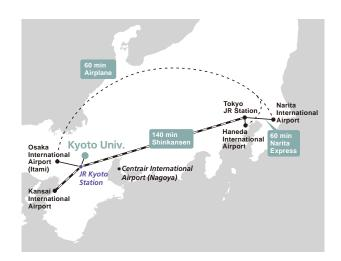
1) JR Airport Express Train "Haruka"



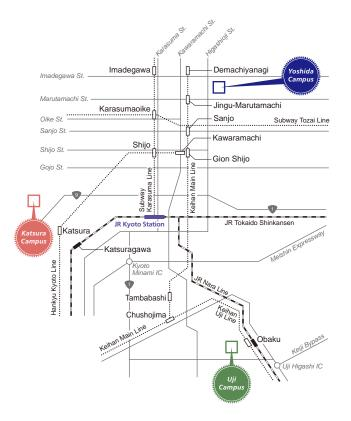
2) Airport Limousine Bus



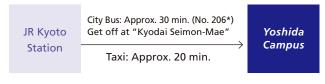
Other methods include shared shuttle taxis (fare required) that take each passenger directly to their desired destination.



Transportation to Campuses

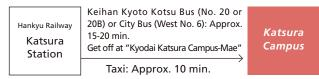


Yoshida Campus



*Bound for Kitaoji Bus Terminal via Higashiyama Street.

Katsura Campus



Uji Campus

