KYOTO UNIVERSITY

FACTS AND FIGURES 2016-2017

2nd Edition



CONTENTS

- 01 Chronological Table
- 03 Management Structure
- 04 Staff and Students
- 05 Finance
- 06 Industry-Academia Collaboration
- 07 University Facilities
- 09 Academic Exchange Memoranda
- 13 Researchers from Abroad
- 14 Researchers going Abroad
- 15 Students from Abroad
- 17 Students going Abroad
- 19 Kyoto University International Symposia

CHRONOLOGICAL TABLE

1897 Founded as Kyoto Imperial University.

1001	i odilaca as rejoto imperial offiversity.		
	College of Science and Engineering established.	1969	Data Processing Center established.
1899	Colleges of Law and Medicine established. University Library and University Hospital	1971	Radioisotope Research Center established.
	established.	1972	Research Center for Sports Science established.
1906	College of Letters established.	1975	College of Medical Technology established.
1914	College of Science and Engineering divided into College of Science and College of Engineering.	1976	Plasma Physics Laboratory and Radiation Biology Center established.
1919	Colleges reorganized into five faculties under the new University Ordinance. Faculty of Economics established.	1977	Environment Preservation Center and Center for Archaeological Operations established.
1923	Faculty of Agriculture established.	1978	Educational Center for Information Processing established.
1926	Institute for Chemical Research established.	1980	Research Center for Biomedical Engineering established.
1939	Institute for Research in Humanities established.	1981	Radio Atmospheric Science Center established.
1941	Chest Disease Research Institute and Institute of Atomic Energy established.	1986	Center for African Area Studies established.
1944	Wood Research Institute established.	1988	
1946	Research Institute for Food Science established.	1000	established.
1947	Renamed Kyoto University.	1990	Center for Student Exchange established.
1949	Reorganized on four-year schooling basis (with the exception of six years for medicine) under the new education system. Faculty of Education	1991	Graduate School of Human and Environmental Studies and Center for Ecological Research established.
4054	established. Branch School established for general education of freshmen and sophomores.	1992	College of Liberal Arts and Sciences reorganized and renamed Faculty of Integrated Human Studies.
1951	Disaster Prevention Research Institute established.	1994	Research Center for Higher Education established.
1953	Graduate courses under the new system opened. Yukawa Institute for Theoretical Physics established.	1995	Venture Business Laboratory established.
1954	Branch School renamed College of Liberal Arts and Sciences.	1996	Graduate School of Energy Science established. Institute of Atomic Energy and Plasma Physics Laboratory merged into Institute of Advance
1956	Institute for Virus Research established.		Energy. Student Counseling Center established.
1960	Faculty of Pharmaceutical Sciences established.	1997	The Kyoto University Museum established. Educational Center for Information Processing
1962	Institute of Economic Research established.		reorganized and renamed Center for Information and Multimedia Studies.
1963	Research Institute for Mathematical Sciences and Research Reactor Institute established.	1998	Graduate School of Asian and African Area Studies and Graduate School of Informatics
1965	Center for Southeast Asian Studies established.		established. Chest Disease Research Institute
1966	Center for Student Health established.		reorganized and renamed Institute for Frontier

Medical Sciences.

1967 Primate Research Institute established.

1966 Center for Student Health established.

- 1999 Graduate School of Biostudies and Counseling Center established.
- 2000 Radio Atmospheric Science Center reorganized and renamed Radio Science Center for Space and Atmosphere. University Archives established.
- 2001 International Innovation Center established.
- 2002 Center for Data Collection and Analysis established. Graduate School of Global Environmental Studies established. Center for Data Processing and Center for Information and Multimedia Studies reorganized and renamed Academic Center for Computing and Multimedia Studies. Research Center for Low Temperature and Materials Sciences and Fukui Institute for Fundamental Chemistry established.
- 2003 Seto Marine Biological Laboratory, University Forest, Subtropical Plant Institute and Fisheries Research Station merged into Field Science Education and Research Center, Research Center for Higher Education reorganized and renamed Center for the Promotion of Excellence in Higher Education. Institute for the Promotion of Excellence in Higher Education and Law School established. College of Medical Technology merged into Graduate School of Medicine.

2004 Kyoto University incorporated in accordance with the National University Corporation

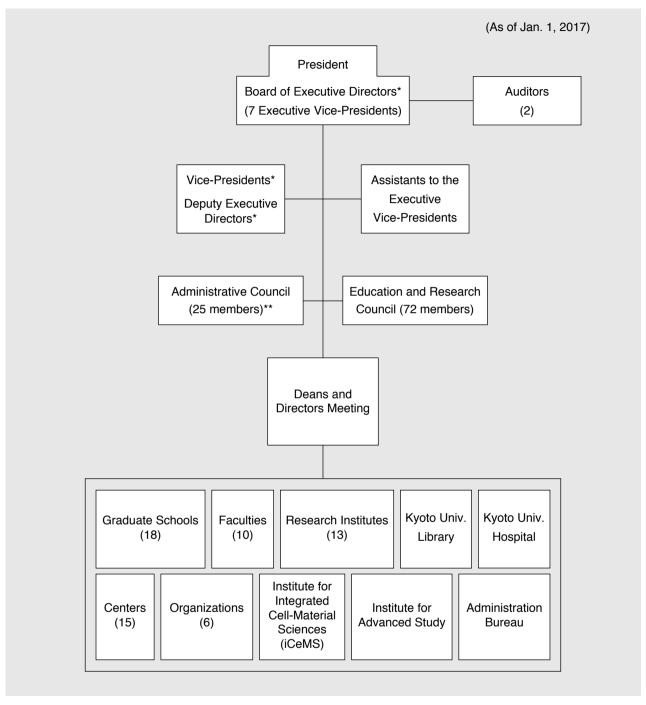
Wood Research Institute and Radio Science Center for Space and Atmosphere unified as Research Institute for Sustainable Humanosphere. Center for Southeast Asian Studies given institute status.

- 2005 The Organization for the Promotion of International Relations, Environment, Safety, and Health Organization, International Innovation Organization, Institute for Information Management and Communication, and Library Network established. Center for Student Exchange reorganized and renamed The International Center.
- School of Government established. Graduate School of Management established. Center for Integrated Area Studies established. Institute of Sustainability Science established. Center for Women Researchers established.

- 2007 Kokoro Research Center established. International Innovation Organization reorganized and renamed Kyoto University Office of Society-Academia Collaboration for Innovation. International Innovation Center reorganized and renamed Innovative Collaboration Center. Institute for Integrated Cell-Material Sciences established.
- 2008 Wildlife Research Center established. Center for Archaeological Operations reorganized and renamed Center for Cultural Heritage Studies.
- 2009 Young Researcher Development Center established.
- 2010 Center for the Promotion of Interdisciplinary Education and Research established. Center for iPS Cell Research and Application established.
- 2012 Young Researcher Development Center renamed the Hakubi Center for Advanced Research.
- 2013 Graduate School of Advanced Integrated Studies in Human Survivability established. Institute for Liberal Arts and Sciences established.
- 2014 The Center for Women Researchers and the Gender Equality Promotion Office merged to form the Gender Equality Promotion Center.
- 2015 Research Coordination Alliance established.
- 2016 International Strategy Office established. Institute for Advanced Study established. Institute for Frontier Medical Sciences and Institute for Virus Research unified as the Institute for Frontier Life and Medical Sciences.

(As of Jan. 1, 2017)

MANAGEMENT STRUCTURE



- * Each of the (Executive) Vice-Presidents and Deputy Executive Directors is in charge of a different area of university affairs.
- ** 25 members, 12 of whom are Kyoto University faculty and staff.

STAFF AND STUDENTS

University Staff

(As of May 1, 2016)

Position		Num	ber		Total	
Position	Permanent		Fixed Term		Total	
President	1				1	
Executive Directors	7				7	
Auditors	2				2	
Professors	1,017	(22)	61	(5)	1,078	(27)
Associate Professors	794	(55)	155	(18)	949	(73)
Senior Lecturers	156	(13)	64	(19)	220	(32)
Assistant Professors	788	(24)	360	(46)	1,148	(70)
Research Associates	2				2	
Researchers(Non-teaching)			530		530	
Non-teaching Staff	2,730	(11)	431	(126)	3,161	(137)
Specialist Staff	8		68	1	76]
Total	5,505	(125)	1,669	(214)	7,174	(339)

Number of international faculty and staff shown in parenthesis.

Enrollment

(As of May 1 of each year)

Year	Undergraduate	Graduate	Total
2016	13,511	9,351	22,862
2015	13,569	9,216	22,785
2014	13,580	9,226	22,806
2013	13,585	9,323	22,908
2012	13,551	9,244	22,795

Number of Graduates

Academic Year	Undergraduate	Grad	Total	
(Apr. 1–Mar. 31)	Undergraduate	Master's Course	Doctoral Course	Iolai
2015	2,931	2,149	718	5,798
2014	2,885	2,218	723	5,826
2013	2,891	2,215	674	5,780
2012	2,901	2,134	735	5,770
2011	2,893	2,171	780	5,844

Number of Degrees Conferred

Academic Year (Apr. 1–Mar. 31)	Master's Degree	Doctoral Degree
2015	2,149	803
2014	2,218	837
2013	2,215	745
2012	2,134	822
2011	2,171	891

Number of Professional Degrees Conferred

Academic Year (Apr. 1–Mar. 31)	Law School	School of Public Health	School of Government	School of Management	Total
2015	139	34	36	86	295
2014	148	28	47	85	308
2013	153	26	41	90	310
2012	160	28	38	79	305
2011	164	28	38	83	313

FINANCE

Financial Statement

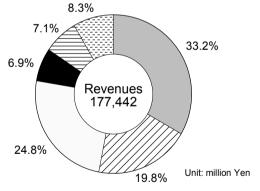
* Calculations based on the exchange rate as of March 31, 2016 (US\$1=¥112.68).


Revenues in Academic Year 2015 (Apr.1-Mar. 31)

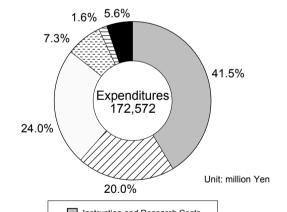
Neverides in Academic	Apiri manon	
Category	Million Yen	Million US \$
University Grants	58,836	522.15
Facilities Subsidies	12,663	311.66
Tuition Fees	12,215	389.82
Hospital Revenue	35,118	108.40
Funding from External Sources	43,925	112.38
Other	14,685	130.32
Total	177,442	1,574.74


Expenditures in Academic Year 2015 (Apr.1-Mar. 31)

Category	Million Yen	Million US \$	
Instruction and Research Costs	71,658	635.94	
Hospital Expenditures	34,554	306.66	
Facilities Maintenance Costs	12,661	367.49	
Costs Incurred by Projects with Industries	41,409	112.36	
Repayment of Long-Term Loans	2,709	24.04	
Other	9,581	85.03	
Total	172,572	1,531.52	









INDUSTRY-ACADEMIA COLLABORATION

Invention Disclosure

Academic Year (Apr. 1–Mar. 31)	Number of Invention Disclosure Forms Submitted
2015	439
2014	412
2013	393
2012	443
2011	412
2010	396
2009	405

Patent Application and Acquisition

Academic Year (Apr. 1–Mar. 31)	DOME	ESTIC	FORI	EIGN
	Number of Patent Applications	Number of Patents Issued	Number of Patent Applications ¹	Number of Patents Issued ²
2015	315 (227)	161 (120)	360 (260)	184 (126)
2014	313 (222)	161 (127)	340 (229)	179 (113)
2013	290 (202)	156 (108)	331 (215)	101 (63)
2012	273 (187)	132 (98)	313 (192)	75 (43)
2011	237 (174)	109 (80)	298 (196)	79 (23)
2010	230 (169)	68 (38)	261 (150)	41 (25)
2009	231 (166)	45 (21)	224 (107)	37 (17)

Number of Current Patents (As of March 31, 2016)

DOMESTIC	FOREIGN
865 (570)	606 (372)

Development and Use of Intellectual Property

Academic Year	PATI	ENTS	COPYRIGHTS ¹		RESEARCH MATERIALS		TOTAL
(Apr. 1–Mar. 31)	Number of Licenses ²	Revenue (thousand yen)	Number of Licenses ²	Revenue (thousand yen)	Number of Licenses ²	Revenue (thousand yen)	Revenue (thousand yen)
2015	144	371,154	11	2,780	53	14,768	388,702
2014	158	357,570	25	8,599	57	16,157	382,326
2013	139	310,530	22	4,515	56	11,901	326,946
2012	115	191,144	16	9,965	32	53,217	254,326
2011	101	184,594	14	4,172	25	18,801	207,567
2010	59	154,575	6	2,182	28	15,865	172,622
2009	58	65,432	8	3,675	46	23,917	93,024

¹ Databases, computer programs, and digital contents (except research papers, books, and reports)

Collaborative Research

Academic Year (Apr. 1–Mar. 31)	Number of Cases	Revenue (thousand yen)
2015	1,115	7,831,464
2014	1,010	7,966,350
2013	1,008	6,817,133
2012	933	6,649,823
2011	844	5,782,291
2010	861	6,231,529
2009	813	5,613,524

Sponsored Research

Academic Year (Apr. 1–Mar. 31)	Number of Cases	Revenue (thousand yen)
2015	1,007	24,296,814
2014	925	19,979,788
2013	903	16,465,535
2012	826	14,574,873
2011	847	12,718,523
2010	780	11,626,147
2009	728	14,137,356

Number of joint applications or co-owned patents shown in parenthesis.

1 Applications under the Patent Cooperation Treaty etc. count as one, regardless of the number of designated countries.

2 The number of patents issued count as one for each country.

² Including assignments

UNIVERSITY FACILITIES

Library Collection

As of March 31, 2016

	Number of Books			Number of Magazines and Periodicals		
	Japanese	International	Total	Japanese	International	Total
Main University Library	677,727	266,893	944,620	14,443	9,843	24,286
Other University Libraries	2,960,880	2,999,613	5,960,493	50,371	48,636	99,007
Combined Total	3,638,607	3,266,506	6,905,113	64,814	58,479	123,293

Kyoto University Hospital

Academic Year	Number of	Number of	Number of
(Apr. 1–Mar. 31)	Beds	Inpatients	Outpatients
2015	1,121	343,241	698,924

Number of Visitors to the Kyoto University Museum

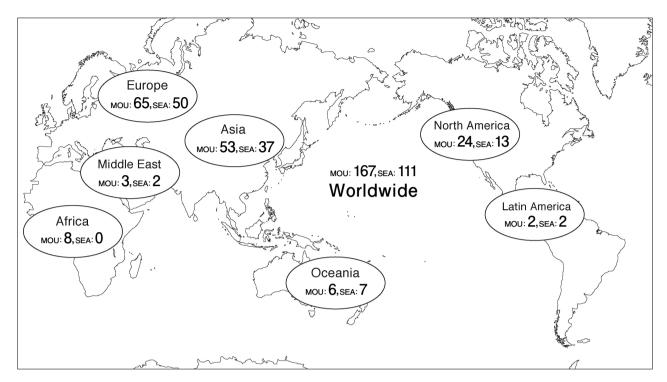
Academic Year (Apr. 1–Mar. 31)	Individuals	Groups	Paying Visitors	Non-Paying Visitors	Total
2015	10,303	924	11,227	24,073	35,300
2014	12,633	879	13,512	28,566	42,078
2013	14,210	1,256	15,466	27,968	43,434
2012	18,439	1,218	19,657	36,106	55,763
2011	14,400	1,036	15,436	26,829	42,265
2010	20,840	1,030	21,870	30,358	52,228
2009	13,843	916	14,759	20,243	35,002

Number of Visitors to the Seto Marine Biological Laboratory Aquarium

Academic Year (Apr. 1–Mar. 31)	Individuals	Groups	Paying Visitors	Non-Paying Visitors	Total
2015	73,405	3,225	76,630	2,516	79,146
2014	60,773	2,601	63,374	7,044	70,418
2013	37,451	2,153	39,604	5,106	44,710
2012	59,084	2,658	61,742	7,315	69,057
2011	54,806	2,696	57,502	6,656	64,158
2010	54,608	2,942	57,550	7,076	64,626
2009	52,483	2,621	55,104	7,581	62,685

ACADEMIC EXCHANGE MEMORANDA

Distribution Map of Partner Universities and Consortia



MOU: Memorandum of Understanding SEA: Student Exchange Agreement

As of Jan. 1, 2017

			,	, Ji Gail. 1, 20
Country/Dogion	Institution		MOU 'ear of	SEA Year of
Country/Region	Institution		nclusion	Conclusion
	ASIA	00	1101401011	Cortolacion
Bhutan	Royal University of Bhutan		2013	-
Brunei	Universiti Brunei Darussalam		2014	2015
	Northwest University		1980	-
	Wuhan University		1980	2007
	Peking University		1983	2008
	Tsinghua University		1998	2007
	Fudan University		2002	2007
	Zhejiang University		2003	2008
	University of Science and Technology of China		2005	-
China	Hong Kong University of Science and Technology		2005	2006
	Nanjing University		2006	2007
	University of Hong Kong		-	2007
	Chinese University of Hong Kong		-	2007
	Shanghai Jiao Tong University		2008	2008
	Xi'an Jiaotong University		2008	2010
	Nankai University		-	2014
	Hong Kong Polytechnic University		-	2017
	Banaras Hindu University		2015	2015
India	Indian Institute of Technology Bombay (IITB)		2015	-
IIIuia	Indian Institute of Technology Guwahati (IITG)		2016	2016
	Indian Institute of Technology Kanpur (IITK)		2016	-

Country/Region	Institution	MOU Year of Conclusion	SEA Year of Conclusion
	Institut Teknologi Bandung	2006	2016
	University of Indonesia	2008	2015
	Gadjah Mada University	2012	2016
Indonosio	Bogor Agricultural University	2013	-
Indonesia	Hasanuddin University	2014	-
	Indonesian Institute of Sciences (LIPI)	2014	-
	Center for International Forestry Research (CIFOR)	2016	-
	Agency of Peatland Restoration (Badan Restorasi Gambut)	2016	-
	Kyungpook National University	1984	1996
	Seoul National University	1991	1997
	Yonsei University	1998	1999
Republic of Korea	Korea University	2002	2006
	Korea Advanced Institute of Science and Technology	2005	-
	Pohang University of Science and Technology	2007	2007
	Konkuk University	2012	-
Laos	National University of Laos	2002	-
Malaysia	University of Malaya	2008	2015
maiayoia	Universiti Teknologi Malaysia	2016	-
	Mandalay Technological University	2013	-
Myanmar	Yangon Technological University	2013	-
	University of Yangon	2015	-
Nepal	Tribhuvan University	2015	-
Philippines	University of the Philippines	2015	2015
	National University of Singapore	1999	1999
Singapore	Nanyang Technological University	2013	2014
	National Taiwan University	2005	2005
Taiwan			
	National Tsing Hua University	2006	2007
	Kasetsart University	1984	2001
	Chulalongkorn University	2005	2006
Thailand	Thammasat University	2005	2006
	Mahidol University	2014	-
	Chiang Mai University	2014	2014
	Vietnam National University, Hanoi	2007	2012
	Hue University	2007	2016
Viet Nam	Hanoi University of Science and Technology	2009	
	ļ	2014	2016
	University of Danang	2014	2010
	OCEANIA	4004	0040
	University of Queensland	1981	2012
	University of Melbourne	1997	1997
Australia	University of New South Wales	1998	1998
	University of Sydney	1999	1999
	Australian National University	2008	2008
	University of Auckland	1997	1997
New Zealand	University of Otago	-	2016
	NORTH AMERICA		
	University of Toronto	1991	1997
	La Conference des Recteurs et des Principaux des Universites du Quebec	1994	1998
Canada	University of Waterloo	2003	2006
	McGill University	2014	2014
	University of British Columbia	2014	2015
	Concordia University	2014	2014
	Wayne State University	1985	-
	Stanford University	1986	-
	University of California	1990	_
United States of America			ł
	Polytechnic University	1990	
	Brown University	1992	-
	George Washington University	1998	1998

Country/Region	Institution	MOU Year of Conclusion	SEA Year of Conclusion
	Tufts University	1998	-
	Board of Trustees of the University of Illinois	1999	-
	University of Pennsylvania	1999	2006
	University of Hawai'i	2003	2005
	University of Michigan	2003	-
	University of Washington	2011	2011
United States of America	University of California, Davis	2011	-
	University of Wisconsin-Madison		2013
	University of California, San Diego	2014	- -
	Olin College of Engineering University of Notre Dame Du Lac	2014	2016
	Massachusetts Institute of Technology	2015	2010
	University of California Berkeley	2015	
	University of Texas at Austin	-	2015
	LATIN AMERICA		2010
Brazil	Universidade de São Paulo	2014	2014
Mexico	University of Guadalajara	1983	2006
	EUROPE		
Austria	University of Wien	1993	1997
Belgium	University Catholique de Louvain	1997	1997
Czech Republic	Charles University	1990	-
Finland	University of Helsinki	2011	2011
	Universite de Paris 7	1979	2015
	Université de Strasbourg	1991	2000
	Le Consortium des Universites de Grenoble	2000	2000
	École Normale Supérieure	2009	2009
	ļ	2009	
	Institut d'Etudes Politiques de Paris [Sciences Po]	-	2009
France	Centre national de la recherche scientifique	2013	-
	Université de Bordeaux	2014	2015
	ITER International Fusion Energy Organization	2014	-
	Agroplis International	2014	-
	École des hautes études en sciences sociales (EHESS)	2015	-
	Institut national des langues et civilisations orientales (INALCO)	2016	2016
	MINES ParisTech	2016	2016
	Free University of Berlin	1984	1997
	}		1998
	Ludwig Maximilians University of Munich	1989	
	Rhenish Friedrich Wilhelm University of Bonn	1990	1998
	Rupert Charles University of Heidelberg	1990	1997
	Humboldt University of Berlin	1998	1999
Germany	Technische Universität München	2006	2007
	University of Göttingen	2011	2011
	Karlsruhe Institute of Technology	2011	2011
	University of Cologne	2013	-
	RWTH Aachen University	2014	2014
	Berlin University of Technology	2016	2014
celand	University of Iceland	-	2016
cciallu	,		
reland	University College Dublin, UCD National University of Ireland	2014	2014
	University of Dublin, Trinity College Dublin	2014	2014
	University of Siena	1989	-
taly	University of Bologna	1995	-
tary	Politecnico di Milano	2014	2014
	Università Ca' Foscari Venezia	2015	2015
Luxembourg	University of Luxembourg	2016	2016
	Leiden University	1997	1997
Netherlands	University of Utrecht	1997	1997
veuterialius	ļ		
	University of Groningen	2013	2014

Country/Region	Institution	MOU Year of Conclusion	SEA Year of Conclusion
Norway	Norwegian University of Science and Technology	2014	2014
Poland	Jagiellonian University	2013	-
Russia	Lomonosov Moscow State University	1987	-
Russia	Saint-Petersburg State University	2013	-
Spain	Universidad de Barcelona	2014	2014
- Cpain	Universitat Autònoma de Barcelona	2017	2017
	Uppsala University	1997	1997
Sweden	Stockholm University	1997	1997
	KTH Royal Institute of Technology	2005	2005
	Lund University	2014	-
	Swiss Federal Institute of Technology	1989 1997	- 1999
Switzerland	University of Lausanne University of Zurich	2013	2014
	Ecole Polytechnique Fédérale de Lausanne (EPFL)	2015	2014
	National University of Ukraine "Kyiv Polytechnic Institute"	2013	
Ukraine	Taras Shevchenko National University of Kyiv	2013	
	University of Sussex	1989	2016
	University of Oxford	1991	-
	University of Cambridge	1997	-
	University of Nottingham	1999	-
	University of Edinburgh	2005	2011
	University of Sheffield	2006	2006
	University of Manchester	2006	2007
United Kingdom	University of Bristol	2011	2012
Ü	Institute of Education University of London	2011	-
	Newcastle University	-	2011
	University of Southampton	-	2012
	University of Glasgow	2013	2015
	King's College London (KCL)	2014	2014
	University of Birmingham	2015	2011
	University of Leeds	2016	2016
	MIDDLE EAST		
Israel	Tel Aviv University	1999	2006
Saudi Arabia	King Abdulaziz University (KAU)	2014	-
Turkey	Koç University	2011	2011
	AFRICA		
Botswana	University of Botswana	2012	-
Democratic Republic of	Simolony of Botomana	20.2	
the Congo	University of Kinshasa	2015	-
	Egyptian Academy of Science, Research and Technology	2010	-
Egypt	Egypt-Japan University of Science and Technology	2012	-
Guinea	University of Conakry	2013	-
Morocco	Mohammed V University of Rabat	2016	-
Sudan	University of Khartoum	2001	-
Uganda	Makerere University	2015	-
	Others		
	ASEAN University Network (AUN)	2009	_
	ASEAN+3 University Network (ASEAN+3 UNet)	2012	
	ļ		
	United Nations University	2005	
	Japan International Cooperation Agency	2010	-
	United Nations Development Programme (UNDP)	2016	-
	Food and Agriculture Organization of the United Nations (FAO)	2016	-

Many of Kyoto University's individual faculties, graduate schools, institutes, and centers also have direct cooperation and exchange agreements with a broad range of institutions abroad. Details are available online at: www.oc.kyoto-u.ac.jp/agreement/en/list/

RESEARCHERS FROM ABROAD

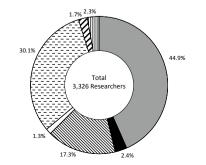
Country/Region	Number of
, ,	Researchers
ASIA	T
Bangladesh	15
Bhutan	16
Brunei	4
Cambodia	14
China (including HK and Macau)	371
India	105
Indonesia	134
Laos	15
Malaysia	55
Mongolia	2
Myanmar	26
Nepal	11
Pakistan	3
Philippines	38
Republic of Korea	245
Singapore	56
Sri Lanka	7
Taiwan	164
Thailand	133
Timor-Leste	1
Viet Nam	79
OCEANIA	
Australia	64
New Zealand	15
Vanuatu	2
NORTH AMERIC	Α
Canada	80
United States of America	496
LATIN AMERICA	4
Argentine	1
Brazil	18
Chile	6
Colombia	5
Guatemala	2
Mexico	7
Peru	2
Uruguay	1

Country/Region Number of Researchers EUROPE Albania 1 Austria 15 Belgium 19 Bulgaria 1 Croatia 5 Czech Republic 15 Denmark 14 Estonia 1 Finland 23 France 263 Georgia 1 Grenany 186 Greece 5 Hungary 7 Iceland 5 Italy 60 Kazakhstan 1 Luxembourg 2 Netherlands 26 Norway 7 Poland 16 Portugal 4 Romania 4 Russia 20 Serbia 4 Slovakia 2 Spain 38 Sweden 27 Switzerland 39 <t< th=""><th></th><th></th></t<>		
Researchers EUROPE Albania 1 Austria 15 Belgium 19 Bulgaria 1 Croatia 5 Czech Republic 15 Denmark 14 Estonia 1 Finland 23 France 263 Georgia 1 Germany 186 Greece 5 Hungary 7 Iceland 5 Ireland 5 Italy 60 Kazakhstan 1 Luxembourg 2 Netherlands 26 Norway 7 Poland 16 Portugal 4 Romania 4 Russia 20 Serbia 4 Slovakia 2 Spain 38 Sweden 27 Switzerland 39	Country/Region	Number of
Albania 1 Austria 15 Belgium 19 Bulgaria 1 Croatia 5 Czech Republic 15 Denmark 14 Estonia 1 Finland 23 France 263 Georgia 1 Grenany 186 Greece 5 Hungary 7 Iceland 5 Ireland 5 Italy 60 Kazakhstan 1 Luxembourg 2 Netherlands 26 Norway 7 Poland 16 Portugal 4 Romania 4 Russia 20 Serbia 4 Slovakia 2 Spain 38 Sweden 27 Switzerland 39 Ukraine 3 United Kingdom 176	, ,	Researchers
Austria 15 Belgium 19 Bulgaria 1 Croatia 5 Czech Republic 15 Denmark 14 Estonia 1 Finland 23 France 263 Georgia 1 Germany 186 Greece 5 Hungary 7 Iceland 5 Ireland 5 Italy 60 Kazakhstan 1 Luxembourg 2 Netherlands 26 Norway 7 Poland 16 Portugal 4 Romania 4 Russia 20 Serbia 4 Slovakia 2 Spain 38 Sweden 27 Switzerland 39 Ukraine 3 United Kingdom 176	EUROPE	
Belgium 19 Bulgaria 1 Croatia 5 Czech Republic 15 Denmark 14 Estonia 1 Finland 23 France 263 Georgia 1 Greece 5 Hungary 7 Iceland 5 Ireland 5 Italy 60 Kazakhstan 1 Luxembourg 2 Netherlands 26 Norway 7 Poland 16 Portugal 4 Romania 4 Russia 20 Serbia 4 Slovakia 2 Spain 38 Sweden 27 Switzerland 39 Ukraine 3 United Kingdom 176	Albania	1
Bulgaria 1 Croatia 5 Czech Republic 15 Denmark 14 Estonia 1 Finland 23 France 263 Georgia 1 Germany 186 Greece 5 Hungary 7 Iceland 5 Ireland 5 Italy 60 Kazakhstan 1 Luxembourg 2 Netherlands 26 Norway 7 Poland 16 Portugal 4 Romania 4 Russia 20 Serbia 4 Slovakia 2 Spain 38 Sweden 27 Switzerland 39 Ukraine 3 United Kingdom 176	Austria	15
Croatia 5 Czech Republic 15 Denmark 14 Estonia 1 Finland 23 France 263 Georgia 1 Germany 186 Greece 5 Hungary 7 Iceland 5 Ireland 5 Italy 60 Kazakhstan 1 Luxembourg 2 Netherlands 26 Norway 7 Poland 16 Portugal 4 Romania 4 Russia 20 Serbia 4 Slovakia 2 Spain 38 Sweden 27 Switzerland 39 Ukraine 3 United Kingdom 176		19
Czech Republic 15 Denmark 14 Estonia 1 Finland 23 France 263 Georgia 1 Germany 186 Greece 5 Hungary 7 Iceland 5 Ireland 5 Italy 60 Kazakhstan 1 Luxembourg 2 Netherlands 26 Norway 7 Poland 16 Portugal 4 Romania 4 Russia 20 Serbia 4 Slovakia 2 Slovenia 2 Spain 38 Sweden 27 Switzerland 39 Ukraine 3 United Kingdom 176	Bulgaria	1
Denmark 14 Estonia 1 Finland 23 France 263 Georgia 1 Germany 186 Greece 5 Hungary 7 Iceland 5 Ireland 5 Italy 60 Kazakhstan 1 Luxembourg 2 Netherlands 26 Norway 7 Poland 16 Portugal 4 Romania 4 Russia 20 Serbia 4 Slovakia 2 Slovenia 2 Spain 38 Sweden 27 Switzerland 39 Ukraine 3 United Kingdom 176	0.00.00	
Estonia 1 Finland 23 France 263 Georgia 1 Germany 186 Greece 5 Hungary 7 Iceland 5 Ireland 5 Italy 60 Kazakhstan 1 Luxembourg 2 Netherlands 26 Norway 7 Poland 16 Portugal 4 Romania 4 Russia 20 Serbia 4 Slovakia 2 Slovenia 2 Spain 38 Sweden 27 Switzerland 39 Ukraine 3 United Kingdom 176	Czech Republic	15
Finland 23 France 263 Georgia 1 Germany 186 Greece 5 Hungary 7 Iceland 5 Ireland 5 Italy 60 Kazakhstan 1 Luxembourg 2 Netherlands 26 Norway 7 Poland 16 Portugal 4 Romania 4 Russia 20 Serbia 4 Slovakia 2 Slovenia 2 Spain 38 Sweden 27 Switzerland 39 Ukraine 3 United Kingdom 176	Denmark	14
France 263 Georgia 1 Germany 186 Greece 5 Hungary 7 Iceland 5 Ireland 5 Italy 60 Kazakhstan 1 Luxembourg 2 Netherlands 26 Norway 7 Poland 16 Portugal 4 Romania 4 Russia 20 Serbia 4 Slovakia 2 Slovenia 2 Spain 38 Sweden 27 Switzerland 39 Ukraine 3 United Kingdom 176	Estonia	1
Georgia 1 Germany 186 Greece 5 Hungary 7 Iceland 5 Ireland 5 Italy 60 Kazakhstan 1 Luxembourg 2 Netherlands 26 Norway 7 Poland 16 Portugal 4 Romania 4 Russia 20 Serbia 4 Slovakia 2 Slovenia 2 Spain 38 Sweden 27 Switzerland 39 Ukraine 3 United Kingdom 176	Finland	23
Germany 186 Greece 5 Hungary 7 Iceland 5 Ireland 5 Ireland 5 Italy 60 Kazakhstan 1 Luxembourg 2 Netherlands 26 Norway 7 Poland 16 Portugal 4 Romania 4 Russia 20 Serbia 4 Slovakia 2 Slovenia 2 Spain 38 Sweden 27 Switzerland 39 Ukraine 3 United Kingdom 176	France	263
Greece 5 Hungary 7 Iceland 5 Ireland 5 Italy 60 Kazakhstan 1 Luxembourg 2 Netherlands 26 Norway 7 Poland 16 Portugal 4 Romania 4 Russia 20 Serbia 4 Slovakia 2 Slovenia 2 Spain 38 Sweden 27 Switzerland 39 Ukraine 3 United Kingdom 176	Georgia	1
Hungary 7 Iceland 5 Ireland 5 Italy 60 Kazakhstan 1 Luxembourg 2 Netherlands 26 Norway 7 Poland 16 Portugal 4 Romania 4 Russia 20 Serbia 4 Slovakia 2 Slovakia 2 Spain 38 Sweden 27 Switzerland 39 Ukraine 3 United Kingdom 176	Germany	186
Iceland 5 Ireland 5 Italy 60 Kazakhstan 1 Luxembourg 2 Netherlands 26 Norway 7 Poland 16 Portugal 4 Romania 4 Russia 20 Serbia 4 Slovakia 2 Slovenia 2 Spain 38 Sweden 27 Switzerland 39 Ukraine 3 United Kingdom 176	Greece	5
Ireland 5 Italy 60 Kazakhstan 1 Luxembourg 2 Netherlands 26 Norway 7 Poland 16 Portugal 4 Romania 4 Russia 20 Serbia 4 Slovakia 2 Slovenia 2 Spain 38 Sweden 27 Switzerland 39 Ukraine 3 United Kingdom 176	Hungary	
Italy 60 Kazakhstan 1 Luxembourg 2 Netherlands 26 Norway 7 Poland 16 Portugal 4 Romania 4 Russia 20 Serbia 4 Slovakia 2 Slovenia 2 Spain 38 Sweden 27 Switzerland 39 Ukraine 3 United Kingdom 176	Iceland	1
Kazakhstan 1 Luxembourg 2 Netherlands 26 Norway 7 Poland 16 Portugal 4 Romania 4 Russia 20 Serbia 4 Slovakia 2 Slovenia 2 Spain 38 Sweden 27 Switzerland 39 Ukraine 3 United Kingdom 176	Ireland	5
Luxembourg 2 Netherlands 26 Norway 7 Poland 16 Portugal 4 Romania 4 Russia 20 Serbia 4 Slovakia 2 Slovenia 2 Spain 38 Sweden 27 Switzerland 39 Ukraine 3 United Kingdom 176	Italy	60
Netherlands 26 Norway 7 Poland 16 Portugal 4 Romania 4 Russia 20 Serbia 4 Slovakia 2 Slovenia 2 Spain 38 Sweden 27 Switzerland 39 Ukraine 3 United Kingdom 176		
Norway 7 Poland 16 Portugal 4 Romania 4 Russia 20 Serbia 4 Slovakia 2 Slovenia 2 Spain 38 Sweden 27 Switzerland 39 Ukraine 3 United Kingdom 176	Luxembourg	2
Poland 16 Portugal 4 Romania 4 Russia 20 Serbia 4 Slovakia 2 Slovenia 2 Spain 38 Sweden 27 Switzerland 39 Ukraine 3 United Kingdom 176	Netherlands	26
Portugal 4 Romania 4 Russia 20 Serbia 4 Slovakia 2 Slovenia 2 Spain 38 Sweden 27 Switzerland 39 Ukraine 3 United Kingdom 176	Norway	7
Romania 4 Russia 20 Serbia 4 Slovakia 2 Slovenia 2 Spain 38 Sweden 27 Switzerland 39 Ukraine 3 United Kingdom 176		16
Russia 20 Serbia 4 Slovakia 2 Slovenia 2 Spain 38 Sweden 27 Switzerland 39 Ukraine 3 United Kingdom 176	Portugal	4
Serbia 4 Slovakia 2 Slovenia 2 Spain 38 Sweden 27 Switzerland 39 Ukraine 3 United Kingdom 176	Romania	4
Slovakia 2 Slovenia 2 Spain 38 Sweden 27 Switzerland 39 Ukraine 3 United Kingdom 176	Russia	20
Slovenia 2 Spain 38 Sweden 27 Switzerland 39 Ukraine 3 United Kingdom 176	Serbia	4
Spain 38 Sweden 27 Switzerland 39 Ukraine 3 United Kingdom 176	Slovakia	2
Sweden 27 Switzerland 39 Ukraine 3 United Kingdom 176	Slovenia	2
Switzerland 39 Ukraine 3 United Kingdom 176	Spain	38
Ukraine 3 United Kingdom 176		27
United Kingdom 176	Switzerland	39
		1
Uzbekistan 4	1	
	Uzbekistan	4

Academic Year 2015 (April 1-March 31)

Country/Region	Number of					
, ,	Researchers					
MIDDLE EAST						
Afghanistan	1					
Bahrain	1					
Iran	16					
Iraq	1					
Israel	19					
Jordan	1					
Lebanon	1					
Oman	1					
Saudi Arabia	5					
Turkey	9					
United Arab Emirates	1					
AFRICA						
Algeria	2					
Benin	2					
Burundi	1					
Cote d'Ivoire	1					
Democratic Republic of	4					
the Congo	·					
Egypt	29					
Ethiopia	3					
Ghana	4					
Kenya	2					
Libya	1					
Madagascar	3					
Nigeria	2					
Republic of South Africa	9					
South Sudan	1					
Tanzania	6					
Tunisia	1					
Uganda	3					
Zimbabwe	1					
OTHERS						
Others 1						
Total	3,326					

Asia	44.9%
Oceania	2.4%
North America	17.3%
Latin America	1.3%
Europe	30.1%
Middle East	1.7%
Africa	2.3%





North America

☐ Latin America

Europe

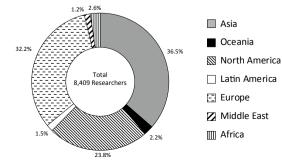
Middle East

RESEARCHERS GOING ABROAD

Country/Region	Number of Researchers		
ASIA			
Bangladesh	38		
Bhutan	29		
Brunei	2		
Cambodia	39		
China (including HK and Macau)	688		
India	148		
Indonesia	271		
Laos	33		
Malaysia	186		
Maldives	1		
Mongolia	11		
Myanmar	97		
Nepal	35		
Pakistan	3		
Philippines	75		
Republic of Korea	398		
Singapore	159		
Sri Lanka	12		
Taiwan	353		
Thailand	347		
Viet Nam	146		
OCEANIA	140		
Australia	141		
Fiji	2		
Micronesia	3		
New Zealand	28		
Papua New Guinea	1		
Solomon	6		
Vanuatu	4		
Others (Oceanian Region)	2		
NORTH AMERIC			
Canada	150		
United States of America	1,850		
LATIN AMERICA			
Argentine	8		
Brazil	52		
Chile	24		
Colombia	2		
Costa Rica	1		
Ecuador	1		
Jamaica	2		
Mexico	13		
Panama	3		
Paraguay	3		
Peru	14		
Uruguay	1		
Venezuela	1		
VOLICZUCIA	'		

Country/Region	Number of Researchers
EUROPE	Researchers
Austria	99
Azerbaijan	1
Belgium	49
Bosnia and Herzegovina	3
Bulgaria	2
Croatia	22
Cyprus	2
Czech Republic	80
Denmark	35
Estonia	9
Finland	53
Former Yugoslav Republic	
of Macedonia	2
France	452
Georgia	3
Germany	482
Greece	24
Hungary	22
Iceland	3
Ireland	10
Italy	218
Kazakhstan	3
Kosovo	1
Kyrgyz Republic	3
Latvia	1
Luxembourg	3
Montenegro	2
Netherlands	141
Norway	19
Poland	58
Portugal	50
Romania	5
Russia	28
Serbia	4
Slovakia	4
Slovenia	3
Spain	174
Sweden	126
Switzerland	134
Tajikistan	1
United Kingdom	371
Uzbekistan	6

Country/Dogien	Number of						
Country/Region	Researchers						
MIDDLE EAST							
Bahrain	2						
Iran	3						
Israel	9						
Jordan	6						
Kuwait	2						
Oman	5						
Qatar	7						
Saudi Arabia	4						
Turkey	54						
United Arab Emirates	10						
AFRICA							
Botswana	1						
Cameroon	28						
Cote d'Ivoire	2						
Democratic Republic of the Congo	5						
Egypt	8						
Ethiopia	24						
Gabon	2						
Ghana	13						
Guinea	3						
Kenya	21						
Liberia	1						
Madagascar	5						
Malawi	2						
Mauritania	2						
Morocco	4						
Namibia	9						
Niger	1						
Republic of Congo	5						
Republic of South Africa	13						
Rwanda	1						
Senegal	2						
Tanzania	42						
Tunisia	1						
Uganda	15						
Zambia	5						
OTHERS							
Others	1						
Total	8,409						



Asia	36.5%
Oceania	2.2%
North America	23.8%
Latin America	1.5%
Europe	32.2%
Middle East	1.2%
Africa	2.6%

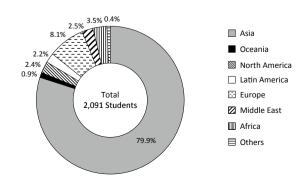
STUDENTS FROM ABROAD

As of May 1, 2016

	Undorgr	aduate		Graduata	Studente		AS OI I	May 1, 2016
0 , 10 .	Undergraduate			Graduate Students				
Country/Region	Under- graduates	Auditors	Master's Course	Doctoral Course	Professional Course	Auditors	Students	Total
				SIA				
Bangladesh		2	7	8	1			16
Brunei		2	4	2			4	2
Cambodia China	117	20	322	313	42	16	1	8 922
India	117	28	322	23	43	16 1	83	35
Indonesia	11	2	25	49	6	4	4	101
Laos	11		23	49	0		2	4
Malaysia	2		10	30	4	1		47
Mongolia	2		3	4	2	•	4	15
Myanmar	_		8	16	_		1	25
Nepal			2	6	1		1	10
Pakistan				4				4
Philippines	1		8	6	3		2	20
Republic of Korea	74	10	41	76	20	2	24	247
Singapore		7	1	1	1			10
Sri Lanka			1	2				3
Taiwan	3	6	31	39	6	1	9	95
Thailand	8	1	11	25	2	2	4	53
Viet Nam	6	2	8	28	3	2	5	54
				EANIA	,			
Australia	1	5	1	3	1			11
Fiji			1				1	2
New Zealand		1	3	1			1	6
0 - 1 - 1 -		0		AMERICA			0	4.5
Canada		6	3	4			2	15
United States of America		6	12	14			4	36
Argontino	1	T	LATINA	MERICA	T			1
Argentine Bolivia	'			1				1
Brazil	3		1	5		1	3	13
Chile			<u>'</u>	2		•		2
Colombia				1	1		2	4
Costa Rica							1	1
Dominica							1	1
El Salvador			1					1
Grenada			1					1
Haiti			1					1
Mexico			2	1	1		2	6
Panama							1	1
Paraguay			1	2				3
Peru			3	2			3	8
Uruguay							1	1
Venezuela			E	2005			1	1
Alle a sei a		1	EUF	ROPE			4	
Albania		4	4	2			1	1
Austria Azerbaijan		1	1	1				4 1
Azerbaijan Belarus			1	1	1			<u>1</u>
Belgium			<u>1</u>	1	1			3 2 5
Bulgaria	1		ı	4				
Croatia	 		1	1				2
Czech Republic			<u> </u>	'			1	2
Estonia			1				2	3
Finland		2	1	2				3 5
France		7	1	13		7	1	29
Georgia		•		2				2
Germany		6		4	1	15	3	29
Hungary		-	2	3	-		1	6
Ireland			1	1				2
Italy			3	1		4	3	11
Kazakhstan	1			1				2
Kyrgyz Republic					1		1	

	Undergraduate			Graduate				
Country/Region	Under- graduates	Auditors	Master's Course	Doctoral Course	Professional Course	Auditors	Research Students	Total
Luxembourg		1					1	2
Netherlands				1			2	3
Norway		1				1	1	3
Poland				1			1	2
Romania				1			2	3
Russia	1			3			7	11
Slovenia	1						1	2
Spain		2		4				6
Sweden		5		1			1	7
Switzerland			1	1		4	1	7
Tajikistan					1			1
Turkmenistan					1			1
Ukraine				2				2
United Kingdom			5	3				8
Uzbekistan				1				1
				E EAST				
Afghanistan			3	2			1	6
Iran			2	11	1		1	15
Israel		1		1			1	3
Kuwait				2				2
Lebanon			2					2
Oman				3	1			4
Palestinian Authority				2			3	5
Syria				2			1	3
Turkey	1		1	6	1	1	1	11
Yemen				1				1
			AFI	RICA				
Algeria							1	1
Benin			1				1	2
Botswana			1					1
Cabo Verde						1		1
Cameroon				1				1
Democratic Republic of				3				3
the Congo								
Egypt	6		4	7		1		18
Equatorial Guinea							1	1
Ethiopia			1					1
Guinea			1					1
Kenya	2		8	3				13
Libya				4	1			5
Madagascar				1				1
Morocco							1	1
Mozambique			1	1				2
Nigeria			2	2				4
Republic of South Africa			2	2				4
Sudan			1	2			2	5
Swaziland				1				1
Tanzania			2	1				3
Tunisia				1				1
Uganda			2	1				3
Zimbabwe				1				1
			Ot	hers				
Others		7				1	1	9
Total	244	111	570	785	106	65	210	2,091

Asia	79.9%
Oceania	0.9%
North America	2.4%
Latin America	2.2%
Europe	8.1%
Middle East	2.5%
Africa	3.5%
Others	0.4%



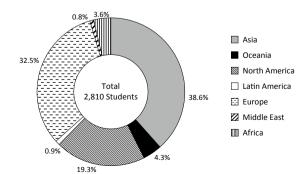
STUDENTS GOING ABROAD

Academic Year 2015 (April 1-March 31)

			5		1	(April 1–March 31
Country/Region	Under-	Master's	Doctoral	Professional	Non Regular	Total
, ,	graduates	Course	Course	Course	Students	
			ASIA			
Bangladesh		4	19			23
Bhutan	12	2				14
Cambodia	3	5	9			17
China	42	75	81	2	4	204
India	2	10	21		2	35
Indonesia	13	28	48		3	92
Laos		1	8			9
Malaysia	8	33	44	2		87
Mongolia		3	2			5
Myanmar	1	17	14			32 28
Nepal	2	13 1	13			1
Pakistan	-	18	14			37
Philippines	17	41		1		103
Republic of Korea		24	44 18	1		
Singapore Sri Lanka	1	24	18	1		47
Taiwan	11	40		3		108
Thailand	49	63	54 39		1	108
Timor-Leste	49	03		1	1	
Viet Nam	24	30	1 29			1 83
	24	30	1			
Others (Asian Region)			OCEANIA			I
Australia	41	24	18			83
Fiji	41	24	10			1
New Zealand	20	11	5			36
New Zealand	20		NORTH AMERIC	Λ		30
Canada	15	19	22	A		56
United States of America	79	189	214	3	2	487
Officed States of Afficia	7.9		LATIN AMERICA		۷	407
Argentine		3	1			4
Brazil		2	4			6
Chile		4	2			6
Guatemala		1				1
Mexico	1	3				4
Paraguay	•	1				1
Peru			4			4
. 6.0			EUROPE			
Austria	2	14	18			34
Azerbaijan	1	2	2			5
Belgium	1	5	7			13
Croatia			2			2
Czech Republic		4	17			21
Denmark		3	8			11
Estonia		1	1			2
Finland	3	1	9			13
France	22	31	62	16		131
Georgia	_	1	1			2
Germany	43	39	58	16		156
Greece		2	6			8
Hungary		3	4			7
Ireland	3	1	1			5
Italy	1	32	29			62
Kazakhstan			2			2
Kosovo			1			1
Luxembourg				8		8
Netherlands	5	3	27		1	36
Norway		5	1			6
Poland		5	14 13		' I	19 13

Country/Region	Under- graduates	Master's Course	Doctoral Course	Professional Course	Non Regular Students	Total
Russia		3	2			5
Slovakia	1					1
Spain		14	28		3	45
Sweden	7	13	13			33
Switzerland	6	17	21			44
United Kingdom	99	56	58	14		227
Uzbekistan		1				1
	<u>'</u>		MIDDLE EAST			
Afghanistan		1		1		2
Iran		4				4
Israel	2			1		3
Jordan		1	2			3
Turkey	1	1	5			7
United Arab Emirates		2	1			3
	·		AFRICA			
Botswana		1	1			2
Burkina Faso			1			1
Cameroon		3	4			7
Democratic Republic of		0	4			7
the Congo		6	1			7
Egypt			2			2
Ethiopia		5	1	1		7
Gabon			2			2 3
Ghana		3				3
Kenya	1	3	3	1		8 2
Madagascar		1	1			2
Morocco		1				1
Mozambique			1			1
Namibia		4				4
Nigeria			1			1
Republic of South Africa			3			3
Rwanda		1	2			3
Senegal		2				2
Swaziland			1			1
Tanzania	1	5	19			25
Uganda		8	7	1		16
Zambia	1		3			4
Total	549	975	1,197	73	16	2,810

Asia	38.6%	
Oceania	4.3%	
North America	19.3%	
Latin America	0.9%	
Europe	32.5%	
Middle East	0.8%	
Africa	3.6%	



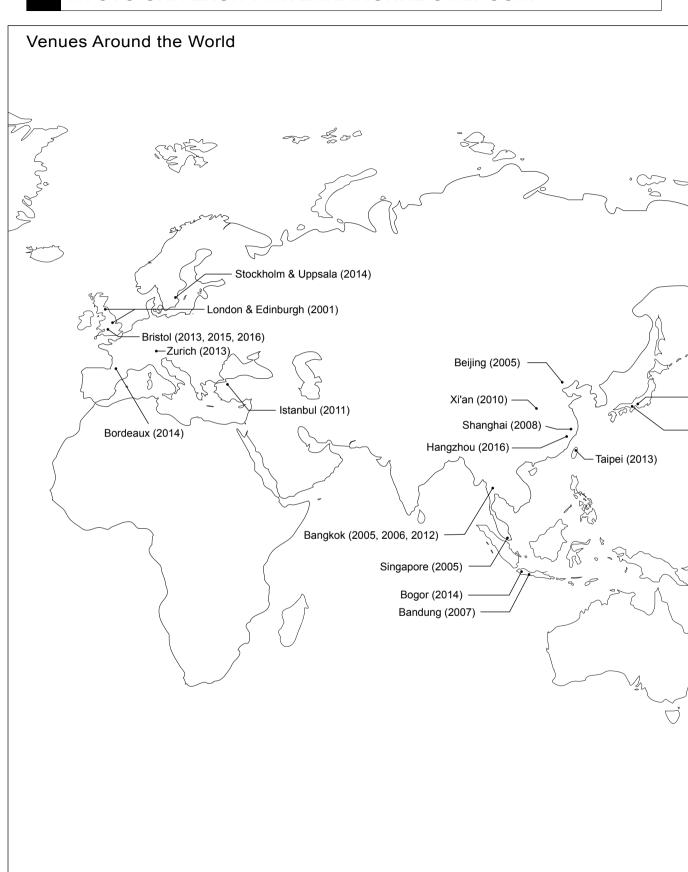
KYOTO UNIVERSITY INTERNATIONAL SYMPOSIA (Since 2001)

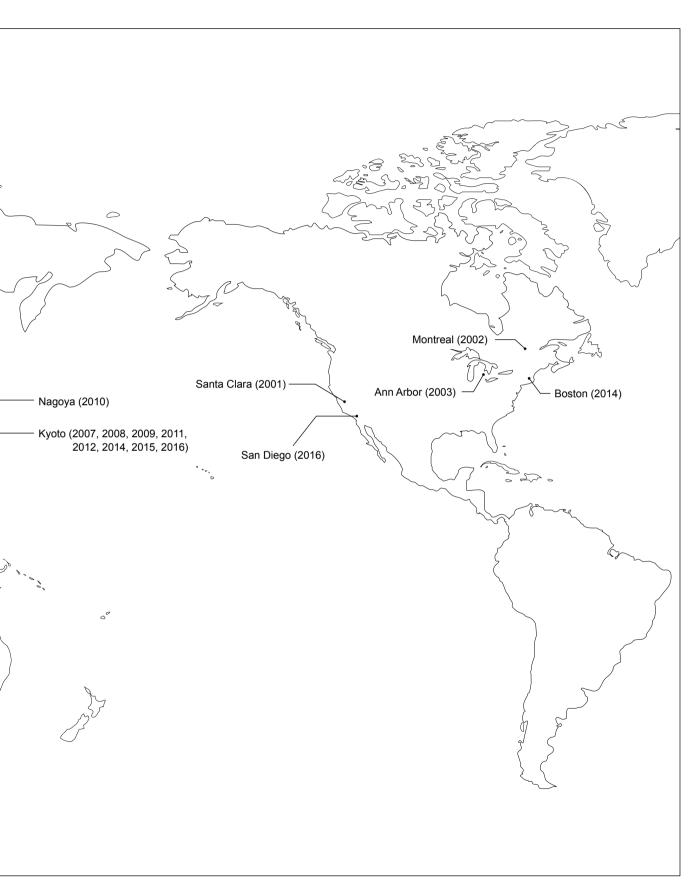
As of Jan. 1, 2017

Year	Date	Place	Title / Theme	AS 01 Jan. 1, 2017
rear	Date	Place		Co-Organizers
2016	Nov. 5–7	Hangzhou, China	Zhejiang University-Kyoto University International Symposium on Energy and Agricultural Sciences	Zhejiang University
2016	Oct. 31– Nov.1	Kyoto, Japan	The 2 nd Kyoto-Swiss Symposium	University of Zurich
2016	Sep. 29-30	Kyoto, Japan	Kyoto University International Symposium and 2 nd ICN Symposium	International Clinical Trial Center Network (ICN)
2016	Sep. 19-21	Bristol, UK	Kyoto University-Bristol University International Workshop	University of Bristol
2016	Mar. 14-15	San Diego, CA, USA	The 2 nd UC San Diego-Kyoto University Joint Symposium	University of California, San Diego
2015	Dec. 8-9	Kyoto, Japan	Grand Challenges Symposium	University College London, Osaka Univ., Tohoku Univ., Tokyo Institute of Technology
2015	Nov.5-6	Bristol, UK	The 1 st Bristol-Heidelberg-Kyoto Joint Symposium	University of Bristol & Heidelberg University
2015	May 22-23	Kyoto, Japan	The 2 nd Kyoto-Bordeaux Symposium	University of Bordeaux
2015	Mar.11–13	Kyoto, Japan	The 1 st Kyoto University-UC San Diego Joint Symposium	University of California, San Diego
2014	Sep. 11–12	Stockholm & Uppsala, Sweden	The 1 st Sweden-Kyoto Symposium	Stockholm Univ., Uppsala Univ., KTH Royal Institute of Technology & Karolinska Institutet
2014	Sep. 1–2	Kyoto, Japan	The 2 nd Kyoto Univ. & National Taiwan Univ. (NTU) Symposium	National Taiwan University
2014	Aug. 18–21	Bogor, Indonesia	Diversity and Conservation of Asian Primates	Bogor Agricultural University
2014	May 5-6	Bordeaux, France	The 1 st Bordeaux-Kyoto Symposium	University of Bordeaux
2014	Mar. 21	Boston, MA, USA	Risk, Perception and response Conference	Harvard University
2014	Jan. 9–10	Kyoto, Japan	The 2 nd Kyoto-Bristol Symposium	University of Bristol
2013	Dec. 19–20	Taipei, Taiwan	The 1 st National Taiwan Univ. (NTU) & Kyoto Univ. Symposium	National Taiwan University
2013	Nov. 21–22	Zurich, Switzerland	The 1st Swiss-Kyoto Symposium	ETHZ, UZH, & EPFL
2013	Jan. 10-11	Bristol, UK	The 1st Bristol-Kyoto Symposium	University of Bristol
2012	Jul. 27	Kyoto, Japan	Health Concerns in the Wake of Tohoku Triple Disaster	Harvard University

Year	Date	Place	Title / Theme	Co-Organizers
2012	May 24-25	Bangkok, Thailand	Partnering Asian Academics toward Human Security Development	ASEAN University Network
2011	Dec. 15–16	Kyoto, Japan	The Culture of Chinese Characters	AEARU
2011	Sep. 7–9	Istanbul, Turkey	Innovative and Sustainable Development	Koç University
2010	Sep. 19-20	Nagoya, Japan	Biodiversity, Zoos and Aquariums: The Message from Animals	Port of Nagoya Public Aquarium & Nagoya Higashiyama Zoo
2010	Jun. 24–27	Xi'an, China	International Conference on High Resolution Digitization of Asian World Heritage	Xi'an Jiaotong University
2009	Dec. 11–13	Kyoto, Japan	New Horizons of Academic Visual- Media Practices	
2008	Dec. 5-6	Kyoto, Japan	Transforming Racial Images: Analyses of Representations	
2008	Oct. 9–11	Shanghai, China	Frontier Bioscience in Modern Medicine	Fudan University
2007	Jul. 26–28	Bandung, Indonesia	Active Geosphere Science	Bandung Institute of Technology
2007	Jun. 22–23	Kyoto, Japan	Integrating Global Environmental Studies towards Human Security	
2006	Nov. 23–25	Bangkok, Thailand	Towards Harmonious Coexistence within Human and Ecological Community on This Planet	
2005	Nov. 23–24	Bangkok, Thailand	Coexistence with Nature in a "Globalizing" World-Field Science Perspectives	Chulalongkorn Univ., Thammasat Univ., & Kasetsart Univ.
2005	Oct. 8–10	Beijing, China	Plant Sciences in Japan and China-from Genomics to Breeding	Chinese Academy of Agricultural Sciences
2005	Jan. 27–29	Singapore	Regulation of Cell Fate and Cell Function	The National University of Singapore
2003	Dec. 6–7	Ann Arbor, MI, USA	Self, Cognition, and Emotion	The University of Michigan
2002	Sep. 3-4	Montreal, Canada	Post-Petrofuels in the 21 st Century-Prospects in the Future of Biomass Energy	
2001	Nov. 28–30	London & Edinburgh, UK	The Changes in the Japanese Economy Facing the New Century	The Univ. of London & Univ. of Edinburgh
2001	Jan. 13	Santa Clara, CA, USA	Network and Media Computing	

KYOTO UNIVERSITY INTERNATIONAL SYMPOSIA





KYOTO UNIVERSITY

CONTACT

For Researchers

International Affairs Division

Yoshida-Honmachi, Sakyo-ku, Kyoto 606-8501

Tel: +81-75-753-2047

E-mail: ipromo[at]mail2.adm.kyoto-u.ac.jp

URL: www.kyoto-u.ac.jp/en www.oc.kyoto-u.ac.jp/en/

For Students

International Education and Student Mobility Division

Yoshida-Honmachi, Sakyo-ku, Kyoto 606-8501

Tel: +81-75-753-2543

E-mail: ryugak78[at]mail.adm.kyoto-u.ac.jp

URL: www.kyoto-u.ac.jp/en