KYOTO UNIVERSITY FACTS AND FIGURES

2012



 CONTENTS

 Chronological Table
 1

 Organization Chart
 4

 Staff and Students
 5

 Finance
 6

 University Facilities
 9

 Industry-Academia Collaboration
 10

 Academic Exchange Memoranda
 11

 Researchers from Abroad
 14

 Researchers going Abroad
 15

 Students from Abroad
 16

 Exchange of Researchers and Students
 18

 Kyoto University International Symposia
 19

 List of Overseas Offices and Facilities
 20

CHRONOLOGICAL TABLE

Year	Contents
1897	Founded as Kyoto Imperial University. College of Science and Engineering established.
1899	Colleges of Law and Medicine established. University Library and University Hospital established.
1906	College of Letters established.
1914	College of Science and Engineering divided into College of Science and College of Engineering.
1919	Colleges reorganized into five faculties under the new University Ordinance. The Faculty of Economics was established.
1923	Faculty of Agriculture established.
1926	Institute for Chemical Research established.
1939	Institute for Research in Humanities established.
1941	Chest Disease Research Institute and Institute of Atomic Energy established.
1944	Wood Research Institute established.
1946	Research Institute for Food Science established.
1947	Renamed Kyoto University
1949	Reorganized on four-year schooling basis (with the exception of six years for medicine) under the new education system. Faculty of Education established. Branch School established for general education of freshmen and sophomores.
1951	Disaster Prevention Research Institute established.
1953	Graduate courses under the new system were opened. Yukawa Institute for Theoretical Physics established.
1954	Branch School renamed College of Liberal Arts and Sciences.
1956	Institute for Virus Research established.
1960	Faculty of Pharmaceutical Sciences established.
1962	Institute of Economic Research established.
1963	Research Institute for Mathematical Sciences and Research Reactor Institute established.
1965	Center for Southeast Asian Studies established.
1966	Center for Student Health established.
1967	Primate Research Institute established.



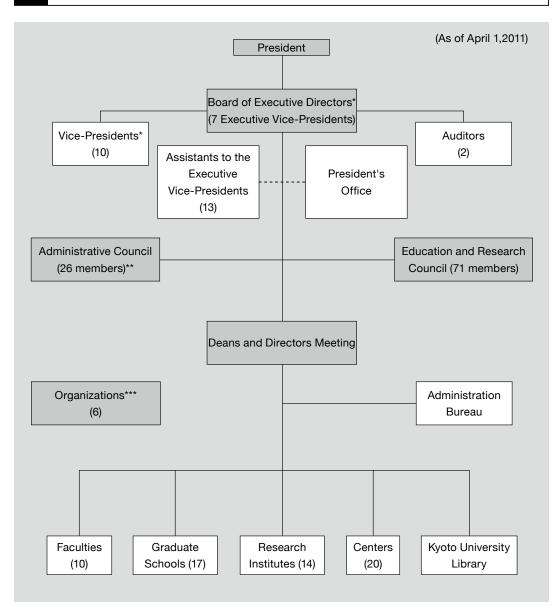
Year	Contents
1969	Data Processing Center established.
1971	Radioisotope Research Center established.
1972	Research Center for Sports Science established.
1975	College of Medical Technology established.
1976	Plasma Physics Laboratory and Radiation Biology Center established.
1977	Environment Preservation Center and Center for Archaeological Operations established.
1978	Educational Center for Information Processing established.
1980	Research Center for Biomedical Engineering established.
1981	Radio Atmospheric Science Center established.
1986	Center for African Area Studies established.
1988	Center for Molecular Biology and Genetics established.
1990	Center for Student Exchange established.
1991	Graduate School of Human and Environmental Studies and Center for Ecological Research established.
1992	College of Liberal Arts and Sciences reorganized and renamed Faculty of Integrated Human Studies.
1994	Research Center for Higher Education established.
1995	Venture Business Laboratory established.
1996	Graduate School of Energy Science established. Institute of Atomic Energy and Plasma Physics Laboratory merged into the Institute of Advance Energy. Student Counseling Center was established.
1997	Kyoto University Museum was established. The Educational Center for Information Processing reorganized and renamed Center for Information and Multimedia Studies.
1998	Graduate School of Asian and African Area Studies and Graduate School of Informatics established. Chest Disease Research Institute reorganized and renamed Institute for Frontier Medical Sciences. Research Center for Biomedical Engineering closed.
1999	Graduate School of Biostudies and Couseling Center established. Student Counseling Center was closed.
2000	Radio Atmospheric Science Center reorganized and renamed Radio Science Center for Space and Atmosphere. University Archives were established.
2001	International Innovation Center was established. Research Institute for Food Science closed. Center for Data Collection and Analysis established.



Year	Contents		
2002	Graduate School of Global Environmental Studies established. Center for Data Processing and Center for Information and Multimedia Studies reorganized and renamed Academic Center for Computing and Multimedia Studies. Research Center for Low Temperature and Materials Sciences and Fukui Institute for Fundamental Chemistry established.		
2003	Research Center for Sports Science closed. Seto Marine Biological Laboratory, University Forest, Subtropical Plant Institute and Fisheries Research Station merged into the Field Science Education and Research Center. Research Center for Higher Education reorganized and renamed Center for the Promotion of Excellence in Higher Education. Institute for the Promotion of Excellence in Higher Education. School of Medical Technology merged into Graduate School of Medicine.		
2004	Kyoto University incorporated in accordance with the National University Corporation Law.		
	Wood Research Institute and Radio Science Center for Space and Atmosphere unified as Research Institute for Sustainable Humanosphere. Center for Southeast Asian Studies given Institute status. Center for Molecular Biology and Genetics and Center for Data Collection and Analysis closed.		
2005	Organization for the Promotion of International Relations, Environment, Safety, and Health Organization, International Innovation Organization, Institute for Information Management and Communication, and Library Network established. Center for Student Exchange reorganized and renamed International Center.		
2006	School of Government established. Graduate School of Management established. Center for Integrated Area Studies established. Nano Medicine Merger Education Unit established. Institute of Sustainability Science established. Kyoto University Pioneering Research Unit for Next Generation established. Center for Women Researchers established.		
2007	Kokoro Research Center established. Advanced Medical Engineering Research Unit established. Career-Path Promotion Unit for Young Life Scientists established. College of Medical Technology closed. International Innovation Organization reorganized and renamed Kyoto University Office of Society- Academia Collaboration for Innovation. International Innovation Center reorganized and renamed Innovative Collaboration Center. Institute for Integrated Cell-Material Sciences established.		
2008	Wildlife Research Center established. Center for Archaeological Operations reorganized and renamed Center for Cultural Heritage Studies. Unit of Synergetic Studies for Space established. Education Unit for Global Leaders in Advanced Engineering and Pharmaceutical Sciences established.		
2009	Young Researcher Development Center established.		
2010	Center for the Promotion of Interdisciplinary Education and Research established. Center for iPS Cell Research and Application established. Innovative Collaboration Center closed (merged with Office of Society-Academia Collaboration for Innovation). Nano Medicine Merger Education Unit closed. Advanced Medical Engineering Research Unit closed. Career-Path Promotion Unit for Young Life Scientists closed. Micro/Nano Fabrication Hub in Kyoto Univ. established.		
2011	Radioisotope Research Center closed (merged with Environment, Safety, and Health Organization). Environment Preservation Center closed (merged with Environment, Safety, and Health Organization). International Center closed (merged with Organization for the Promotion of International Relations). Center for Student Health closed (merged with Environment, Safety, and Health Organization). Institute of Sustainability Science closed. Kyoto University Pioneering Research Unit for Next Generation closed.		



ORGANIZATION CHART



- * Each of the (Executive) Vice-Presidents is in charge of a different area of university affairs.
- ** 24 members, 12 of whom are Kyoto University faculty and staff.
- *** Including the Organization for the Promotion of International Relations.



STAFF AND STUDENTS

UNIVERSITY STAFF (As of May 1, 2011)

Position	Number
President	1
Executive Directors	7
Auditors	2
Professors	1,037
Associate Professors	784
Senior Lecturers	164
Assistant Professors	883
Sub-Total	2,878
Non-teaching Staff	2,567
Specialist Staff	3
Total	5,448

ENROLLMENT

(As of May 1 of each year)

Academic Year	Undergraduate	Graduate	Total
2011	13,537	9,282	22,819
2010	13,473	9,314	22,787
2009	13,417	9,319	22,736
2008	13,399	9,308	22,707

NUMBER OF GRADUATES

Academic Year	Undergraduates	Gradu	uates	Total
Academic rear	Undergraduates	Master's Course	Doctoral Course	IOLAI
2010	2,842	2,188	688	5,718
2009	2,825	2,170	755	5,750
2008	2,866	2,143	783	5,792
2007	2,860	2,166	756	5,782

NUMBER OF DEGREES CONFERRED

Academic Year	Master's Degree	Doctoral Degree	
Academic real	Master's Degree	New System	
2010	2,188	776	
2009	2,170	870	
2008	2,143	910	
2007	2,166	909	

Note: Doctoral Degree, Old System (1897-1957) Total 9,651

NUMBER OF PROFESSIONAL DEGREES CONFERRED

Academic Year	Graduates	
	Law School	202
2010	School of Public Health	28
2010	School of Government	50
	Graduate School of Management	66
	Law School	192
2009	School of Public Health	38
2009	School of Government	42
	Graduate School of Management	71
	Law School	187
2008	School of Public Health	32
2006	School of Government	41
	Graduate School of Management	54



FINANCE

Consolidated Revenues and Expenses in Net Assets

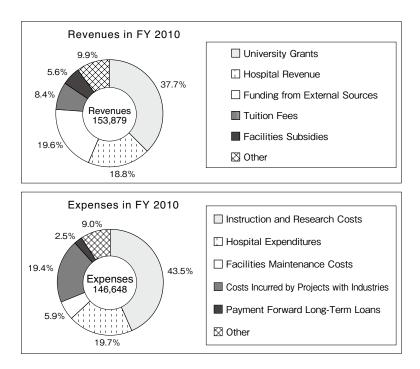
The following charts show Kyoto University's total revenues and expenses for the 2010 fiscal year. They also identify the major components of these revenues and expenses. Kyoto University has several revenue sources, the largest of which are university administration grants. The largest expense is the instruction and research. All other expenses are incurred in supporting instruction and research and in funding Kyoto University's public service activities.

Revenues	in F	Y 2	010
----------	------	-----	-----

Unit: million yen	million US dollar*	
58,000	746.46	37.7%
28,946	372.54	18.8%
30,211	388.82	19.6%
12,831	165.14	8.4%
8,633	111.11	5.6%
15,258	196.37	9.9%
153,879	1980.42	
	58,000 28,946 30,211 12,831 8,633 15,258	58,000 746.46 28,946 372.54 30,211 388.82 12,831 165.14 8,633 111.11 15,258 196.37

Expenses in FY 2010

	Unit: million yen	million US dollar*	
Instruction and Research costs	63,826	821.44	43.5%
Hospital Expenditures	28,777	370.36	19.7%
Facilities Maintenance Costs	8,633	111.11	5.9%
Costs Incurred by Projects with Industries	28,434	365.95	19.4%
Payment Forward Long-term Loans	3,725	47.94	2.5%
Other	13,253	170.57	9.0%
Total	146,648	1887.36	





_

Assets	Category	Unit: million yen	million US dollar*
	Fixed assets	411,979	5,302.18
	Land	166,578	2,143.86
	Buildings	205,597	2,646.04
	Accumulated depreciation	▲ 64,636	▲ 831.87
	Structures	15,407	198.29
	Accumulated depreciation	▲ 5,429	▲ 69.87
	Accumulated impairment loss	▲ 1	▲ 0.01
	Equipment & furnishings	110,633	1,423.85
	Accumulated depreciation	▲ 67,912	▲ 874.03
	Books	33,075	425.68
	Art & other valuables	751	9.67
	Construction in progress	2,252	28.98
	Patents	87	1.12
	Leaseholds	1,260	16.22
	Software	189	2.43
	Investment securities	8,613	110.85
	Long-term savings	4,600	59.20
	Other fixed assets	915	11.78
	Current assets	44,098	567.54
	Cash & bank savings	12,055	155.15
	Accounts receivable of student payments	277	3.56
	Reserve for uncollectable payments	▲ 78	▲ 1.00
	Accounts receivable of hospital revenue	6,108	78.61
	Reserve for uncollectable payments	▲ 462	▲ 5.95
	Accrued revenue	1.664	21.42
	Marketable securities	24.002	308.91
	Inventories	26	0.33
	Medicine & supplies	364	4.68
	Other current assets	142	1.83
	Total assets	456,077	5,869.72

*US 1 = 477.7 (Exchange rate for Nov. 2011)

Kyoto University 7

Liabilities	Category	Unit: million yen	million US dolla
	Fixed liabilities	108,211	1,392.68
	Contra accounts for services & assets	75,197	967.79
	Long-term Blance of donations	126	1.62
	Long-term loans payable to the Center for National University Finance and Management	16,123	207.50
	Long-term loans payable	2,755	35.46
	Long-term accrued amount payable	13,899	178.88
	Decommissioning liabilities	5	0.06
	Other fixed liabilities	106	1.36
	Current liabilities	56,169	722.90
	Grants for administrative services carry over	5,265	67.76
	Blance of donations	14,335	184.49
	Funds for research & other entrusted activities	4,607	59.29
	Current portion of loans payable to the Center for National University Finance and Management	2,568	33.05
	Current portion of long-term loans payable	413	5.32
	Accrued amount payable	23,174	298.25
	Decommissioning liabilities	4	0.05
	Other current liabilities		74.68
	Total liabilities	164,380	2,115.57
Net Assets	Category	Unit: million yen	million US dolla

Net Assets	Category	Unit: million yen	million US dollar*
	Capital	244,526	3,147.05
	National government investments	244,526	3,147.05
	Capital surplus	20,290	261.13
	Capital surplus	81,447	1,048.22
	Accumulated depreciation charged to capital surplus	▲ 61,148	▲ 786.98
	Accumulated impairment loss charged to capital surplus	▲ 9	▲ 0.12
	Retained earnings	26,881	345.96
	Carried forward accumulated reserve	25,947	333.94
	Unappropriated retained earnings	934	12.02
	Net assets	291,697	3,754.14

Total liabilities & net assets456,0775,869.72

*US \$ 1 = ¥77.7 (Exchange rate for Nov. 2011)

Statement of Income

2010 Fiscal Year

	_		
Ordinary Expenses	Category	Unit: million yen million US dolla	
	Operating expenses	132,374	1,703.66
	Education expenses	5,180	66.67
	Research expenses	22,149	285.06
	Expenses for medical practice	19,089	245.68
	Support for education & research	3,060	39.38
	Expenses for entrusted activities	21,349	274.76
	Personnel expenses	61,547	792.11
	Management costs	4,203	54.09
	Finance costs	1,162	14.95
	Miscellaneous losses	18	0.23
	Total ordinary expenses	137,757	1,772.93



Ordinary Revenues	Category	Unit: million yen	million US dollar'
	Revenue from grants for administrative services	48,498	624.17
	Revenues from tuition and fees	13,686	176.14
	Hospital revenues	29,656	381.67
	Revenues from entrusted activities	20,519	264.08
	Revenues from donations	4,335	55.79
	Contra account for services & assets	7,828	100.75
	Other revenues	14,580	187.64
	Total ordinary revenues	139,102	1,790.24
Ordinary profit		1,344	17.30
Extraordinary loss		482	6.20
Extraordinary income	e	20	0.26
Withdrawals from the	e accumulated reserve for education & research	52	0.67
	·		
Total income for the	year	934	12.02

*US \$ 1 = ¥77.7 (Exchange rate for Nov. 2011)

UNIVERSITY FACILITIES

Library Collection

As of March 31, 2011

	Nu	mber of Boc	oks	Number of Magazines and Periodicals		
	Japanese International Total			Japanese	International	Total
Main University Library	614,537	254,781	869,318	14,130	9,484	23,614
Other University Libraries and Reference Rooms	2,733,201	2,870,195	5,603,396	47,069	47,186	94,255
Combined Total	3,347,738	3,124,976	6,472,714	61,199	56,670	117,869

Number of Visitors to the Kyoto University Museum

	P	aying Visitor	Non-Paying	Total	
	Individuals	Groups	Sub-total	Visitors	TOLAI
2006	17,224	3,748	20,972	17,251	38,223
2007	15,351	1,300	16,651	19,419	36,070
2008	14,487	662	15,149	22,029	37,178
2009	13,843	916	14,759	20,243	35,002
2010	20,840	1,030	21,870	30,358	52,228

Number of Visitors to the Seto Marine Biological Laboratory Aquarium

	Individuals	Groups	Paying Visitors	Non-Paying Visitors	Total
2006	52,265	2,759	55,024	6,389	61,413
2007	56,725	2,316	59,041	6,722	65,763
2008	55,910	3,227	59,137	7,274	66,411
2009	52,483	2,621	55,104	7,581	62,685
2010	54,608	2,942	57,550	7,076	64,626

Kyoto University Hospital

Statistics for 2010

Number of Beds	Number of Inpatients	Number of Outpatients	
1,121	362,274	645,662	

Invention Disclosure

FY	Number of Invention Disclosure Forms Submitted
2004	524
2005	454
2006	392
2007	390
2008	405
2009	405
2010	396

Fiscal Year (FY): April 1-March 31

Patent

	DOME	STIC	FOR	EIGN
FY	Number of Patent Applications	Number of Patents Issued	Number of Patent Applications ¹	Number of Patents Issued ²
2004	287 (149)	2 (0)	68 (33)	0 (0)
2005	316 (170)	14 (2)	218 (116)	0 (0)
2006	275 (184)	14 (7)	239 (130)	9 (6)
2007	185 (135)	20 (12)	240 (137)	9 (8)
2008	219 (154)	22 (10)	221 (99)	26 (18)
2009	231 (166)	45 (21)	224 (107)	37 (17)
2010	230 (169)	68 (38)	261 (150)	41 (25)
Total		216 (97)		131 (80)

Fiscal Year (FY): April 1 - March 31 The Number of joint applications or co-owned patents is shown in brackets ¹ Including patent applications under the PCT or EPC ² Of these, 306 are applications filed in accordance to the EPC (9 applications which could be applicable to 34 designated countries)

Exploitation of Intellectual Property

	PATE	INTS	COPYR	IGHTS ¹	RESEARCH	MATERIALS	TOTAL
FY	Number of Licenses ²	Revenue ³	Number of Licenses ²	Revenue ³	Number of Licenses ²	Revenue ³	Revenue ³
2004	0	0	4	5,380	1	12,329	17,709
2005	15	9,814	12	12,965	0	0	22,779
2006	19	17,002	7	6,453	1	10,500	33,955
2007	34	23,694	7	12,904	15	19,242	55,840
2008	47	48,424	7	6,812	38	47,217	102,453
2009	58	65,432	8	3,675	46	23,917	93,024
2010	59	154,575	6	2,182	28	15,865	172,622

Fiscal Year (FY): April 1-March 31

Databases and computer programs or digital content (except research papers, books, or reports)

² Including assignment ³ Unit/thousand yen

Collaborative Research

FY	Number of Projects	Revenue ¹
2004	378	1,726,933
2005	504	2,174,118
2006	643	2,987,601
2007	766	3,469,663
2008	820	3,903,903
2009	813	5,613,524
2010	861	6,231,529

Fiscal Year (FY): April 1-March 31 ¹Unit/thousand yen

10 Kyoto University

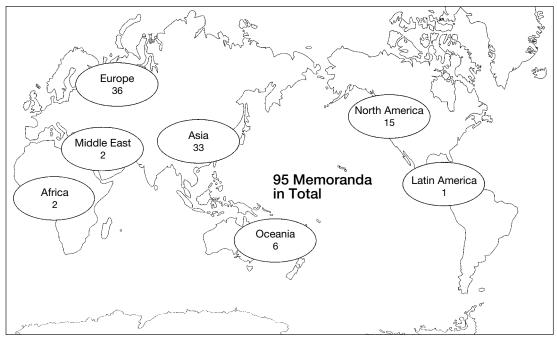
Sponsered Research

FY	Number of Projects	Revenue ¹
2004	607	8,140,972
2005	664	9,282,207
2006	707	11,795,015
2007	698	10,903,624
2008	684	12,729,587
2009	728	14,137,356
2010	780	11,626,147

Fiscal Year (FY): April 1-March 31 ¹Unit/thousand yen



Distribution Map of Partner Universities and Consortia



Kyoto University has concluded general memoranda for academic exchange and cooperation with 91 universities, three university alliances, one national research academy as indicated below.

(As of December 31, 2011)

Country / Region	Universities	year of conclusion	☆
	University of Qeensland	1981	
	University of Melbourne	1997	☆
Australia	University of New South Wales	1998	*
	University of Sydney	1999	*
	Australian National University	2008	☆
Austria	University of Vienna	1993	☆
Belgium	Universit catholique de Louvain	1997	☆
	University of Tronto	1991	☆
Canada	La Conference des Recteurs et des Principaux des Universites du Quebec	1994	☆
	University of Waterloo	2003	☆
	Northwest University (西北大学)	1980	
	Wuhan University(武漢大学)	1980	☆
	Peking University (北京大学)	1983	☆
	Tsinghua University (清華大学)	1998	☆
	Fudan University(復旦大学)	2002	☆
China	Zhejiang University(浙江大学)	2003	☆
	University of Science and Technology of China (中国科学技術大学)	2005	≯
	Hong Kong University of Science and Technology(香港科技大学)	2005	☆
	Nanjing University (南京大学)	2006	☆
	Shanghai Jiao Tong University (上海交通大学)	2008	☆
	Xi'an Jiaotong University (西安交通大学)	2008	☆



Country / Region	Universities	year of conclusion	*
Czech	Charles University	1990	
Egypt	The Egyptian Academy of Science, Research and Technology	2011	
Finland	University of Helsinki	2011	☆
	Université de Paris 7	1979	
	Union des Universités de Strasbourg	1996	*
	Le Consortium des universités de Grenoble (Grenoble I -		
France	Université Joseph Fou-rier, Grenoble II - Université Pierre	0000	
	Mendes France, Grenoble III - Université Stendhal and	2000	☆
	Institut National Polytechnique de Grenoble)		
	Ecole Normale Supérieure	2009	☆
	Free University of Berlin	1984	☆
	Ludwig-Maximilians-University of Munich	1989	☆
	Rhenish Friedrich-Willhelm University of Bonn	1990	☆
Carmany	Rupert Charles University of Heidelberg	1990	☆
Germany	Humboldt University Berlin	1998	☆
	Technische Universität München	2006	☆
	Georg-August-Universität Göttingen	2011	☆
	Karlsruhe Institute of Technology	2011	☆
	Bandung Institute of Technology	2006	
Indonesia	Indonesian Institute of Science (LIPI)	2006	
	University of Indonesia	2008	
Israel	Tel Aviv University	1999	☆
	University of Siena	1989	
Italy	University of Bologna	1995	
	University of Pisa	2001	
	Kyungpook National University (慶北大学校)	1984	☆
	Seoul National University (ソウル大学校)	1991	☆
	Yonsei University(延世大学校)	1998	☆
Korea	Korea University(高麗大学校)	2002	☆
	Korea Advanced Institute of Science and Technology(韓国科学技術院)	2005	
	Pohang University of Science and Technology (浦項工科大学校)	2007	☆
Laos	National University of Laos	2002	
Malaysia	University of Malaya	2008	
Mexico	University of Guadalajara	1983	☆
	Leiden University	1997	☆
Netherlands	University of Utrecht	1997	☆
New Zealand	University of Auckland	1997	\$
Russia	Moscow M.V. Lomonosov State University	1987	
Singapore	National University of Singapore	1999	☆
Sudan	University of Khartoum		~
Juuan	Swiss Federal Institute of Technology Zurich	2001	
Switzerland	University of Lausanne	1989 1997	~
	Stockholm University		*
Sweden	Uppsala University	1997 1997	☆ ☆
	Royal Institute of Technology	2005	ਸ ☆
	National Taiwan University (国立台湾大学)	2005	¥ ☆
Taiwan	National Taiwan Oniversity (国立吉湾大学) National Tsing Hua University (国立清華大学)	2005	
	Narional Ising Hua University (国立清華大子) Kasetsart University	1984	*
Thailand		2005	☆ ☆
	Thammasat University Chulalongkorn University	2005	
Turkov	Koc University		☆
Turkey	roç University	2011	☆



Country / Region	Universities	year of conclusion	*
	University of Sussex	1989	☆
	University of Oxford	1991	
	University of Cambridge	1997	
	University of Nottingham	1999	
U.K.	University of Edinburgh	2005	*
	University of Sheffield	2006	*
	University of Manchester	2006	☆
	University of Bristol	2011	
	Institute of Education, University of London	2011	
	Wayne State University	1985	
	Stanford University	1989	
	University of California	1990	☆
	University of California, Davis	2011	
	Polytechnic University	1990	
U. S. A.	Brown University	1992	
0. S. A.	George Washington University	1998	☆
	Tufts University	1998	
	University of Pennsylvania	1999	*
	University of Hawai'i	2003	☆
	University of Michigan	2003	
	University of Washington	2011	☆
	Vietnam National University, Hanoi	2007	
Vietnam	Hue University	2007	
	Hanoi University of Technology	2009	
Others	United Nations University (国際連合大学)	2005	
Oulers	ASEAN University Network(AUN)(アセアン大学連合)	2009	

☆ General Memorandum and Student Exchange Agreement

Universities with Student Exchange Agreement Only: University of Hong Kong (2007) Chinese University of Hong Kong (2007) Fondation Nationale des Sciences Politiques (Science Po) パリ政治学院 (2009) University of Birmingham (2011) University of Newcastle (2011)

 \Rightarrow Individual faculties, graduate schools, institutes and centers of Kyoto University also have direct agreements with a broad range of institutions abroad. Details are available online.





RESEARCHERS FROM ABROAD

Coun	Countries and Regions			
	Bangladesh	22		
	Bhutan	9		
	Brunei	1		
	Cambodia	5		
	China	502		
	India	76		
	Indonesia	90		
	Korea	297		
	Laos	10		
ASIA	Malaysia	47		
	Myanmar	5		
	Nepal	11		
	Pakistan	5		
	Philippines	25		
	Singapore	26		
	Sri Lanka	6		
	Taiwan	161		
	Thailand	95		
	Viet Nam	45		
NORTH	Canada	56		
AMERICA	U.S.A	563		
	Argentine	2		
	Brazil	5		
LATIN	Chili	5		
AMERICA	Colombia	7		
AIVIENICA	Costa Rica	1		
	Mexico	5		
	Peru	3		
	Albania	1		
	Austria	24		
	Belgium	14		
	Bulgaria	2		
	Croatia	5		
	Czech	16		
EUROPE	Denmark	9		
	Estonia	3		
	Finland	19		
	France	202		
	Germany	179		
	Greece	13		
	Hungary	16		
	Iceland	3		
T Ia a manual a am	of researchers from abrea			

(April 2010-March 2011)

Coun	Number of Researchers	
	Ireland	2
	Italy	74
	Lithuania	6
	Luxembourg	1
	Netherlands	48
	Norway	6
	Poland	19
	Portugal	6
EUROPE	Romania	4
LUNUFL	Russia	38
	Slovakia	3
	Slovenia	3
	Spain	33
	Sweden	23
	Switzerland	40
	U.K.	169
	Ukraine	5
	Uzbekistan	2
OCEANIA	Australia	61
OCLANIA	New Zealand	15
	Iran	10
	Israel	27
MIDDLE	Lebanon	1
EAST	Oman	3
LAST	Syria	1
	Turkey	10
	United Arab Emirates	4
	Algeria	1
	Democratic Republic of the Congo	3
	Egypt	24
	Ethiopia	1
AFRICA	Ghana	4
	Guinea	2
	Kenya	10
	Madagascar	1
	Senegal	1
	South Africa	2
	Sudan	1
	Tanzania	6
	Uganda	3
	Total	3,264

The number of researchers from abroad doing research at Kyoto University, irrespective of their length of stay.



RESEARCHERS GOING ABROAD

Country / Region		Number of Researchers	
	Bangladesh	30	
·	Bhutan	30	
-	Brunei	3	
-	Cambodia	28	
	China	902	
-	India	125	
	Indonesia	251	EU
	Korea	540	
	Laos	74	
ASIA	Malaysia	169	
	Mongolia	10	
	Myanmar	14	
	Nepal	26	
	Pakistan	3	
-	Philippines	60	
	Singapore	141	
-	Sri Lanka	10	
ł	Taiwan	306	loc
-	Thailand	353	
-			
NODTU	Viet Nam	212	
NORTH	Canada	203	
AMERICA	U.S.A	1,582	
-	Argentine	13	
	Barbados	1	MI
	Bolivia	1	
	Brazil	29	
	Chili	15	
LATIN	Costa Rica	1	
AMERICA	Ecuador	2	
	Guatemala	1	
-	Jamaica	2	
-	Mexico	30	
	Peru	23	
	Uruguay	1	
	Armenia	2	
	Austria	89	
	Belarus	1	
	Belgium	47	
	Bulgaria	10	
	Croatia	19	
-	Cyprus	1	
-	Czech	53	
ŀ	Denmark	43	
-		31	AF
ŀ	Finland		
	France	407	
EUROPE	Georgia	1	
	Germany	367	
-	Greece	30	
	Hungary	31	
	Iceland	7	
	Ireland	15	
·	Italy	192	
	Kazakhstan	3	
-		1	
ŀ	Latvia		
-	Lithuania	2	
ľ	Malta	3	
ŀ			
	Macedonia Netherlands	<u> </u>	01

(April 2010-March 2011)

	(, ipin 201	
Cc	ountry / Region	Number of
	Researchers	
	Norway	25
	Poland	49
	Portugal	49
	Romania	2
	Russia	30
	Serbia	3
EUROPE	Slovakia	6
LUNUFL	Slovenia	6
	Spain	129
	Sweden	109
	Switzerland	127
	U.K.	292
	Ukraine	5
	Uzbekistan	5
	Australia	187
	Fiji	4
	Kiribati	1
OCEANIA	New Zealand	26
	Palau	1
	Papua New Guinea	2
	Vanuatu	2
	Iran	2
	Israel	12
	Jordan	2
	Lebanon	2
MIDDLE	Qatar	2
EAST	Saudi Arabia	4
	Syria	1
	Turkey	46
	United Arab Emirates	7
	Algeria	2
	Botswana	9
	Burkina Faso	1
	Cameroon	20
	Democratic Republic	
	of the Congo	11
	Egypt	20
	Ethiopia	8
	Gabon	5
	Gambia	1
	Ghana	8
	Guinea	6
	Kenya	22
AFRICA	Madagascar	3
	Morocco	2
	Namibia	11
	Niger	17
	Nigeria	1
	Rwanda	2
	Senegal	1
	South Africa	28
	Sudan	1
	Tanzania	21
	Tunisia	3
	Uganda	10
	Zambia	9
Others		2
5	Total	8,006
	10101	0,000

The number of researchers going abroad to do research, irrespective of their length of stay.



STUDENTS FROM ABROAD

(As of May 1, 2011)

Classification Produ- ates Under Auditors Mater's Course Doctoral Poles- Sional Course Research Students Total Bangladesh 2 12 3 17 Bangladesh 2 12 3 17 Cambodia 2 12 3 17 Cambodia 2 2 3 4 2 699 Course Course 78 66 92 699 East Timor 3 10 39 4 3 55 Indonesia 3 10 39 4 2 34 Malaysia 1 1 7 23 2 134 Malaysia 1 1 4 16 1 2 31 Pakistan 2 2 3 1 22 13 3 Mangolia 1 4 16 1 1 3 10 Marcetan 2 2 3 <										. ,
Country Region grade- ates Auditors Master's Doctoral Course Protes- Course Auditors Students Iotal Bangladesh 2 1 1 1 1 1 1 Bangladesh 2 12 3 17 1 1 1 Cambodia 4 4 4 4 4 4 China 83 9 249 222 38 6 92 699 Indionesia 3 10 39 3 55 5 48 111 10 4 20 23 Laos - - 44 - - 4 Malaysia 1 1 7 73 11 2 11 Malaysia 1 2 3 1 4 16 1 22 Singapore 2 1 4 16 1 2 13 10 AMERIC		Classification				Grad			Research	
Bangladesh 2 12 3 17 Brunei 0 1 1 1 1 Cambodia 83 9 249 222 38 6 92 699 East Timor 1 1 1 1 1 1 1 India 3 10 39 3 55 5 48 111 10 4 20 253 Laos - 4 - 4 - 4 Malaysia 1 1 7 23 2 34 Mongolia 3 2 3 1 2 1 Malaysia 2 2 3 1 2 13 Pakistan 2 3 1 4 16 1 22 Singapore 2 4 3 10 4 3 10 AMERICA US.A 5 11 3	Country/Re	egion	gradu- ates	Auditors	Master's Course	Doctoral Course	sional	Auditors	Students	Total
Brunei - - 1 - - 1 Cambodia - - 4 - 4 China 83 9 249 222 38 6 92 6699 East Timor - - - 1 1 1 India 3 10 39 - 3 55 Korea 55 5 48 111 10 4 20 253 Laos 1 1 7 23 - 2 34 Malaysia 1 1 7 23 - 2 34 Malaysia 1 4 16 - 1 1 2 35 Philippines 1 4 16 - 1 4 3 10 Argentine 2 20 37 11 2 11 83 10 Argentine 2		Bangladesh			2	12			3	17
China 83 9 249 222 38 6 92 669 East Timor - - 1 1 1 1 India 3 10 39 - 3 55 Korea 55 5 48 11 10 4 20 253 Laos - 4 - 2 3 1 2 11 Malaysia 1 1 7 23 - 2 11 Magonia 3 2 3 1 2 11 Maysia 2 3 - 1 2 11 Magonia 1 4 16 - 1 2 3 Singapore 2 1 4 1 4 3 10 Agentine 1 2 3 10 3 10 America 1 1 4 2						1				1
East Timor Image: Constraint of the second sec		Cambodia				4				4
East Timor Image Image <thimage< th=""> Image Image</thimage<>		China	83	9	249	222	38	6	92	699
India 3 13 6 22 Indonesia 3 10 39 3 55 Korea 55 5 48 111 10 4 20 253 Laos - 4 - 4 - 4 Malaysia 1 1 7 23 2 34 Malaysia 1 1 2 3 1 2 11 Manmar 2 3 - 1 3 5 5 Philippines 1 4 16 1 2 13 Pakistan 2 20 37 11 2 13 Taiwan 2 20 37 11 2 14 Taiwan 2 20 37 11 2 14 A 5 11 3 10 3 19 Arentine 1 2 3 <td< td=""><td></td><td>East Timor</td><td></td><td></td><td></td><td></td><td></td><td></td><td>1</td><td></td></td<>		East Timor							1	
Korea 55 5 48 111 10 4 20 253 ASIA Malaysia 1 1 7 23 2 34 Malaysia 1 1 7 23 1 2 34 Nepal 2 3 1 2 11 Myanmar 2 34 1 2 34 Nepal 2 3 1 2 1 1 2 1 1 2 1 1 2 1 1 2 1 3 1 2 1 1 2 1 1 1 2 1 3 1 2 1 3 1 <					3	13			6	22
ASIA ASIA ASIA Malaysia Malaysia Mongolia 3 1 1 Mongolia 3 2 3 1 4 3 1 4 3 1 4 2 3 1 4 3 1 4 2 3 1 4 3 1 4 2 4 3 1 4 3 1 4 2 4 3 1 4 3 1 4 3 1 4 3 1 4 3 1 4 3 1 4 3 1 4 4 5 1 4 3 1 4 3 1 4 4 5 1 5 1 1		Indonesia	3		10	39			3	55
ASIA Laos 4 4 4 Malaysia 1 1 7 23 1 2 34 Mongolia 3 2 3 1 2 11 Myanmar 2 3 1 2 13 Pakistan 2 3 - 5 Philippines 1 4 16 1 222 Singapore 2 - 1 - 3 - 1 4 Taiwan 2 20 37 11 2 11 83 NORTH Canada 1 4 2 3 10 America 1 4 2 3 10 4 Agentine 1 2 1 4 6 Ver Nam 2 836 1 1 4 Margolia 1 4 2 3 10 Ameretine 1		Korea	55	5	48	111	10	4	20	253
Mongolia 3 2 3 1 2 11 Myanmar 2 3 2 7 Nepal 2 3 2 7 Pakistan 2 3 5 1 4 16 1 2 13 Pakistan 2 3 1 4 16 1 2 13 Singapore 2 1 4 16 1 2 11 83 Thailand 7 2 8 36 1 1 56 Thailand 7 2 8 30 4 2 48 America 0.5 11 3 19 3 19 America 1 1 2 14 4 6 Colombia 1 1 1 2 18 1 1 Marcia 1 1 1 1 1 1 1		Laos				4				
Mongolia 3 2 3 1 2 11 Myanmar 2 3 2 7 Nepal 2 3 2 7 Pakistan 2 3 5 1 4 16 1 2 13 Pakistan 2 3 1 4 16 1 2 13 Singapore 2 1 4 16 1 2 11 83 Thailand 7 2 8 36 1 1 56 Thailand 7 2 8 30 4 2 48 America 0.5 11 3 19 3 19 America 1 1 2 14 4 6 Colombia 1 1 1 2 18 1 1 Marcia 1 1 1 1 1 1 1	4.014	Malaysia	1	1	7	23			2	34
Myanmar 2 3 2 7 Nepal 2 9 2 13 Pakistan 2 3 12 13 Philippines 1 4 16 1 22 Singapore 2 1 4 1 22 Singapore 2 20 37 11 2 11 83 SriLanka 3 11 4 2 3 10 Viet Nam 2 8 36 1 1 5 60 Viet Nam 2 8 30 4 2 2 48 Argentine 1 4 2 3 10 14 Argentine 1 1 2 11 4 Bolivia 1 1 1 2 18 Chile 1 1 1 1 1 Evador 1 1 1 1	ASIA		3		2		1		2	11
Nepal 2 9 2 13 Pakistan 2 3 5 5 Philippines 1 4 16 11 22 Singapore 2 1 1 4 3 Sri Lanka 2 20 37 111 2 11 83 Thailand 7 2 8 36 1 1 5 60 Viet Nam 2 0 37 11 2 11 83 America 1 4 2 3 10 3 19 America 1 4 2 3 10 3 19 America 1 1 2 1 4 6 6 10 1 1 4 6 6 1 1 1 1 11 1 1 1 1 1 1 1 1 1 1 1						3				7
Pakistan 2 3 5 Philippines 1 4 16 1 22 Sri Lanka 2 20 37 11 211 83 Thailand 7 2 8 36 1 1 560 Viet Nam 2 8 30 4 2 2 48 NORTH Canada 1 4 2 3 10 Argentine 1 4 2 3 10 3 Argentine 1 6 9 2 18 4 Chile 1 1 4 6 6 1 1 Brazil 1 6 9 2 18 6 6 1		Nepal								13
Philippines 1 4 16 1 22 Singapore 2 1 1 3 3 Sri Lanka 3 11 4 3 11 4 Taiwan 2 20 37 11 2 11 83 Thailand 7 2 8 36 1 1 5 60 Viet Nam 2 8 30 4 2 2 48 Argentine 1 4 2 3 10 AMERICA U.S.A. 1 1 3 19 Argentine 1 1 2 1 4 Bolivia 1 1 1 4 6 Colombia 1 1 1 1 1 1 Gatemala 1 1 1 1 1 1 1 Honduras 1 1 1 1 1		Pakistan		1						
Singapore 2 1 3 3 Sri Lanka 3 1 4 Taiwan 2 20 37 11 2 11 83 Thailand 7 2 8 36 1 1 5 60 Viet Nam 2 8 30 4 2 2 48 America 1 4 2 3 10 3 10 America 1 4 2 1 48 3 10 3 10 Argentine 1 4 2 3 10 3 19 Argentine 1 1 4 6 3 10 1 <td></td> <td></td> <td></td> <td>1</td> <td></td> <td></td> <td></td> <td></td> <td>1</td> <td>22</td>				1					1	22
Sri Lanka 1 4 Taiwan 2 20 37 11 2 11 83 Thailand 7 2 8 36 1 1 5 60 Viet Nam 2 8 30 4 2 2 48 NORTH Canada 1 4 2 3 10 AMERICA U.S.A. 5 11 3 19 Argentine 1 2 1 4 Bolivia 1 1 4 6 Colombia 1 1 1 1 1 Merica 1 1 1 1 1 Galador 1 1 1 1 1 Marcia 1 1			2	1						
Thailand 7 2 8 36 1 1 5 60 Viet Nam 2 8 30 4 2 2 48 AMERICA Canada 1 4 2 3 10 AMERICA U.S.A. 5 11 3 19 Argentine 1 - 2 1 4 Birazil 1 6 9 2 18 Chile 1 1 4 6 6 Colombia 1 1 4 6 Colombia 1 1 1 1 1 Ecuador 1 1 1 1 1 1 Gatemala 1 1 1 7 1 1 1 Honduras 1 1 1 1 1 1 1 Quay 1 1 1 1 1 1 1 <td></td> <td></td> <td></td> <td></td> <td></td> <td>3</td> <td></td> <td></td> <td>1</td> <td>4</td>						3			1	4
Viet Nam 2 8 30 4 2 2 48 NORTH AMERICA Canada 1 4 2 3 10 Agentine 1 5 11 3 19 Argentine 1 6 9 2 18 Chile 1 1 4 6 Colombia 1 1 4 6 Colombia 1 1 2 18 Cautor 1 1 4 6 Colombia 1 1 2 1 Buitora 1 1 1 2 Domincan Republic 1 1 1 1 Guatemala 1 1 1 1 1 Honduras 1 1 1 1 1 1 Peru 2 2 1 1 1 2 3 Uruguay 1 1 1		Taiwan		2	20	37	11	2	11	83
NORTH AMERICA Canada 1 4 2 3 10 AMERICA U.S.A. 5 11 3 19 Argentine 1 2 1 4 Bolivia 1 2 1 4 Bolivia 1 6 9 2 18 Chile 1 1 4 6 Colombia 1 1 2 1 Dominican Republic 1 1 2 1 Guatemala 1 1 1 1 1 Honduras 1 1 1 1 1 Mexico 6 1 7 1 1 Mexico 6 1 7 1 1 Peru 2 2 1 1 1 Venezuela 1 1 1 2 3 Belarus 1 1 1 1 2 3		Thailand	7	2	8	36	1	1	5	60
AMERICA U.S.A. 5 11 3 19 Argentine 1 2 1 4 Bolivia 1 2 1 4 Brazil 1 6 9 2 18 Chile 1 1 4 6 Colombia 1 1 1 1 Ecuador 1 1 1 1 Guatemala 1 1 1 1 Honduras 1 1 1 1 Mexico 6 1 7 1 Micaragua 1 1 1 1 Peru 2 2 1 1 Venezuela 1 1 2 3 Belgium 1 1		Viet Nam	2		8	30	4	2		48
Argentine 1 2 1 4 Bolivia 1 1 1 1 1 1 Brazil 1 6 9 2 18 Chile 1 1 4 6 Colombia 1 1 2 18 Dominican Republic 1 1 2 18 Ecuador 1 1 2 1 Guatemala 1 1 11 1 Honduras 1 1 11 1 1 Paraguay 1 1 1 1 1 Paraguay 2 2 1 5 Uruguay 1 1 1 2 3 Belgum 1 1 3 1 1 1 Peru 2 2 3 3 1 1 1 Peru 2 3 3 1 1	NORTH	Canada		1	4	2			3	10
Bolivia 1 1 1 1 Brazil 1 6 9 2 18 Chile 1 1 4 6 Colombia 1 1 22 18 Chile 1 1 2 2 Dominican Republic 1 1 22 2 Dominican Republic 1 1 1 22 Dominican Republic 1 1 1 1 Ecuador 1 1 1 1 1 Guatemala 1 1 1 1 1 Honduras 1 1 7 1 1 1 Peru 2 2 1 1 1 1 1 Peru 2 2 1 5 1 1 1 Venezuela 1 1 3 1 1 2 3 Belgium 1	AMERICA	U.S.A.			5	11			3	19
Bolivia 1 1 1 1 Brazil 1 6 9 2 18 Chile 1 1 4 6 Colombia 1 1 22 18 Chile 1 1 2 2 Dominican Republic 1 1 22 2 Dominican Republic 1 1 1 22 Dominican Republic 1 1 1 1 Ecuador 1 1 1 1 1 Guatemala 1 1 1 1 1 Honduras 1 1 7 1 1 1 Peru 2 2 1 1 1 1 1 Peru 2 2 1 5 1 1 1 Venezuela 1 1 3 1 1 2 3 Belgium 1		Argentine	1			2			1	4
LATIN AMERICA Chile 1 1 1 4 6 Colombia 1 1 1 2 2 Dominican Republic 1 1 1 1 1 Ecuador 1 1 1 1 1 1 Guatemala 1 1 1 1 1 1 Honduras 1 1 1 1 1 1 Mexico 6 1 7 1 1 1 1 Paraguay 1 1 1 1 1 1 1 Peru 2 2 1					1					1
LATIN AMERICA Colombia 1 1 1 2 Dominican Republic 1 1 1 1 1 Guatemala 1 1 1 1 1 Honduras 1 1 1 1 1 Mexico 6 1 7 1 1 1 Paraguay 1 1 1 1 1 1 Peru 2 2 1 1 5 1 1 1 Uruguay 1 1 1 1 2 3 3 Belarus 1 1 3 1 1 7 3 5 Croatia 1 1 3 1 1 7 3 5 Croatia 1 1 3 1 1 2 3 Belgium 1 1 1 1 1 1 2 Croatia<		Brazil	1		6	9			2	18
LATIN AMERICA Dominican Republic 1 1 1 Ecuador 1 1 1 1 Guatemala 1 1 1 1 Honduras 1 1 1 1 Mexico 6 1 7 Nicaragua 1 6 1 7 Nicaraguay 1 1 1 1 Peru 2 2 1 1 Uruguay 1 1 1 2 3 Belarus 1 1 3 1 1 7 Bulgaria 1 1 3 5 3 5 Croatia 1 1 1 2 3 5 Croatia 1 1 1 1 2 1 1 EUROPE France 2 2 8 1 1 1 Georgia 1 1 3 4		Chile			1	1			4	6
LATIN AMERICA Ecuador 1 1 1 AMERICA Guatemala 1 1 1 Honduras 1 6 1 1 Mexico 6 1 7 Nicaragua 1 6 1 1 Paraguay 2 1 1 1 Peru 2 2 1 5 Uruguay 1 1 1 2 Venezuela 1 1 2 3 Belarus 1 1 3 5 Croatia 1 1 2 3 Belgium 1 1 2 3 Belgiana 1 1 1 2 Czech 1 1 1 2 Czech 1 1 1 2 France 2 2 8 1 1 Germany 1 1 3 4 </td <td></td> <td>Colombia</td> <td></td> <td></td> <td>1</td> <td>1</td> <td></td> <td></td> <td></td> <td>2</td>		Colombia			1	1				2
LAIIN AMERICA Guatemala 1 1 1 Honduras 1 6 1 7 Mexico 6 1 7 Nicaragua 1 1 7 Nicaragua 1 1 1 Paraguay 2 2 1 5 Uruguay 1 1 1 2 Venezuela 1 1 2 3 Belarus 1 2 3 Belgium 1 1 3 5 Croatia 1 1 1 2 EUROPE France 2 2 8 1 1 EUROPE Finland 1 1 2 1 1 2 EUROPE France 2 2 8 1 1 2 Georgia 1 1 1 1 1 2 1 Grerece 1 1		Dominican Republic			1					1
AMERICA Guatemala 1 1 1 1 Honduras 1 6 1 7 Mexico 1 6 1 7 Nicaragua 1 6 1 7 Nicaragua 1 6 1 7 Paraguay 2 1 1 1 Peru 2 2 1 5 Uruguay 1 1 1 2 3 Belarus 1 1 1 2 3 Belgium 1 1 3 1 1 7 Bulgaria 1 1 3 5 7 3 5 Croatia 1 1 1 1 2 3 5 Croatia 1 1 1 1 2 1 1 EUROPE Finland 1 1 1 1 2 1 1 2 <td></td> <td>Ecuador</td> <td></td> <td></td> <td>1</td> <td></td> <td></td> <td></td> <td></td> <td>1</td>		Ecuador			1					1
Honduras 1 6 1 7 Mexico 6 1 7 Nicaragua 1 6 1 7 Nicaragua 1 1 1 1 Paraguay 2 2 1 1 2 Uruguay 1 1 1 2 3 1 1 2 Venezuela 1 1 3 1 1 7 1 1 2 3 Belarus 1 1 3 1 1 7 3 5 Croatia 1 1 3 5 1 1 2 Czech 1 1 1 1 2 1 1 2 Finland 1 1 1 1 1 2 1 1 1 1 2 1 1 1 1 1 1 1 1 1 1		Guatemala			1					1
Nicaragua 1 1 1 Paraguay 2 2 1 1 Peru 2 2 1 5 Uruguay 1 1 2 2 1 5 Uruguay 1 1 2 3 1 2 3 Belarus 1 1 3 1 1 7 3 5 Croatia 1 1 3 1 1 7 3 5 Croatia 1 1 1 3 5 <td< td=""><td>AWENICA</td><td>Honduras</td><td></td><td></td><td>1</td><td></td><td></td><td></td><td></td><td>1</td></td<>	AWENICA	Honduras			1					1
Paraguay Image: marked state sta		Mexico				6		1		7
Peru 2 2 1 5 Uruguay 1 1 1 2 3 Venezuela 1 1 2 3 Belarus 1 2 3 Belgium 1 1 2 3 Belgium 1 1 3 1 1 Bulgaria 1 1 3 5 5 Croatia 1 1 1 2 3 EUROPE Finland 1 1 2 3 France 2 2 8 1 1 2 Georgia 1 1 3 4 2 11 Greece 1 1 1 3 4 2 11 Greece 1 1 1 3 4 2 11 Hungary 1 1 2 1 1 6 1 1 1		Nicaragua			1					1
Peru 2 2 1 5 Uruguay 1 1 1 2 1 2 Venezuela 1 1 1 2 3 1									1	1
Venezuela 1 1 1 Azerbaijan 1 2 3 Belarus 1 2 3 Belgium 1 1 3 1 1 Belgium 1 1 3 5 7 Bulgaria 1 1 1 3 5 Croatia 1 1 1 2 3 EUROPE Finland 1 1 2 1 Finland 2 2 8 1 1 2 France 2 2 8 1 1 1 2 Georgia 1 1 3 4 2 11 Greece 1 1 3 4 2 11 Hungary 1 1 2 1 1 6					2	2			1	5
Azerbaijan 1 2 3 Belarus 1 1 2 3 Belgium 1 1 3 1 1 7 Bulgaria 1 1 3 1 1 7 Bulgaria 1 1 1 3 5 Croatia 1 1 1 2 3 EUROPE 5 1 1 1 2 Finland 1 1 1 2 1 France 2 2 8 1 1 1 Georgia 1 1 3 4 2 11 Greece 1 1 1 3 4 2 11 Hungary 1 1 2 1 1 6		Uruguay			1				1	2
Belarus 1 2 3 Belgium 1 1 3 1 1 7 Bulgaria 1 1 3 5 7 7 8 7 7 8 7 7 8 8 7 7 7 8 8 7 7 7 8 7 7 7 8 7 7 7 8 7 7 7 8 7 7 7 7 7 8 7		Venezuela			1					
Belarus 1 2 3 Belgium 1 1 3 1 1 7 Bulgaria 1 1 1 3 5 7 Croatia 1 1 1 1 2 3 Croatia 1 1 1 1 2 7 Croatia 1 1 1 2 7 1 2 Czech 1 1 1 1 2 1 1 1 2 Estonia 1 1 1 1 1 1 2 1					1					
Bulgaria 1 1 3 5 Croatia 1 1 1 2 Czech 1 1 1 2 EUROPE Finland 1 1 1 1 Finland 1 1 1 1 1 1 Georgia 1 1 1 1 1 1 1 Germany 1 1 3 4 2 11 Greece 1 1 1 3 4 2 11 Italy 1 1 2 1 1 6		Belarus	1						2	
Bulgaria 1 1 3 5 Croatia 1 1 1 2 Czech 1 1 1 2 Estonia 1 1 1 1 Finland 1 1 1 1 France 2 2 8 1 1 14 Georgia 1 1 3 4 2 11 Greece 1 1 3 4 2 11 Hungary 1 1 2 1 1 6 Italy 1 1 1 1 1 1				1	1	3		1		
Czech 1 1 1 EUROPE Finland 1 1 1 1 Finland 1 1 1 2 1 1 1 2 France 2 2 8 1 1 14 14 Georgia 1 1 3 4 2 11 Greece 1 1 3 4 2 11 Hungary 1 1 2 1 1 6 Italy 1 1 2 1 1 1 1					1	1			3	5
Estonia 1 1 1 Finland 1 1 2 France 2 2 8 1 1 2 Georgia 1 1 3 4 2 11 Greece 1 1 3 4 2 11 Hungary 1 1 2 1 1 3 Hungary 1 1 2 1 1 6		Croatia							1	
Estonia 1 1 1 Finland 1 1 2 France 2 2 8 1 1 2 Georgia 1 1 3 4 2 11 Greece 1 1 3 4 2 11 Hungary 1 1 2 1 1 3 Hungary 1 1 2 1 1 6		Czech				1				
Finland 1 1 2 France 2 2 8 1 1 14 Georgia 1 1 3 4 2 11 Germany 1 1 3 4 2 11 Greece 1 1 1 3 6 Italy 1 1 2 1 1 6		Estonia				1				1
France 2 2 8 1 1 14 Georgia 1 1 2 Germany 1 1 3 4 2 11 Greece 1 1 1 3 4 2 11 Hungary 1 1 2 1 1 6 1 Italy 1 1 2 1 1 1 1	EUROPE	Finland								
Georgia 1 2 Germany 1 1 3 4 2 11 Greece 1 1 1 3 4 2 11 Hungary 1 1 2 1 1 3 Italy 1 1 2 1 1 6		France		2	2	8		1	1	
Greece 1 1 1 3 Hungary 1 1 2 1 1 6 Italy 1 1 2 1 1 1 1		Georgia	1							
Greece 1 1 1 3 Hungary 1 1 2 1 1 6 Italy 1 1 2 1 1 1 1				1	1	3		4	2	11
Hungary 1 1 2 1 1 6 Italy 1 <td< td=""><td></td><td>Greece</td><td></td><td></td><td>1</td><td></td><td></td><td></td><td>1</td><td>3</td></td<>		Greece			1				1	3
Italy 1 1			1	1	2			1		6
Kazakhstan 1 1		Italy								1
		Kazakhstan				1				1

*Including research fellows

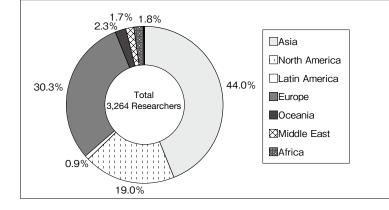


	Classification	Under			Grad	uates		Research	
Country / Re	<u> </u>	gradu- ates	Auditors	Master's Course	Doctoral Course	Professional Course	Auditors	Students etc*	Total
	Latvia				1				1
	Lithuania			1				1	2
	Luxembourg				1				1
	Macedonia				1				1
	Malta			1					1
	Netherlands			1	1		1	2	5
	Norway				1				1
	Poland			1	1				2
	Portugal			•				1	1
	Romania			2					2
	Russia			2	6			3	11
	Serbia			1					1
	Slovakia		1	•	1				2
	Spain		-		3		2		5
	Sweden		4		5		2	1	5
	Swizerland						3	1	5
			1				3		
	Ukraine U.K.		0		3			2	5
	-		3	1				2	10
	Uzbekistan	1	-		1				2
OCEANIA	Australia		2	1	2			4	9
002/	New Zealand		2	3					5
	Afghanistan			1	1				2
	Bahrain				1				1
	Iraq				1				1
	Iran			1	15			1	17
	Israel			1	1			2	4
MIDDLE	Jordan				1				1
EAST	Kuwait				1				1
	Lebanon				1				1
	Oman							2	2
	Syria				2			2	4
	Turkey			1	1			2	4
	Yemen			1	1	1		<u> </u>	3
	Cameroon			1	1	1			1
					3				3
	Congo, D.R. Cote d'Ivoire			1	<u> </u>				<u> </u>
									-
	Egypt			1	11				12
	Ethiopia				4				4
	Ghana				1				1
	Kenya	2		1	3				6
	Libya				1				1
	Madagascar				1				1
	Malawi							1	1
AFRICA	Mali				1				1
	Morocco				1				1
	Mozambique				1				1
	Nigeria			1	1				2
	Senegal		1						1
	South Africa		1		2			1	3
	Sudan				2 2				2
	Swaziland					1			1
	Tanzania			1	1				2
	Tunisia			1	3				3
	Zambia			1	1				2
				1					1
	Zimbabwe	104	40		717	07		010	1,658
	Total	164	40	429	717	67	29	212	1,058



EXCHANGE OF RESEARCHERS AND STUDENTS

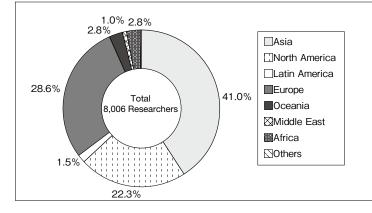
Researchers from Abroad (April 2010-March 2011)



Top 5	countries /	' regions
-------	-------------	-----------

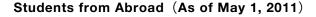
U.S.A.	562
China	502
Korea	297
France	202
Germany	178

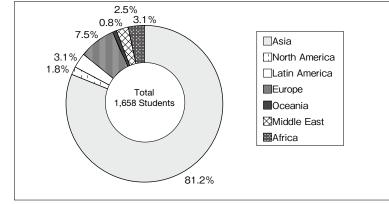
Researchers Going Abroad (April 2010-March 2011)



Top 5 countries / regions

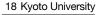
U.S.A.	1,582
China	902
Korea	540
France	407
Germany	367





Top 5 countries / regions

China	699
Korea	253
Taiwan	83
Thailand	60
Indonesia	55



KYOTO UNIVERSITY INTERNATONAL SYMPOSIA

	Date	Place	Title	Remarks
1	Jan 13, 2001	Santa Clara, CA, USA	Network and Media Computing	
2	Nov 28, 2001 Nov 30, 2001	London, Edinburgh, UK	The Changes in the Japanese Economy Facing the New Century	Jointly organized with the University of London and the University of Edinburgh
3	Sept 3-4, 2002	Montreal, CANADA	Post-Petrofuels in the 21st Century-Prospects in the Future of Biomass Energy	
4	Dec 6-7, 2003	Ann Arbor, MI, USA	Self, Cognition, and Emotion	Jointly organized with the University of Michigan
5	Jan 27-29, 2005	SINGAPORE	Regulation of Cell Fate and Cell Function	Jointly organized with the National University of Singapore
6	Oct 8-9, 2005	Beijing, CHINA	Plant Sciences in Japan and China-from Genomics to Breeding	Jointly organized with Chinese Academy of Agricultural Sciences
7	Nov 23-24, 2005	Bangkok, THAILAND	Coexistence with Nature in a'Glocalizing'World-Field Science Perspectives	Jointly organized with Chulalongkorn University, Thammasat University and Kasetsart Unviersity
8	Nov 23-25, 2006	Bangkok, THAILAND	Towards Harmonious Coexistence within Human and Ecological Community on this Planet	
9	June 22-23, 2007	Kyoto, JAPAN	Intergrating Global Environmental Studies towards Human Security	
10	July 26-28, 2007	Bandung, INDONÈSIA	Active Geosphere Science	Jointly organized with Bandung Institute of Technology
11	Oct 9-11, 2008	Shanghai, CHINA	Frontier Bioscience in Modern Medicine	Special support from Fudan University
12	Dec 5-6, 2008	Kyoto, JAPAN	Transforming Racial Images: Analyses of Representations	
13	Dec 11-13, 2009	Kyoto, JAPAN	New Horizons of Academic Visual-Media Practices	
14	June 24, 2007	Xi'an, CHINA	High Resolution Digitization of Asian World Heritage	Special support from Xi'an Jiaotong University
15	Sept 19-20, 2010	Nagoya, JAPAN	Biodiversity, Zoos and Aquariums"The Message from Animals"	Jointly organized with Port of Nagoya Public Aquarium and Nagoya Higashiyama Zoo
16	Sept 7-9, 2011	lstanbul, TURKEY	Innovative and Sustainable Development	Jointly organized with the Koç University
17	Dec 15-16, 2011	Kyoto, JAPAN	1st AEARU Symposium on the Culture of Chinese Characters	Jointly organized with the AEARU (The Association of East Asian Research Universities)



LIST OF OVERSEAS OFFICES AND FACILITIES

(As of October 1, 2011)

	Affiliation	Name	Location	Year Established
1	Graduate School of Economics	Kyoto University - Renmin University joint Research Center	Beijing, China	2008
2	Graduate School of Engineering	Cooperative Research and Education Center for Environmental Technology at Tsinghua University	Shenzhen, China	2005
3	Graduate School of Engineering	Global Center of Excellence Kyoto University-Institut Teknologi Bandung for GCOE Joint Research and Education Center	Bandung, Indonesia	2008
4	Graduate School of Engineering	Joint Education and Research Centre on AIT Campus under the Global Centre of Excellence, Kyoto University	Pathumthani, Thailand	2008
5	Graduate School of Engineering	Global Center of Excellence Kyoto University-the Municipal Corporarion of Greater Mumbai (MCGM) for GCOE Joint Research and Education Center	Mumbai, India	2009
6	Graduate School of Engineering	Global Centre of Excellence Kyoto University-Centre for Maritime Studies National University of Singapore Transport Logistics Joint Research Centre	Singapore, Singapore	2008
7	Graduate School of Engineering	Kyoto University-University of Malaya Overseas Base in Malaysia for Education and Research	Kuala Lumpur, Malaysia	2010
8	Graduate School of Science	Satellite Office at Chulalongkorn University	Bangkok, Thailand	2003
9	Graduate School of Science	Research Base for biodiversity of African Tropical Forest	Libreville, Gabon	2009
10	Graduate School of Science/ Research Institute for Sustainable Humanosphere	Satellite Office at Institut Teknologi Bandung	Bandung, Indonesia	2003
11	Graduate School of Science, Observatories	CHAIN Peru Station	Ica, Lima, Peru	2010
12	Graduate School of Agriculture	Khon Kean Research Office of the Graduate School of Agriculture, Kyoto University	Khon Kean, Thailand	1996
13	Graduate School of Agriculture	Japanese Research-Team Laboratory, Kinabalu Park Headquarters	Kota Kinabalu, Malaysia	1995
14	Graduate School of Agriculture	Japanese Research-Team Laboratory, Deramakot Forest Reserve	Sandakan, Malaysia	2003
15	Graduate School of Asian and African Area Studies	Ethiopia Field Station	Addis Ababa, Ethiopia	2003
16	Graduate School of Asian and African Area Studies	Cameroon Field Station	Ndongo Village, Cameroon	2003
17	Graduate School of Asian and African Area Studies	Nairobi Field Station	Nairobi, Kenya	2003
18	Graduate School of Asian and African Area Studies	Zambia Field Station	Lusaka, Zambia	2003
19	Graduate School of Asian and African Area Studies	Tanzania Field Station	Dar es Salaam, Tanzania	2003
20	Graduate School of Asian and African Area Studies	Namibia Field Station	Windhoek, Namibia	2008



	Affiliation	Name	Location	Year Established
21	Graduate School of Asian and African Area Studies/Center for Southeast Asian Stusies	Laos Field Station	Vientiane, Laos	2002
22	Graduate School of Asian and African Area Studies/Center for Southeast Asian Stusies	Makassar Field Station	Makassar, Indonesia	2003
23	Graduate School of Asian and African Area Studies/Center for Southeast Asian Stusies	Cambodia Field Station	Phnom Penh, Cambodia	2010
24	Graduate School of Asian and African Area Studies/Center for Southeast Asian Stusies	Indonesia Pekanbaru Field Station	Pekanbaru, Indonesia	2010
25	Graduate School of Asian and African Area Studies/Center for Southeast Asian Stusies	Myanmar Field Station	Yangon, Myanmar	2003
26	Graduate School of Global Environmental Studies	Contact Office of Research and Education of Graduate School of Global Environmental Studies	Hue, Vietnam	2006
27	Graduate School of Global Environmental Studies/Graduate School of Engineering	Hanoi Ofiice	Hanoi, Vietnam	2008
28	Graduate School of Global Environmental Studies	Hue Office	Hue, Vietnam	2008
29	Graduate School of Global Environmental Studies	Shenzhen Office	Shenzhen, China	2008
30	Institute of Advanced Energy	Thai Research Station Collaborative Research Laboratory	Pathumthani, Thailand	2003
31	Research Institute for Sustainable Humanosphere	Equatorial Atmosphere Radar	Bukittinggi, Indonesia	2001
32	Research Institute for Sustainable Humanosphere	RISH-RDUB Satellite Office	Bogor, Indonesia	2004
33	Research Institute for Sustainable Humanosphere	MHP Acacia Research Office	Muaraenim, Indonesia	2005
34	Disaster Prevention Research	Seattle Satellite Office	Seattle, USA	1996
35	Primate Research Institute	Research Project on bonobos in the Luo Reserve	Djolu, Congo	1973
36	Primate Research Institute	Bossou-Nimba Research Station	Bossou, Guinea	1976
37	Primate Research Institute	Kalinzu Forest Research Project by the Primate Research Institute	Bushenyi, Uganda	1997
38	Center for Southeast Asian Stusies	Bangkok Liaison Office	Bangkok, Thailand	1963
39	Center for Southeast Asian Stusies	Jakarta Liaison Office	Jakarta, Indonesia	1970
40	Office of Society-Academia Collaboration for Innovation	Kyoto University Liaison Office at Tsinghua University	Beijing, China	2006
41	Office of Society-Academia Collaboration for Innovation	Euro Representative of Kyoto University SACI	London, U.K.	2009
42	Center for Ecological Research	Field Station for Tropical Forest and Biodiversity Studies	Miri, Malaysia	1991
43	Center for Integrated Area Studies	CIAS Lima Office	Lima, Peru	2006
44	Wildlife Research Center	Kyoto University African Ape Expedition	Kigoma, Tanzania	1965
45	Wildlife Research Center	African Anthropological and Biological Field Research Center	Arusha, Tanzania	2006
46	Wildlife Research Center	Kuala Sungai Danum Research Station	Danum Valley, Malaysia	2009
47	Institute for Integrated Cell- Material Sciences	iCeMS Satellite at NCBS- inStem	Bangalore, India	2011
48	Organization for the Promotion of International Relations(OPIR)	Vietnam National University, Hanoi – Kyoto University Collaboration Office	Hanoi, Vietnam	2010



KYOTO UNIVERSITY

CONTACT For Researchers International Affairs Division

Yoshida-Honmachi, Sakyo-ku, Kyoto 606-8501 Tel: +81-75-753-2047 Fax: +81-75-753-2042 E-mail: koryu52@mail.adm.kyoto-u.ac.jp URL: http://www.kyoto-u.ac.jp

For Students Foreign Student Division

Yoshida-Honmachi, Sakyo-ku, Kyoto 606-8501 Tel: +81-75-753-2543 Fax: +81-75-753-2562 E-mail: ryugak78@mail.adm.kyoto-u.ac.jp URL: http://www.kyoto-u.ac.jp

KYOTO UNIVERSITY FACTS AND FIGURES

2012



 CONTENTS

 Chronological Table
 1

 Organization Chart
 4

 Staff and Students
 5

 Finance
 6

 University Facilities
 9

 Industry-Academia Collaboration
 10

 Academic Exchange Memoranda
 11

 Researchers from Abroad
 14

 Researchers going Abroad
 15

 Students from Abroad
 16

 Exchange of Researchers and Students
 18

 Kyoto University International Symposia
 19

 List of Overseas Offices and Facilities
 20